

BOARD OF COMMISSIONERS

January 6, 2014

6:00PM- Closed Session 7:00 PM - Regular Meeting

> Historic Courtroom Courthouse Complex

IF YOU HAVE ANYTHING TO ADD/DELETE TO THE CLOSED SESSION AGENDA, PLEASE AMEND THE AGENDA BEFORE ENTERING CLOSED SESSION. THANK YOU.

Closed Session – January 6, 2014

1. Pursuant to G.S. 143-318.11(a)(3) – Consultation With Attorney for potential litigation

This agenda is only a tentative schedule of matters the Commissioners may address at their meeting and all items found on it may be deleted, amended or deferred. The Commissioners may also, in their absolute discretion, consider matters not shown on this agenda.

Please turn Cell Phone ringers off during the meeting.

Agenda

Camden County Board of Commissioners Regular Meeting January 6, 2014 6:00 P.M. - Closed Session 7:00 P.M. - Regular Meeting Historic Courtroom, Courthouse Complex Camden, North Carolina

<u>6:00 P.M.</u> Call to Order - Chairman Garry Meiggs

<u>Closed Session</u> <u>Pursuant to G.S. 143-318.11(a)(3) - Consultation with Attorney for Potential</u> <u>Litigation</u>

7:00 P.M. Welcome

Invocation & Pledge of Allegiance - Garry Meiggs

ITEM 1. <u>Public Comments</u>

It is requested that comments be limited to (2-3) minutes. The length and number of comments may be limited upon the Chairman's discretion due to scheduling and other issues.

- ITEM 2. <u>Consideration of Agenda</u> (For discussion and possible action)
- ITEM 3. <u>Old Business</u> (For discussion and possible action)
 - A. Proposal for General Lobbyist Services (Pg 1-24)

ITEM 4. <u>New Business</u> (For discussion and possible action)

- A. Annual Audit Presentation (Pg 25-137)
- B. Camden County Schools Capital Funding Request (Pg 138-139)
- C. Department of the Army License for the Operation/Maintenance of Interpretive Sign Along the Atlantic Intracoastal Waterway (Dismal Swamp Canal, South Mills) (Pg 140-149)
- D. Land Gift to County, PIN 01.7998.00.53.5114.0000 (Pg 150-153)
- E. Monthly Tax Report (Pg 154-164)

ITEM 5. <u>Board Appointments</u> (For discussion and possible action)

- A. North River Watershed Advisory Committee (Pg 165-167)
- B. Albemarle Commission Reappointment (Pg 168-169)

ITEM 6. <u>Consent Agenda</u> (All items listed below are routine and will be approved by one motion. Separate discussion of an item(s) will be held by request of a member of the Board.)

- A. Budget Amendments BA017 (Pg 170-171)
- B. Tax Collection Report (Pg 172-173)
- C. Tax Refunds, Pickups, & Releases (Pg 174-175)
- D. Tax Authorization to Collect (September 2013 & February Renewals)(Pg 176-178)
- E. Declaration of Surplus (Pg 179-180)
- F. Set Public Hearing- Ordinance No. 2013-12-01 Rezoning Application (UDO 2013-11-26) for Rodney M. Needham (Pg 181-196)
- G. Purple Heart Proclamation (Pg 197-198)

ITEM 7. <u>Commissioner's Report</u> (For discussion and possible action)

- ITEM 8. <u>County Manager's Report</u> (For discussion and possible action)
- ITEM 9. Information, Reports & Minutes From Other Agencies (Pg 199-219)
 - A. ECBH November 2013 Financial Report
 - B. Sales Collection Report
 - C. Land Transfer Tax Report
 - D. Register of Deeds Account Balance Report
 - E. Central Depository Fund
 - F. Albemarle Commission Board Packet
 - G. Six month Library Report
- ITEM 10. <u>Other Matters</u> (For discussion and possible action)
- ITEM 11. Adjourn

Camden County Board of Commissioners AGENDA ITEM SUMMARY SHEET

Item Number:

Old Business

Meeting Date: Attachments: Submitted By: **3.**A

January 6, 2014 2 (22 Pages) Michael Renshaw, County Manager

ITEM TITLE:

Proposal for General Lobbyist Services **MOTION MADE** BY: S. Duckwall G. Meiggs M. McLain **R. Krainiak** C. Riggs **NO MOTION** VOTE: S. Duckwall G. Meiggs M. McLain R. Krainiak C. Riggs ABSENT RECUSED

SUMMARY:

The County Manager met with the principals of McClees Consulting, Inc. on September 25th for the purpose of hearing a presentation on the State legislative lobbying services which the firm provides. McClees Consulting proposes to track and monitor all State bills that are introduced, the budget process, and any other legislative issues that would have a direct or indirect impact upon Camden County.

As a general lobbyist, McClees Consulting, Inc. would meet regularly with the County to learn of the county's key concerns and legislative issues and would lobby State legislators to ensure that proposed State legislation met the needs and best interests of the County.

McClees maintains a presence in Raleigh when the General Assembly is in session. McClees communicates with its clients via telephone and email while the General Assembly is in session, and includes weekly reports and more frequent communication whenever necessary.

McClees stated that during the recent 2013 session, the firm saved Camden County approximately \$4,800 by its success in revising a court bill to protect local child support enforcement offices from bearing additional mandated costs (HB 343, Courts/Procedure & Fee Amendments). The firm also represented Beaufort, Hyde, and Pamlico County's in successfully blocking tolls on ferry operations. A list of additional legislative accomplishments is included in this packet for review and consideration. 2

During its October 7, 2013 regular meeting, the Camden Board of Commissioners heard a presentation of the general lobbyist services which McClees Consulting, Inc. provides and directed the County Manager to conduct additional research and to obtain a contract agreement from McClees Consulting, Inc. for review by the County Attorney and further consideration by the Board. McClees Consulting, Inc. has since provided the attached contact agreement, which has been reviewed by the County Attorney.

The County Manager has also contacted the Beaufort County Manager and the Vice Chairman of the Pamlico County Board of Commissioners to inquire as to the effectiveness of McClees Consulting, Inc. and their general impression as to the quality of lobbyist services which they have been provided. Both organizations reported that they have been extremely pleased with the both the thoroughness and professionalism of McClees Consulting, Inc. and highly recommended their services.

McClees Consulting, Inc. provides these general lobbying services for an annual contract price. McClees proposes to offer these services to Camden County for the annual cost of \$15,000 in accordance with the attached contractual agreement. This fee includes in-state expenses, however all out-of-state expenses incurred at the direction of the Board of Commissioners would require additional compensation by the County.

RECOMMENDATION:

The County Manager recommends approval of the attached Contract and Agreement for Services by McClees Consulting, Inc. for the provision of general lobbyist services. The County Manager believes that such services, in conjunction with the legislative representation provided through its membership and association with the North Carolina Association of County Commissioners (NCACC), will be in the long term best interest of the citizens of Camden County.

McClees Consulting offers lobbying services to supplement your personal efforts to keep up with current legislative issues on behalf of Camden County. We monitor all bills filed, the budget process, and issues impacting coastal and rural counties. We are interested in being your eyes and ears in Raleigh at the NC General Assembly.

We communicate by telephone and email during the legislative session, with weekly reports and more frequent communications as necessary. During the session, we live in Raleigh. During the interim, we live in Oriental, and can attend any meetings in Camden County at your convenience.

Based on the legislative issues in 2013, we saved Camden County several thousand dollars by revising a court cost bill to protect local child support enforcement offices². We believe we can continue to save Camden County money in future legislative sessions. We do this by being present in the NC General Assembly and closely monitoring all relevant legislative actions.

McClees Consulting provides these general lobbying services for a contract price per year. We do not bill by the hour. We are offering to provide these services to Camden County for the contract price of Thirty Thousand Dollars (\$30,000:00) per year. \$ 15,000 MK

With respect to expenses, we do not bill for in state expenses, but would expect reimbursement of any out of state travel expenses incurred at the specific direction of the Board.

For your information, attached are resumes for Joe McClees and Henri McClees, together with a list of legislative accomplishments.

We look forward to discussing this matter in more detail at your convenience.

Best personal regards.

ery sincerely yours,

Joseph D. McClees

Enclosures

² House Bill #343, Session Law 2013-225 Courts/Procedure & Fee Amendments; http://www.ncleg.net/Sessions/2013/Bills/House/PDF/H343v6.pdf

MCCLEES CONSULTING, INC. Joseph Dsniels McClees S. Henri McClees POST OFFICE BOX 430 ORIENTAL, NORTH CAROLINA 28571-0430

TELEPHONE (252) 249-1097 TELECOPIER (252) 249-3275 www.mccleesconsulting.com

SELECTED LEGISLATIVE & BUSINESS DEVELOPMENT ACCOMPLISHMENTS Joseph D. McClees 1990 - 2013

SUMMARY OF ACTIVITIES

McClees Consulting, Inc. (hereinafter McClees) represents business interests, trade associations, selected NC counties, and coalitions of citizens.

Because of the predominant power of the legislature over other branches of government in NC, every important issue in North Carolina passes through the legislative buildings. Public policy is rarely implemented without legislative action.

BEAUFORT, HYDE & PAMLICO COUNTIES: TRANSPORTATION ISSUE

In 2013, McClees represented three coastal counties in a budget fight regarding transportation funding, specifically the proposal to impose tolls on commuter ferries in coastal NC. In the final budget, no new tolls were imposed on the commuter ferries to Ocracoke Island, Knotts Island, and on the Pamlico and Neuse Rivers.

NC LOGGERS

In 2013, McClees represented an individual logger and officer of a statewide professional logger organization to preserve a sales tax exemption on heavy equipment. As part of NC's agriculture industry, loggers should be entitled to the same sales tax exemption granted to farmers for agriculture equipment. This exemption was preserved for loggers in the final budget.

BRAUFORT, HYDE & PAMLICO COUNTIES: COURT COST ISSUE

In 2013, McClees worked to relieve child support enforcement offices from the burden of massive increases in filing fees,

Attachment A: page 1

which would have been paid by counties. Representing Beaufort, Hyde, and Pamlico Counties, McClees succeeded in saving NC child support offices and counties thousands of dollars in additional filing fees which would have been billed to the counties.

CGI

From 2007 to present, McClees has supported CGI's significant project to upgrade the NC Dept. of Revenue collections software, with McClees providing facilitation with NC General Assembly for funding. This multi-year project has enabled the NC Dept. of Revenue to collect more than One Hundred Million Dollars (\$100,000,000) previously uncollected revenues.

In 2004, McClees was retained by the client as a consultant and lobbyist. McClees helped to procure a \$9.5 million contract for the client in NC. Since 2004, McClees has worked continuously with CGI in ongoing projects in NC.

OVERRIDING THE GOVERNOR'S VETO

In the summer of 2008, McClees made history in North Carolina by attaining the first legislative override of a governor's veto. McClees represented an alliance of boating interests fighting to protect fishing, boating, and tourism interests. Governor Easley vetoed HB#2167, a bill allowing boat trailers of standard sizes to operate on North Carolina's highways. The House overrode the veto 92-7 and the Senate overrode the veto 39-0.

In 2009, Boating Alliance work continued as McClees worked with Lake Gaston Association, American Watercraft Association, and others to require safety courses for young boaters. Senate Bill #43 requiring boating safety courses was passed in 2009.

AFFILIATED COMPUTER SERVICES (ACS)

In 2001, McClees was retained by ACS State & Local Solutions, Inc. to help them establish a presence in Raleigh, NC. McClees worked with ACS as a consultant and lobbyist 2001 through 2004. McClees aided ACS in increasing its presence in state politics.

The client successfully secured a contract with the City of Raleigh to provide red light camera equipment and services. McClees assisted the client in making political decisions regarding red light cameras in South Carolina and Georgia.

AMERICAN SOCIETY OF SAFETY ENGINEERS (A.S.S.E.) THE NORTH CAROLINA CHAPTERS

In 1999-2000, McClees secured passage of Senate Bill #897. This legislation set up registration and title protection for safety professionals in NC. Title protection gives the Safety Professionals protection from those who might misrepresent themselves to be Safety Professionals, but lack the training required. The title "Safety Professional" may be used now only by those persons who are qualified and certified by the American Society of Safety Engineers. This protection is found in N.C.G.S. §90-671 st seq., passed in 2000.

BEAUFORT COUNTY, NC and 11 other NC Coastal Counties

Since 2008, McClees has represented Beaufort County, NC. When the NC Environmental Management Commission published unworkable storm water rules in 2008, McClees helped to form a coalition of twelve (12) coastal counties, including Beaufort. The coalition worked with other interested parties to formulate a compromise with state government. The result was reasonable storm water rules that can be understood and enforced.

CONWOOD COMPANY, LLC; SWISHER INTERNATIONAL, INC.; SWEDISH MATCH NORTH AMERICA, INC.*

McClees represented Swedish Match & Conwood, smokeless tobacco and cigar manufacturers, to perform various lobbying and consulting functions in NC, SC, and TN. McClees successfully blocked taxation aimed at smokeless tobacco in NC in each of the past several legislative sessions. McClees stopped legislation aimed at modifying the taxation structure on smokeless tobacco. As requested, McClees chose and managed other lobbyists and local legal counsel for these clients. McClees assisted in federal lobbying for certain issuss, spscifically including ths defeat of legislation aimed at changes rules and regulations on the smokeless tobacco industry.

From 1997 to 2003, McClees represented these companies through the Smokeless Tobacco Council, Inc. The Council disbanded, and McClees was retained by these primary members to represent them in similar capacities to my work for the Council.

*Conwood, Swedish Match North America, and Swisher International were supporting msmbsrs of the Smokeless Tobacco Council, Inc. until the Council ceased operations in December 2003.

GOOD NEIGHBORS ASSOCIATION OF NC, INC.

McClees secured passage of legislation modifying annexation laws. Good Neighbors was a citizen group opposed to involuntary annexation into municipalities. The client considered annexation to be bad public policy and bad for their property rights. McClees changed existing annexation statutes to give a more favorable position to citizens in out-lying communities. Typical problems for citizens included inadequate services such as water, sewer, garbage pickup, etc. In 1998, McClees was successful in amending N.C.G.S. §160A-31 et seq.

INDUSTRIAL HYGIENE COUNCIL OF NC

In 1997, McClees developed and lobbied to passage a new type of legislation never before passed in NC. The concept of "Title Protection" is useful for a group of workers who have a distinctive job description that does not rise to the level of requiring a license for the practice of the described job or profession. Title protection gave Industrial Hygienists in NC protection from those persons falsely claiming to be Industrial Hygienists. The title "Industrial Hygienist" may be used now only by those persons who are qualified and certified by the International Hygiene Council. This title protection statute for Industrial Hygienists, N.C.G.S. §90-515 <u>et seq</u>., passed in 1997, was the first title protection passed in NC for any group.

INFILTRATOR SYSTEMS, INC.

From 1992 to 2005, McClees worked for Infiltrator Systems, Inc. as a business consultant and lobbyist in NC, South Carolina, Virginia, and Tennessee. McClees worked as a business consultant in the Pacific Rim and Kansas. McClees worked to pass helpful legislation and defensively to prevent legislation harmful to the client. McClees obtained modification of rules and regulations that would otherwise restrict or prevent the use of the client's wastewater treatments systems and components thereof.

McClees succeeded in broadening the acceptance and use of Infiltrator products in NC and other states. Further, McClees handled disputes in politically sensitive situations in state and local governments in NC and other states on request. McClees assisted the President/Chairman of the Board in planning strategies for the introduction of new products, sales, distribution, and marketing.

NATIONAL RIFLE ASSOCIATION (NRA-ILA)

From 1993 to 2005, McClees represented the National Rifle Association of America-Institute for Legislative Action (NRA-ILA) in the NC General Assembly. McClees also monitored legislation in South Carolina. Several years were particularly active. McClees introduced pro-Second Amendment legislation and defended against numerous pieces of unwanted legislation designed to limit our right to bear arms in NC. McClees assisted House and Senate members draft several significant pieces of legislation regarding firearms in NC. From 1993 to 2005, McClees passed seven (7) substantial bills positively affecting gun owners in NC. These include the following: a. "Permit to Carry Concealed Handgun", N.C.G.S. §14-415.11 et seq. passed 1995, amended 1997, amended 2000. Also passed in 1995 was "Statewide uniformity" re concealed carry regulations, N.C.G.S. §14-415.23. b. "Statewide Uniformity of Local Regulation" (preemption issue), N.C.G.S. §14-409.40, passed 1995.

c. A NC statute designed after the "Eddie Eagle Program for Public Schools" designed by the NRA for safety education and instruction in weapons safety, passed in 1995.

d. "Shooting Range Protection Act of 1997", House Bill 1012, N.C.G.S. §14-409.45 et seq., passed in 1997.

e. "Firearm Regulation Amendments," House Bill 622, N.C.G.S. \$14-409.40 <u>et seq</u>., passed in 2002. This major law guards gun manufacturers, dealers, and related NC businesses and protects them from the threat from frivolous or duplicative lawsuits. f. "Concealed Handgun Reciprocity," Senate Bill 33, S.L.2003-199, passed in 2003.

g. "Gun Sale Legal with Concealed Handgun Permit," House Bill 817/S.L.2004-183, passed in 2004.

McClees wrote the language for these gun bills, presented the bills at the committee level, and garnered support at the committee level in both House and Senate. McClees secured and distributed educational materials to all members of the House and Senate to explain the purposes and importance of each of the gun bills. McClees successfully garnered support for passage of all these bills.

NC PORTABLE TOILET GROUP www.ncportabletoiletgroup.org

Since 1993, McClees has represented the NC portable sanitation industry. McClees created the NC Portable Toilet Group at the

request of the industry in 1993. Members own seventy percent of all rental portable toilet units in NC.

In 1993, McClees secured the passage of legislation mandating the use of at least one portable toilet at every new home construction site, or two contiguous sites. This modification increased sanitation and health standards for the construction industry in NC as well as aiding the portable toilet industry. The modified statute is contained in N.C.G.S. §143-143.3.

In 2005, McClees secured the passage of Senate Bill #356/S.L.2005-377, which granted a fuel tax rebate to pumper trucks used by portable toilet businesses.

NC PUBLIC SCHOOL BUS DRIVERS ASSOCIATION, INC.

From 1993 to 1996, McClees secured pay raises for public school bus drivers in NC. McClees secured passage of pay raises in each of the sessions of 1993-1994 and 1995-1995. During representation of the client, McClees obtained a total of Three Million Five Hundred Thousand Dollars (\$3,500,000.00) in salary increases for the bus drivers. McClees successfully lobbied for the passage of legislation increasing the protection given to public school bus drivers against lawsuits arising from accidents occurring while in the course of employment.

NC PUMPER GROUP www.ncpumpergroup.org

In 2001, McClees organized the NC Pumper Group at the request of industry leaders in NC. This trade group specializes in issues arising from the pumping, transportation, and disposal of septic tank waste, grease, and related waste products.

In 2001, McClees secured passage of a groundbreaking piece of legislation. House Bill #1019 revised the Septage Management law in NC. These revisions have already and will continue to positively affect the pumping industry. For example, the 2001 law requires mandatory continuing education to all pumpers licensed in NC. These requirements improve services provided by the pumping industry and give waste haulers more professional strength and credibility.

The legislation will improve professional excellence in the industry by eliminating incompetent pumpers and unpermitted "fly

by night" operators. This is adding to the profitability of the legitimate businesses.

The NC Pumper Group conducts educational seminars in cooperation with the NC Portable Toilet Group. The two Groups work together to provide certification requirements to the NC Division of Waste Management. McClees Consulting, Inc. manages the NC Pumper Group and the NC Portable Toilet Group membership and annual seminars.

In 2005, McClees secured passage of Senate Bill #356/S.L.2005-377, which granted a fuel tax rebate to pump trucks used by septage management firms.

NC RIFLE & PISTOL ASSOCIATION, INC.

In 2005, McClees was retained by the client to protect Second Amendment rights in North Carolina. This Association is the only official affiliate in North Carolina of the National Rifle Association, Inc.

NC SEPTIC TANK ASSOCIATION, INC.

From 1993 to 2000, McClees drafted and shepherded through the legislative process several pieces of legislation benefiting this septic tank industry and this client. The legislation positively affected all sectors, including manufacture, installation, and pumping of septic tanks in NC.

McClees prevented a proposed \$50.00/tank surcharge against manufacturers; modified standards for septic tanks; and, changed other rules and regulations to aid manufacturers and installers of tanks. McClees modified regulations to aid pumpers and to protect the public. This legislation aided the industry and improved health, sanitation, and water quality standards for citizens of NC.

NC FEDERATION OF DOG CLUBS, INC. www.ncdogclubs.org Since 2010, McClees has been retained to represent the interests of North Carolina dog breeders through the NC Federation of Dog Clubs, a coalition of kennel clubs affiliated with the American Kennel Club (AKC).

NC SPORTING DOG ASSOCIATION, INC. www.ncsportingdog.org

In 2004, McClees was retained to stop the implementation of a dog food tax in North Carolina. McClees succeeded in defeating the proposed bill. In the process of defeating unnscessary and expensive legislation, McClees recognized the need for a statewide organization to represent hunters who hunt with dogs in North Carolina and those who breed hunting dogs. McClees helped to form the NC Sporting Dog Association, Inc. In 2005, McClees helped to sscure passage of a state wide prohibition against the removal of electronic tracking collars on dogs in House Bill #862/S.L.2005-94.

In 2006 through 2010, McClees helped stop all attempts by animal rights radicals to impose unreasonable regulations on dog breeders, including dog hunters who keep packs of dogs. McClees continues to fight animal rights activists who oppose hunting and the ownership of dogs.

PERSONAL WATERCRAFT ASSOCIATION INTERNATIONAL (PWAI)

In 2005, McClees secured the passage of House Bill #702/S.L.2005-161. This safety bill increased the minimum age at which a person may operate a personal watercraft in North Carolina.

PREMIER TECH ENVIRONMENTAL, INC.

McClees assisted this international company in gaining approval in NC for one of its key wastewater treatment products. McClees assisted the client in propelling its product approval request through the regulatory system of review in the NC Dept. of Environment and Natural Resources. Prior to said representation, they had not been able to obtain a useful approval.

McClees assisted the client in preparation for committee hsarings and have drafted proposed rule changes. In this case, McClees worked to implement changes by regulation rather than statute. The goal was to modify NC's existing regulatory scheme to give the client, a French Canadian company, a fair and equal opportunity to sell its products in NC. McClees also worked to accomplish similar goals in South Carolina, George, Tennessee, Virginia, and Pennsylvania. McClees chose and managed lobbyists in those respective states, together with local legal counsel

and other professionals necessary to accomplish our goals in each state.

SELF-STORAGE ASSOCIATION

McClees defeated legislation that would have imposed certain restrictive burdens upon owners of self-storage facilities in NC. The proposed legislation would have disrupted the industry, and would have caused severe economic problems for self-storage building owners in NC.

STORMTECH, LLC

McClees was retained by this business partnership of Infiltrator Systems, Inc. and Advanced Drainage Systems (ADS). McClees worked with management and local contacts regarding product approvals, sales distribution, and marketing in the Pacific Rim.

The product comprises innovative storm water storage and management products offering great possibilities in Hawaii, Guam, Tinian, and other Pacific Islands.

TECHNOLOGICAL DEVELOPMENT AUTHORITY, INC.

From 1992 to 2001, McClees represented the Technological Development Authority, Inc. (TDA), a non-profit corporation that operated business incubators, made rural loans, and took equity positions with seed stage capital in emerging companies. For more than eight years, Joe McClees served as a business consultant to the corporation as well as lobbyist in the NC General Assembly. From 1992 to 2001, McClees secured legislation granting Nineteen Million Dollars (\$19,000,000.00) to TDA.

TDA leveraged these funds into more than Four Hundred Thirty Million Dollars (\$430,000,000.00) of business ventures and loans. These monies aided citizens in NC in starting businesses. These businesses were started in TDA's business incubators and by entrepreneurs in need of early seed stage development capital. With these funds, TDA created over seven thousand (7,000) jobs. TDA grew from receiving no funds from the NC General Assembly to receiving Three Million Five Hundred Thousand Dollars (\$3,500,000.00) in 2000.

The challenge of this task was persuading the Chairmen of the Appropriations Committees of both House and Senate. McClees demonstrated this nonprofit corporation was uniquely different from other nonprofits seeking funds from the legislature. It is rare in NC for nonprofits to receive legislative appropriations. McClees had substantial success, and convinced legislators TDA served a vital function in grass roots economic development by increasing jobs and strengthening emerging businesses in NC.

Further, McClees secured \$2,500,000 in federal funds in four years. McClees assisted the Chairman of the Board in selection of emerging businesses to receive funding from various funds within TDA.

WACKENHUT CORRECTIONS CORPORATION

In 1994, McClees assisted in the drafting of legislation to allow private pay prisons to operate in NC for the first time, as this was a new idea for NC. The legislation is contained in N.C.G.S. §148-37. McClees helped the client in the bid process to select the initial two (2) sites at which private pay prisons were first built in North Carolina.

FISHERIES DEVELOPMENT FOUNDATION OF NC, INC.

Joseph D. McClees is the founder and developer of the Fisheries Development Foundation of North Carolina, Inc. (hereinafter FDF). This is a North Carolina not-for-profit corporation incorporated in 1989. S. Henri McClees obtained a permanent Recognition of Tax Exempt Status for the organization in 1994.

FDF has trained unemployed and underemployed fishermen in mariculture techniques. Many fishing families have learned skills to continue in their traditional coastal lifestyles through the work and training offered through FDF.

For example, fishermen have learned to "plant" oysters and clams on leased bottom land and cultivate these shellfish as crops. The training allows them to transition from "hunter/gatherers" to "farmers of the sea".

Joe McClees and Henri McClees donate their time and resources to FDF.

FOR MORE INFORMATION:

an *

For a list of clients for which Joseph D. McClees and S. Henri McClees are or have been registered as lobbyists in the NC General Assembly, visit the NC Department of the Secretary of State at the following website: http://www.secretary.state.nc.us/lobbyists/LSearch.aspx.

For more information, please visit the website of McClees Consulting, Inc. at www.mccleesconsulting.com.

McClees Consulting, Inc. PO Box 430 Oriental, NC 28571 Office (252) 249-1097 Fax (252) 249-3275 Joe McClees mobile (252) 671-1585 Henri McClees mobile (252) 671-1559

MCCLEES CONSULTING, INC. Joseph Daniels McClees POST OFFICE BOX 430

ORIENTAL, NORTH CAROLINA 28571-0430

TELEPHONE (252) 249-1097 TELECOPIER (252) 249-3275 jdm@mccleesconsulting.com www.mccleesconsulting.com

Joseph Daniels McClees

Professional

1987 to present:

President & CEO of McClees Consulting, Inc., providing business consulting, economic development, and lobbying services to clients in North Carolina, South Carolina, Tennessee, Virginia, other states, and Washington, D.C.;

McClees Consulting, Inc. offers state & federal lobbying services; creates trade groups to enhance legislative & business agendas of specific business interests; provides lobbying & political consulting for municipal & county issues.

For list of clients, see www.mccleesconsulting.com.

Member of the NC Professional Lobbyists Association, Inc.

7/1/1998: S. Henri McClees, Attorney at Law, joined the lobbying and consulting firm.

1986 - 1987 Executive Director of the NC Fisheries Association, Inc., a commercial fishing and seafood dealer trade association in North Carolina. This position included lobbying, fund raising, and management of the Association.

1976 - 1986 Employed by State of NC in various positions, including Coastal Ambassador; Special Assistant to the Secretary of Natural Resources & Community Development; and Economic

Natural Resources & Community Development; and Economic Development Officer for the NC Division of Marine Fisheries. The positions of Coastal Ambassador and Special Assistant to the Secretary included the handling of politically sensitive projects for the Secretary.

As Economic Development Officer in the NC Division of Marine Fisheries, undertook & completed the first economic survey of

1

the commercial fishing industry in NC; created economic development shop with the Division to promote the NC commercial seafood industry; promoted & facilitated construction & development of 34 seafood processing operations in coastal NC employing hundreds of local citizens; and, developed new markets for seafood products nationally & internationally.

1967 - 1976

. . . .

Employed as teacher and administrator in NC public schools, employed as teacher in private school in Richmond, Virginia; self-employed as farmer in Oriental, NC; and, self-employed as small business owner in NC.

Educational

Educated in the NC public schools; 1967 Bachelor of Arts degree from Atlantic Christian College, Wilson, NC, now Barton College; graduate courses at East Carolina University, Greenville, NC.

Personal Born in Oriental, NC on February 12, 1945.

1980 to present: Married to Susan Henri McClees, formerly Johnson, of Greenville, NC. S. Henri McClees is a licensed attorney, now employed with McClees Consulting, Inc. From 1979 to 1998, she was engaged in the private practice of law in New Bern, NC.

Religious and civic affiliations

Religious: All Saints Anglican Church; Christian evangelistic short-term missions to Philippine Islands, India, Singapore, Malaysia, Kenya, Uganda, & other nations; assists missionaries, pastors, & laypersons in third world countries through McClees Evangelistic Association, Inc.

Civic

Formed and maintains the NC Fisheries Development Foundation, Inc., a 501(c)(3) non-profit organization working since 1989 to help unemployed and underemployed commercial fishermen obtain job training and startup aide to build careers in mariculture.

Hobbies

Wing shooting, hunting; farming, with emphasis on habitat restoration; beekeeper; small orchard pecan grower.

2

SUSAN HENRI MCCLEES ATTORNEY AND COUNSELLOR AT LAW POST OFFICE BOX 430 ORIENTAL, NORTH CAROLINA 28571-0430

TELEPHONE (252) 249-1097 TELECOPIER (252) 249-3275 henri@mccleasconsulting.com

CURRICULUM VITAE

PROFESSIONAL

. .

July 1, 1998 to present: Vice President of McClees Consulting, Inc. This lobbying and consulting work includes serving clients as a registered lobbyist in the NC General Assembly and lobbying for clients before counties and municipalities on local issues.

Lobbying includes advocacy for client issues in the NC General Assembly.

Serve as attorney for the NC Pumper Group, NC Portable Toilet Group, and NC Sporting Dog Association, Inc., all of which are clients of McClees Consulting, Inc. This representation includes work with local boards, county commissions, and state agencies regarding regulatory issues affecting our clients.

After more than twenty (20) years of litigation work, I stopped accepting new litigation clients on July 1, 1998. I phased out my trial practice, and completed all pending work by 2000.

Engaged in the general private practice of law from 1979 to 1998, with offices in New Bern and Oriental, NC.

Admitted to practice before the United States District Court, Eastern District of North Carolina.

Served as an Assistant District Attorney for the Third Judicial District of NC, comprising Pitt, Craven, Pamlico, and Carteret counties, from 1977 to 1979.

Admitted to the practice of law and continuously licensed in North Carolina since 1977.

Received degree of Juris Doctor from the University of North Carolina at Chapel Hill in 1977.

Received degree of Bachelor of Science degree with major in English within the School of Education from University of North Carolina at Chapel Hill in 1971.

1

Inducted in Phi Beta Kappa in 1971, NC Alpha Chapter at the University of North Carolina at Chapel Hill.

- 3

Member of the following: NC State Bar; NC Professional Lobbyists Association, NC Bar Association, NC Association of Women Attorneys.

Served on Nominations Committee of the NC Association of Women Attorneys.

Served as Secretary of the Craven County Bar Association.

Description of practice: Legal practice included, but was not limited to, civil and criminal state court litigation, including Superior & District Court criminal trials.

General practice included contracts, personal injury, wills, estates, and other civil matters.

Litigation clients up to July 1, 1998 included private clients in civil and criminal matters together with contract representation of the New Bern Child Support Enforcement Office, the Pamlico Child Support Enforcement Office, and the Carteret County Child Support Enforcement Office.

Civil litigation included environmental litigation on behalf of the NC Coastal Federation, Inc., an environmental advocacy group and the NC Fisheries Association, Inc., a trade group for commercial seafood dealers.

In conjunction with these two groups, Joe McClees and Henri McClees (then Johnson) formulated strategy and coordinated combined efforts of several environmental groups and commercial fishing interests to defeat proposed destruction of peat bogs in Hyde County, NC and prevail in several other protracted environmental disputes. I coordinated efforts of several law firms contributing pro bono representation to various ongoing regulatory and litigation efforts affecting coastal environment.

CIVIC ACTIVITIES AND PRE-LEGAL EMPLOYMENT

Named an Outstanding Young Woman of America in 1979 and 1980.

Served as public relations assistant for the National Symphony Orchestra in Washington, D.C. in 1972-1973; Acting Public Relations Director in 1973; 1973-1975, served as Director of Public Relations for the North Carolina Symphony.

Served as member of Board of Directors of the New Bern Chamber Music Society of New Bern, Inc. from 1984 to 1985.

Served as a member of Board of Directors of Hospice of

18

STATE OF NORTH CAROLINA COUNTY OF CAMDEN

CONTRACT AND AGREEMENT FOR SERVICES BY INDEPENDENT CONTRACTOR

THIS CONTRACT AND AGREEMENT for services by an independent contractor (herein referred to as the "Contract") is made and entered into this sixth day of January, 2014, by and between CAMDEN COUNTY, NORTH CAROLINA (herein "Client") and McCLEES CONSULTING, INC., of Pamlico County, NC (herein "Consultant").

BACKGROUND

Client is a duly organized county of the State of North Carolina, and having as its principal address: 330 East Highway 158, PO Box 190, Camden, NC 27921.

Consultant is a corporation, incorporated and operating under the laws of North Carolina, and having as its principal address: 45 White Farm Road, PO Box 430, Oriental, NC 28571.

Client is in need of the expertise and services of Consultant to lobby on behalf of Client. Consultant has experience in lobbying, is familiar with the goals of Client, is familiar with coastal and eastern North Carolina issues, and has skills, knowledge, abilities, and experience to benefit Client.

The parties desire to enter into this lobbying agreement.

1

THEREFORE, in consideration of the premises and of the agreements, stipulations, and covenants herein contained, and for other good and valuable consideration, receipt of which is hereby acknowledged, the parties agree as follows:

20

1. Consultation.

(a) Client hereby engages Consultant to render lobbying services and Consultant agrees to provide such services upon the terms and conditions of this Contract.

(b) Consultant is being retained because of the personal skill, expertise, and experience of Joseph D. McClees. All services to be performed under this Contract shall be performed personally by Joseph D. McClees with the assistance of S. Henri McClees, Attorney at Law, unless Client gives its prior written consent to another arrangement.

(c) Consultant shall report to Garry Meiggs, Chairman of the Board of Camden County Commissioners, and Michael Renshaw, Camden County Manager.

<u>Term.</u> The term of the Contract shall begin on the sixth day of January, 2014 and continue through December 31, 2014.

3. <u>Consulting Fees.</u> Client shall pay to Consultant fees for services as follows:

(a) The sum of Fifteen Thousand Dollars (\$15,000.00) for lobbying services, payable in three equal payments of Five Thousand Dollars (\$5,000.00) per payment, payable on or before the seventh day of January, February, and March, 2014; and, further,

(b) Client shall pay for lobbyists and principal 2014 registration fees due to the State of North Carolina, totaling Four Hundred Fifty Dollars (\$450.00), payable at the time of the execution of this Contract and in any event before January 10, 2014; and, further,

(c) Reimbursement of travel expenses for approved out of state travel, when incurred upon the specific direction of the Client, including mileage and reimbursement for actual expenses for lodging, food, and taxis, together with other approved transportation, if any.

(d) The parties agree there will be no reimbursement for in-state travel or other in-state expenses except as set forth herein or in-state expenses directed by Client to be spent for specific purposes agreed upon in advance of any such expenditure.

4. <u>Independent Contractor</u>. The parties acknowledge and agree the relationship of Consultant with Client is that of

3

independent contractor. Except as provided in this Contract, neither party shall exercise any control over the activities and operations of the other. Neither Client nor Consultant is liable or responsible for the acts, omissions, or defaults of the other in any manner. Consultant, as well as any employees or independent contractors of Consultant, shall not be considered, under the provisions of this Contract or otherwise, to be employees of Client for any purpose whatsoever.

5. Compliance with North Carolina lobbying and ethics laws. The parties hereto agree to comply with all reporting, lobbying, and ethics requirements set forth in Chapter 120C "Lobbying" and Chapter 138A "State Government Ethics Act" of the NC General Statutes, specifically including NCGS §120C <u>et seq</u>. and §138A-1 et seq. Further, the parties hereto agree to the following:

(a) Consultant will prepare all lobbying authorizations, registrations, expense reports, and submit principal authorizations and expense reports to Client for execution and timely submission to the NC Secretary of State Lobbying Compliance Division.

(b) Client will review, sign, and submit on a timely basis all required lobbying authorizations and expense reports.

4

6. <u>Applicable Law</u>. The laws of North Carolina shall govern this Contract.

7. <u>Entire Agreement; Amendment</u>. This Contract supersedes all prior understandings and agreements and informal working arrangements between the parties, written and oral. This Contract may not be amended orally, but only by a writing duly executed by both parties.

IN WITNESS WHEREOF, the parties have executed this Contract the day and year first written above.

COUNTY OF CAMDEN, NORTH CAROLINA

By_____ Garry Meiggs Chairman, Camden County Commissioners

This contract has been preaudited in the manner required by the Local Government Budget and Fiscal Control Act.

Camden Finance Officer: _____ Date: _____

5

McCLEES CONSULTING, INC.

By _____ Joseph D. McClees, President

Attest:

S. Henri McClees, Secretary

STATE OF NORTH CAROLINA COUNTY OF CAMDEN

I, ______, a Notary Public in and for the said County and State, do hereby certify that Garry Meiggs, who is personally known to me, appeared before me as a duly authorized agent of Camden County, NC on this date and acknowledged the due execution of the foregoing contract.

WITNESS my hand and notarial seal this the ____ day of _____, 2013.

Notary Public

My commission expires:

STATE OF NORTH CAROLINA COUNTY OF PAMLICO

I,

a Notary Public in and for the said County and State, do hereby certify that JOSEPH D. McCLEES, President and S. HENRI MCCLEES, Secretary of McClees Consulting, Inc., respectively, both known to me, each appeared before me this date and acknowledged the due execution of the foregoing contract.

WITNESS my hand and notarial seal this the ____ day of ____, 2013.

Notary Public

My commission expires:

Camden County Board of Commissioners AGENDA ITEM SUMMARY SHEET

4.A

Item Number:

New Business

Meeting Date: Attachments: Submitted By: January 6, 2014 1 (96 Pages) Finance Officer

ITEM TITLE:

Annual Audit Presentation

MOTION MADE BY: S. Duckwall G. Meiggs M. McLain **R.** Krainiak C. Riggs **NO MOTION VOTE:** S. Duckwall G. Meiggs M. McLain R. Krainiak C. Riggs ABSENT RECUSED

SUMMARY:

The annual Audit was administered and passed by Certified Public Accounting Firm Thompson, Price, Scott, Adams & Co., P.A.

Representatives of the aforementioned firm will give a brief overview of the County's audit.

RECOMMENDATION:

Approve the audit as presented.

CAMDEN COUNTY, NORTH CAROLINA

ANNUAL FINANCIAL REPORT Year Ended June 30, 2013

BOARD OF COMMISSIONERS

Sandy Duckwall, Chairman

Garry W. Meiggs, Vice-Chairman

Clayton Riggs

P. Michael McLain

Randy Krainiak

OFFICIALS

County Manager Michael Renshaw

Clerk to the Board Ashley Honaker

Finance Officer Clarann C. Mansfield

Register of Deeds Peggy Kight

Tax Administrator Mary M. Rhodes

> Sheriff Tony E. Perry

County Attorney John Morrison

CAMDEN COUNTY TABLE OF CONTENTS June 30, 2013

Exhibit	FINANCIAL SECTION
	Independent Auditor's Report
	Management's Discussion and Analysis
	Basic Financial Statements:
	Government-Wide Financial Statements:
I	Statement of Net Position
2	Statement of Activities
	Fund Financial Statements:
3	Balance Sheet-Governmental Funds Reconciliation of Governmental Funds Balance Sheet
4	to the Statement of Net Position Statement of Revenues, Expenditures, and Changes in Fund Balances - Governmental funds Reconciliation of the Statement of Revenues, Expenditures, and Changes in Fund Balances of Governmental Funds to the Statement of Activities
5	Statement of Revenues, Expenditures, and Changes in Fund Balance - Budget and Actual - General, School Capital Reserve, & Special Capital Reserve
6	Statement of Fund Net Position - Proprietary Fund
7	Statement of Revenues, Expenses, and Changes in Fund Net Position - Proprietary Fund
8	Statement of Cash Flows - Proprietary Fund
9	Statement of Fiduciary Net Position - Fiduciary Fund
	Notes to the Financial Statements

Required Supplemental Financial Data:

Other Postemployment Benefits - Schedule of Funding Progress

Other Postemployment Benefits - Schedule of Employer Contributions

Combining and Individual Fund Statements and Schedules: Schedule of Revenues, Expenditures, and Changes in Fund Balances - Budget and Actual -General Fund Special Capital Reserve Fund School Capital Reserve Fund Combining Balance Sheet for Non-Major Governmental Funds Combining Statement of Revenues, Expenditures, and Changes in Fund Balances for Non-Major Governmental Funds Schedules of Revenues, Expenditures, and Changes in Fund Balances - Budget and Actual:

> Automation Enhancement and Preservation Fund Tourism Development Authority Dismal Swamp Visitor Center Fund Courthouse/Shiloh Fire District South Mills Fire District Joyce Creek Drainage District Park Grant Fund Community Park Trust Fund Eco Park Fund School Fund Revaluation Fund Scattered Housing Capital Project Fund

Enterprise Fund - Water District Water and Sewer Capital Project Funds

Combining Statement of Fiduciary Assets and Liabilities-Agency Funds

Other Schedules:

Schedule of Ad Valorem Taxes Receivable

Analysis of Current Tax Levy County-Wide Levy

Secondary Market Disclosures

Schedule of Ten Largest Taxpayers

Compliance Section:

- Report on Internal Control Over Financial Reporting and on Compliance and Other matters Based on an Audit of Financial Statements performed in Accordance With *Government Auditing Standards*
- Report on Compliance With Requirements Applicable to Each Major Federal Program and Internal Control Over Compliance in Accordance with OMB Circular A-133 and the State Single Audit Implementation Act
- Report on Compliance With Requirements Applicable to Each Major State Program and Internal Control Over Compliance in Accordance with OMB Circular A-133 and the State Single Audit Implementation Act

80

Schedule of Findings and Questioned Costs

Corrective Action Plan

Summary Schedule of Prior Audit Findings

Schedule of Federal and State Financial Assistance

FINANCIAL SECTION



Thompson, Price, Scott, Adams & Co., P.A. 4024 Oleander Drive Suite 3 Wilmington, North Carolina 28403 Telephone (910) 791-4872 Fax (910) 395-4872

Independent Auditors' Report

To the Board of County Commissioners Camden County, North Carolina

Report on the Financial Statements

We have audited the accompanying financial statements of the governmental activities, the business-type activities, the aggregate discretely presented component unit, each major fund, and the aggregate remaining fund information of Camden County, North Carolina, as of and for the year then ended June 30, 2013, and the related notes to the financial statements, which collectively comprise Camden County's basic financial statements as listed in the table of contents.

Management's Responsibility for the Financial Statements

Management is responsible for the preparation and fair presentation of these financial statements in accordance with accounting principles generally accepted in the United States of America; this includes the design, implementation, and maintenance of internal control relevant to the preparation and fair presentation of financial statements that are free from material misstatement, whether due to fraud or error.

Auditors' Responsibility

Our responsibility is to express opinions on these financial statements based on our audit. We did not audit the financial statements of Camden County ABC Board. Those statements were audited by other auditors whose report has been furnished to us, and our opinion, insofar as it relates to the amounts included for the Camden County ABC Board is based solely on the report of the other auditors. We conducted our audit in accordance with auditing standards generally accepted in the United States of America and the standards applicable to financial audits contained in *Government Auditing Standards*, issued by the Comptroller General of the United States. Those standards require that we plan and perform the audit to obtain reasonable assurance about whether the financial statements are free from material misstatement. The financial statements of Camden County ABC Board were not audited in accordance with Governmental Auditing Standards.

An audit involves performing procedures to obtain audit evidence about the amounts and disclosures in the financial statements. The procedures selected depend on the auditors' judgment, including the assessment of the risks of material misstatement of the financial statements, whether due to fraud or error. In making those risk assessments, the auditors consider internal control relevant to the entity's preparation and fair presentation of the financial statements in order to design audit procedures that are appropriate in the circumstances, but not for the purpose of expressing an opinion on the effectiveness of the entity's internal control. Accordingly we express no such opinion. An audit also includes evaluating the appropriateness of accounting policies used and the reasonableness of significant accounting estimates made by management, as well as evaluating the overall presentation of the financial statements.

We believe that the audit evidence we have obtained is sufficient and appropriate to provide a basis for our audit opinions.

Opinions

In our opinions, based on our audit and the report of the other auditors, the financial statements referred to above present fairly, in all material respects, the respective financial position of the governmental activities, business-type activities, the aggregate discretely presented component unit, each major fund, and the aggregate remaining fund information of Camden County, North Carolina as of June 30, 2013, and the respective changes in financial position and cash flows, where applicable, thereof and the respective budgetary comparison for the General Fund, School Capital Fund, and Special Capital Fund for the year then ended in accordance with accounting principles generally accepted in the United States of America.

Other Matters

Required Supplementary Information

Accounting principles generally accepted in the United States of America require that the Management's Discussion and Analysis and the Other Postemployment Benefits' Schedules of Funding Progress and Employer Contributions be presented to supplement the basic financial statements. Such information, although not a part of the basic financial statements, is required by the Governmental Accounting Standards Board who considers it to be an essential part of financial reporting for placing the basic financial statements in an appropriate operational, economic, or historical context. We and other auditors have applied certain limited procedures to the required supplementary information in accordance with auditing standards generally accepted in the United States of America, which consisted of inquiries of management about the methods of preparing the information for consistency with management's responses to our inquiries, the basic financial statements, and other knowledge we obtained during our audit of the basic financial statements. We do not express an opinion or provide any assurance on the information because the limited procedures do not provide us with sufficient evidence to express an opinion or provide any assurance.

Supplementary and Other Information

Our audit was conducted for the purpose of forming opinions on the financial statements that collectively comprise the basic financial statements of Camden County, North Carolina. The combining and individual fund statements, budgetary schedules, other schedules as well as the accompanying Schedule of Expenditures of Federal and State Awards, as required by Office of Management and Budget Circular A-133, *Audits of States, Local Governments, and Non-Profit Organizations*, and the *State Single Audit Implementation Act* are presented for purposes of additional analysis and are not a required part of the basic financial statements.

The combining and individual fund financial statements, budgetary schedules, other schedules and the Schedule of Expenditures of Federal and State Awards are the responsibility of management and were derived from and relate directly to the underlying accounting and other records used to prepare the basic financial statements. Such information has been subjected to the auditing procedures applied in the audit of the basic financial statements and certain additional procedures, including comparing and reconciling such information directly to the underlying accounting and other records used to prepare the basic financial statements themselves, and other additional procedures in accordance with auditing standards generally accepted in the United States of America by us and other auditors. In our opinion, based on our audit, the procedures performed as described above, and the report of the other auditors, the combining and individual fund financial statements, budgetary schedules, other schedules, and the Schedule of Expenditures of Federal and State Awards are fairly stated, in all material respects, in relation to the basic financial statements as a whole.

Other Reporting Required by Government Auditing Standards

In accordance with *Government Auditing Standards*, we have also issued our report dated October 10, 2013 on our consideration of Camden County's internal control over financial reporting and on our tests of its compliance with certain provisions of laws, regulations, contracts, and grant agreements and other matters. The purpose of the report is to describe the scope of our testing of internal control over financial reporting and compliance and the results of that testing, and not to provide an opinion on internal control over financial reporting or on compliance. That report is an integral part of an audit performed in accordance with *Government Auditing Standards* in considering Camden County's internal control over financial reporting and compliance.

Thompson, Rice, Scott, adams & Co., P.A.

Thompson, Price, Scott, Adams & Co., P.A Wilmington, North Carolina October 10, 2013

Management's Discussion and Analysis

As management of the Camden County, we offer readers of the Camden County's (the "County") financial statements this narrative overview and analysis of the financial activities of the County for the fiscal year ended June 30, 2013. We encourage readers to read the information presented here in conjunction with additional information that we have furnished in the County's financial statements, which follow this narrative.

Financial Highlights

On the government-wide statements, the assets of the County's governmental activities exceeded its liabilities and deferred inflows of resources at the close of the fiscal year by \$8,237,106 (*net position*). The County's net assets are impacted considerably by qualified zone academy bonds (QZAB) that the County has issued on behalf of the Camden County Board of Education. The assets are not reflected in the County's financial statements, but the full amount of the long-term debt related to school construction of \$14,497,592 is reflected in the County's financial statements.

As of the close of the fiscal year, the County's governmental funds reported combined ending fund balances of \$11,359,092, a decrease of \$84,387 in comparison with the prior year. School construction and other capital expenditures negatively impacted this decrease. Approximately \$4,492,878 remains as unassigned fund balance.

At the end of the fiscal year, fund balance (before any reserves or designations) for the General Fund was \$6,336,414, or 52% total General Fund expenditures for the current fiscal year.

The County's total debt decreased during the fiscal year by \$2,016,463 from normal principal payments made timely AARA funding of the R/O Upgrade.


Camden County's North Carolina Municipal Council rating was a 77 as of July 2008.

On June 17, 2013 the Camden County Board of Commissioners adopted the Camden County Capital Improvement Plan for fiscal years 2013/2014 thru 2017/2018.

New residential unit construction was 32 units this year. Total new construction increased by \$3,839,000 for this fiscal year.

Overview of the Financial Statements

This discussion and analysis is intended to serve as an introduction to Camden County's basic financial statements. The County's basic financial statements consist of three components: 1) government-wide financial statements, 2) fund financial statements, and 3) notes to the financial statements (see Figure 1). The basic financial statements present two different views of the County through the use of government-wide statements and fund financial statements. In addition to the basic financial statements, this report contains other supplemental information that will enhance the reader's understanding of the financial condition of the Camden County.



Basic Financial Statements

The first two statements in the basic financial statements are the Government-wide Financial Statements. They provide both short and long-term information about the County's financial status.

The next statements are Fund Financial Statements. These statements focus on the activities of the individual parts of the County's government. These statements provide more detail than the government-wide statements. There are four parts to the Fund Financial Statements: 1) the government fund statements; 2) the budgetary comparison statements; 3) the Proprietary governmental funds statements; 4) the agency fund statements.

The next section of the basic financial statements is the notes. The notes to the financial statements explain in detail some of the data contained in those statements. After the notes, supplemental information is provided to show details about the County's major and non-major governmental funds, all of which are added together in one column on the basic financial statements. Budgetary information required by the General Statutes also can be found in this part of the statements.

Following the Notes is the required supplemental information. This section contains funding information about the County's Other Post Employment Benefit Plan.

Government-Wide Financial Statements

The government-wide financial statements are designed to provide the reader with a broad overview of the County's finances, similar in format to a financial statement of a private-sector business. The government-wide statements provide short and long-term information about the County's financial status as a whole.

The two government-wide statements report the County's net position and how they have changed. Net position is the difference between the County's total assets and total liabilities and deferred inflows of resources. Measuring net position is one way to gauge the County's financial condition.

The government-wide statements are divided into three categories: 1) governmental activities; 2) business-type activities; and 3) component units. The governmental activities include most of the County's basic services such as general administration, taxation and records, human services, education, and public safety. Property taxes, other taxes, and state and federal grant funds finance most of these activities. The business-type activities are those where services are provided and customers are charged for those services. The final category is the component units. The Camden ABC Board is such a unit.

The government-wide financial statements are on Exhibits 1 and 2 of this report.

Fund Financial Statements

The Fund Financial Statements (see Figure 1) provide a more detailed look at the County's most significant activities. A fund is a grouping of related accounts that is used to maintain control over resources that have been segregated for specific activities or objectives. The Camden County, like all other governmental entities in North Carolina, uses fund accounting to ensure and reflect compliance (or non-compliance) with finance-related legal requirements, such as the North Carolina General Statutes or the County's budget ordinance. All of the funds of the County can be divided into two categories: governmental funds and proprietary funds.

<u>Governmental Funds</u> – Governmental funds are used to account for those functions reported as governmental activities in the government-wide financial statements. Most of the County's basic services are accounted for in the governmental funds. These funds focus on how assets can readily be converted into cash flow in and out, and what monies are left at year-end that will be available for spending in the next year. Governmental funds are reported using an accounting method called modified accrual accounting which provides a current financial focus. As a result, the governmental fund financial statements give the reader a detailed short-term view that helps him or her determine if there are more or less financial resources available to finance the County's programs. The relationship between government activities (reported in the Statement of Net Position and the Statement of Activities) and governmental funds is described in a reconciliation that is a part of the fund financial statements.

The County adopts an annual budget for its General Fund, as required by the General Statutes. The budget is a legally adopted document that incorporates input from the citizens of the County, the management of the County, and the decisions of the Board about which services to provide and how to pay for them. It also authorizes the County to obtain funds from identified sources to finance these current period activities. The budgetary statement provided for the General Fund demonstrates how well the County complied with the budget ordinance and whether or not the County succeeded in providing the services as planned when the budget was adopted. The budgetary comparison statement uses the budgetary basis of accounting and is presented using the same format, language, and classifications as the Statement of Revenues, Expenditures and Changed in Fund Balance. The statement shows four columns: 1) the original budget as adopted by the Board; 2) the final budget as amended by the Board; 3) the actual resources, charges to appropriations, and ending balances in the General Fund; and 4) the difference or variance between the final budget and the actual resources and charges.

<u>Proprietary</u> Funds - The County has one kind of proprietary fund. This fund is used to report the same functions presented as business-type activities in the government-wide financial statements. The County uses enterprise funds to account for the South Camden Water & Sewer District operations. This fund is the same as those functions shown in the business-type activities in the Statement of Net Position and the Statement of Activities.

<u>Agency and Trust Funds</u> - Agency funds are used to account for resources held for the benefit of parties outside the government. The County has four agency funds. These are the funds for Social Services clients, School Tax Fund, Motor Vehicle Tax Fund, and the Nancy M. and H. Clay Ferebee III Camden County Courthouse Trust.

<u>Notes to the Financial Statements</u> - The notes provide additional information that is essential to a full understanding of the data provided in the government-wide and fund financial statements.

<u>Other Information</u> - In addition to the basic financial statements and accompanying notes, this report includes certain required supplementary information concerning Camden County's progress in funding its obligation to provide pension benefits to it's employees.

			i igure z						
		Governmental Activities				ss-Type vities	Total		
	8. 	2013	2012		2013	2012	2013	2012	
Current and other assets restricted Cash	\$	12,390,360	\$12,247,848	\$	843,660	\$ 1,249,131	\$13,234,020	\$13,496,979	
Capital assets		13,417,376	12,412,466	2	1,608,189	20,591,868	35,025,565	33,004,334	
Total assets		25,807,736	24,660,314	010-027	2,451,849	21,840,999	48,259,585	46,501,313	
Long-term liabilities outstanding		15,410,839	17,742,066	1	2,816,305	3,898,883	18,227,144	21,640,949	
Other liabilities		2,145,759	796,729		612,341	267,575	2,758,100	1,064,304	
Deferred inflows of resources		14,032	10.55		₫.		14,032	19 7 6	
Total liabilities		17,570,630	18,538,795	1	3,428,646	4,166,458	20,999,276	22,705,253	
Net assets:									
Net investment									
in capital assets		10,172,901	-	18	3,572,052	16,692,985	28,744,953	16,692,985	
Restricted		5,860,265	903,387		-		5,860,265	903,387	
Unrestricted		(7,796,060)	5,218,132		451,151	981,556	(7,344,909)	6,199,688	
Total net position	\$	8,237,106	\$ 6,121,519	\$19	9,023,203	\$17,674,541	\$27,260,309	\$23,796,060	
	61111						5/0 0.0		

Government-Wide Financial Analysis Camden County's Net Assets Figure 2

As noted earlier, net position may serve over time as one useful indicator of a government's financial condition. The assets of the County exceeded liabilities by \$27,260,309 as of June 30, 2013. Net position is reported ir, three net categories: net investment in capital assets of \$28,744,953 restricted assets of \$5,860,265 and unrestricted net position \$(7,344,909). The amount net investment in capital assets category is defined as the County's investment in County owned capital assets (e.g. land, buildings, automotive equipment, office and other equipment, and infrastructure) less any related debt still outstanding that was issued to acquire those items. The County uses these capital assets to provide services to citizens; consequently, these assets are not available for future spending. Although the County's investment in its capital assets is reported net of the outstanding related debt, the resources needed to repay that debt must be provided by other sources since the capital assets cannot be used to liquidate these liabilities. At June 30, 2013, the increase in this category of net position is due to repayment of long-term debt and the purchase of capital assets from funds provided by grants. The second category of net position is restricted net position.

The final category of net position is unrestricted net position. This balance may be used to meet the government's ongoing obligations to citizens and creditors. At June 30, 2013, the total unrestricted net deficit of \$7,344,909 is primarily attributable to loans and qualified zone academy bonds that were issued on behalf of he school system. As with many counties in the State of North Carolina, the County's deficit in unrestricted net position is due primarily to the portion of the County's outstanding debt incurred for the Camden County Board of Education (the school system). Under North Carolina law, the County is responsible for providing capital funding for the school system. The County has chosen to meet its legal obligation to provide the school system capital funding by using a mixture of County funds, loans, and qualified zone academy bonds. The assets are funded by the County; however, they are utilized by the school system. Since the County, as the issuing government, acquires no capital assets, the County has incurred a liability without a corresponding increase in assets. At the end of the fiscal year, approximately \$16 million of the outstanding debt on the County's financial statements was related to assets included in the school system's financial statements. The school debt is collateralized by a deed of trust granting, among other things, a first lien of record on the Project, including the land constituting a part of the Project, all other buildings, structures, improvement and fixtures thereon, and all appurtenances thereto of any nature whatsoever, excluding mobile or modular classrooms located on the site at any time, subject to permitted encumbrances. Accordingly, the County makes installment payments under the Installment Financing Agreement for payment of the debt. The County's obligation to make payments under the Installment Financing Agreement constitutes a pledge of the County's faith and credit within the meaning of any constitutional provision. Principal and interest requirements will be provided by an appropriation in the year in which they become due.

The impact of the inclusion of the school system debt without the corresponding assets was offset by the following positive operational initiatives and results:

 Continued diligence in the collection of property taxes (excluding motor vehicles) by maintaining a collection percentage of 96.28%.

Camden County Changes in Net Position Figure 3

		Governr				Busine			T - 1			
		Activ 2013	ities	2012		Acti 2013	vitic	2012	-		otal	2012
		2013	-	2012	1	2015		2012		2015		2012
Revenues:												
Program Revenues												
Charges for Services	\$	1,004,747	\$	514,864	\$	1,054,985	\$	1,101,220	\$	2,059,732	\$	1,616,08
Operating grants and contributions		1,607,352		1,447,574				2 .		1,607,352		1,447,57
Capital grants and contributions General revenues:		943.911		200,000		1,628,978		447,410		2,572,889		647,41
Property taxes		7.559.290		5,808,663				120		7,559,290		5,808,66
Other taxes		3,001,081		4.081.788		-		-		3,001,081		4,081,78
Investment earnings		110,160		113,685		4,226		7,681		114,386		121,36
Other		5		31,668								31,66
Total revenues		14,226,541		12,198,242		2,688,189		1,556,311		16,914,730		13,754,55
Expenses:												
General government		1,986,856		3.076,952		120		1.2		1,986.856		3.076.95
Public Safety		3,530,940		3,441,638		1		-		3,530,940		3,441,63
Economic and physical development		817,336		840,349		-		-		817.336		840.34
Human services		1,374,889		663,828						1,374,889		663.82
Cultural and recreation		1,289,955		1,388,883						1,289,955		1,388,88
Education		1,949,000		1,949,000				(H)		1,949,000		1,949,00
Interest on long-term debt		473,569		479,899		(m)		5 2 0		473,569		479,89
Environmental protection		543,030		576,386		6 2 (225		543,030		576,38
Water				<u>2</u>		1,484,906		1,393,598		1,484,906		1,393,59
Total expenses		11,965,575		12,416,935		1,484,906		1,393,598		13,450,481		13,810,53
ncrease (decrease) in net position befo	re											
transfers and special items		2,260,966		(218,693)		1.203,283		162,713		3,464,249		(55,980
Transfers		(145,379)		(565,454)		145,379		565,454				Yo Lat T
annansa (daaraasa) in nat maritian		2115 505		(704.147)		1 240 772		700 1/7		24/12/0		(
ncrease (decrease) in net position		2,115,587		(784,147)		1,348,662		728,167		3,464,249		(55,980
let position, July 1		6,121,519		6,905,666	102010	17,674,541	00000	16,946,374	Topy	23,796,060		23,852,040
Jet position, June 30	\$	8,237,106	\$	6,121,519	\$	19,023,203	\$	17,674,541	\$	27,260,309	\$	23,796,060

Governmental activities: Governmental activities increased the County's net position by \$2,115,587.

Business-type activities: Business-type activities increased the County's net position by \$1,348,662.

Financial Analysis of the County's Funds

As noted earlier, the County uses fund accounting to ensure and demonstrate compliance with finance-related legal requirements.

Governmental Funds. The focus of the County's governmental funds is to provide information on near-term inflows, outflows, and balances of usable resources. Such information is useful in assessing the Camden County's financing requirements. Specifically, fund balance available for appropriation can be a useful measure of a government's net resources available for spending at the end of the fiscal year.

The general fund is the chief operating fund of the County. At the end of the current fiscal year, unassigned fund balance of the General Fund was \$4,492,878 while total fund balance reached \$6,336,414. As a measure of the general fund's liquidity, it may be useful to compare both unassigned fund balance and total fund balance to total fund expenditures. Unassigned fund balance represents 37 percent of total General Fund expenditures while total fund balance is 52%.

At June 30, 2013, the governmental funds of the County reported a combined fund balance of \$11,359,092.

General Fund Budgetary Highlights:

During the fiscal year, the County revised the budget on several occasions. Generally, budget amendments fall into one of three categories: 1) amendments made to adjust the estimates that are used to prepare the original budget ordinance once exact information is available; 2) amendments made to recognize new funding amounts from external sources, such as Federal and State grants; and 3) increases in appropriations that become necessary to maintain services. The total amendments to the General Fund increased revenues by \$1,895,742 (16% of the original budget). None of the appropriated Fund Balance was needed to offset the expenditures.

Proprietary Funds: The County's proprietary funds provide the same type of information found in the governmentwide statements but in more detail. The total increase in net position was \$1,348,662. The primary factors affecting the increase was the capital grants received in the amount of \$1,628,978.

Capital Asset and Debt Administration

Capital assets. The Camden County's investment in capital assets for its governmental and business-type activities as of June 30, 2013, totals \$35,025,565 (net of accumulated depreciation). These assets include land, buildings, automotive equipment, office and other equipment, and water and sewer lines.

Major capital assets transactions during the year include:

- Construction and equipment in the water district.
- Construction and equipment in the governmental funds.

Camden County's Capital Assets (net of depreciation) Figure 4

	Governmental Activities			Busine: Acti		A CONTRACT OF	Total			
	2013	2012		2013		2012	2013	2012		
Land	\$ 4,785,809	\$ 4,785,809	\$	718,380	\$	718,380	\$ 5,504,189	\$ 5,504,189		
Buildings	4,118,643	3,321,539		-		-	4,118,643	3,321,539		
Furniture, fixtures and equipment, vehicles	1,111,518	1,165,793		67,400		74,874	1,178,918	1,240,667		
Other improvements	2,265,565	2,096,671	20	0,059,101	1	7,899,874	22,324,666	19,996,545		
Construction in Progress	 1,135,841	1,042,654		763,308		1,898,740	1,899,149	2,941,394		
Total	\$ 13,417,376	\$12,412,466	\$2	1,608,189	\$2	0,591,868	\$35,025,565	\$33,004,334		

Additional information on the County's capital assets can be found in Note III(a)5 of the Basic Financial Statements.

Long-term Debt: As of June 30, 2013, the South Camden Water & Sewer District had total bonded debt outstanding of \$1,394,490. Other outstanding loans include: Drinking Water State Revolving Loan, \$620,996; State Clean Water Bond Loan, \$809,540. Camden County has \$14,497,592 in outstanding debt that is related to the capital improvement and additional schools built on behalf of the Camden County School Board. The County has several installment notes outstanding as well. A summary of total long-term debt as of June 30, 2013 is shown below:

Revenue Bonds, Installment Notes Payable, and Qualified Zone Academy Bonds

		Camden	County's Ou Figure	itstanding De 5	bt			
	Governmental Activities					Total		
		2013	2012	2013	2012	2013	2012	
General Obligation Debt Installment Purchases	\$	- 16,588,348	\$ - 17,742,066	\$ 3,036,137	\$ 3,898,883	\$ 3,036,137 16,588,348	\$ 3,898,883 17,742,066	
Total	\$	16,588,348	\$17,742,066	\$ 3,036,137	\$ 3,898,883	\$19,624,485	\$21,640,949	

The State of North Carolina limits the amount of general obligation debt that a unit of government can issue to 8 percent of the total assessed value of taxable property located within that government's boundaries. The legal debt margin for the County is \$77,428,384. Additional information regarding the County's long-term debt can be found in Note 6 of this report.

Economic Factors and Next Year's Budgets and Rates

- The unemployment rate in the County was at 7.4% on June 30, 2013, compared with a federal rates of 8.2% and a State rate of 9.9%. The rate for Camden County was 8.5% at the end of the prior fiscal year.
- New residential unit construction was 32 units this year. Total new construction increased by \$3,839,000 for this fiscal year.

Budget Highlights for the Fiscal Year Ending June 30, 2014

Governmental Activities: The County has approved a \$11,277,990 general budget for the fiscal year 2014. This will be accomplished by reductions in spending in most departments due to a loss of revenue of local option sales tax.

Budgeted expenditures for education in the General Fund are expected to remain at \$1,449,000 coming from General Fund and \$300,000 from the School Fund. Capital outlay for the schools through the General Fund is budgeted at \$200,000 and the debt service related to the school construction and renovation are budgeted at \$1,251,414 and will be funded from the School Capital Reserve Fund which gets its revenue from a portion of the state sales tax.

It has become apparent the next few years may be a most challenging time with little or no growth in revenues due to potential severe nature of the economic downturn. Therefore, during this period the County will strive to maintain the current level of services to the citizens of the County with as little impact on the fund balance as possible. In recent years the County has made great strides in improving its financial positions and it is imperative to try to preserve this if at all possible. However, it is anticipated it may be necessary to use a portion of the unrestricted fund balance to balance the general fund budget over the remainder of the current fiscal year and the next year. Capital projects which are not funded by grants or special funding will most likely be delayed until the regional/national economy have recovered and the revenue forecast has improved. Fortunately, even with the looming recession the County has been the subject of several significant economic development project inquiries which would most certainly grow the tax base over the next few years.

Business-type Activities

The County has only budgeted for some improvements to the County Sewer System.

Requests for Information

This report is designed to provide an overview of the County's finances for those with an interest in this area. Questions concerning any of the information found in this report or requests for additional information should be directed to the Finance Officer, Camden County, 330 East Hwy. 158, P.O. Box 190, Camden, NC 27921. You can also call 1-252-338-1919 for more information.

BASIC FINANCIAL STATEMENTS

Camden County, North Carolina Statement of Net Position June 30, 2013

ASSETSCamden County ActivitiesRac Business-type ActivitiesCamden County ABC BoardCash and cash equivalents\$ 10,311,504\$ 435,005\$ 10,746,509\$ 77,738Cash and cash equivalents\$ 10,311,504\$ 435,005\$ 10,746,509\$ 77,738Caccounts receivable, net1,482,508408,6551,891,163-Inventories11,482,508408,6551,891,163-Prepaid expenses6,835Accrued interest on taxes receivable81,570-81,570-Land, non-depreciable6,835improvements, and construction in progress7,495,72720,126,50127,622,22870,085Other capital assets25,807,73622,451,849482,59,585307,398LABLITHES25,807,73622,451,849482,59,585307,398Counts payable and accrued14,20,898298,966719,85454,344Accounts payable and accrued1240,888298,966719,85454,344Iabilities420,898298,966719,85454,344Accounts payable240,65639,111279,767-Current-portion of long-term liabilities1,177,509219,8321,397,341-Long-term liabilities1,177,509219,8321,397,341-Due in more than one year15,410,8392,816,30518,227,144-Total deferred inflows of resources14,032-14,032-T		62	P	-0	Component Unit					
ASSETS Image: concent of the second sec							Total			
Taxes receivable, net 514,778 - 514,778 - Accounts receivable, net 1,482,508 408,655 1,891,163 - Inventories - - 127,335 Prepaid expenses - - 6,835 Accrued interest on taxes receivable 81,570 - 6,835 Capital assets: 1,481,688 7,403,337 25,405 Uher capital assets, net of - - 20,126,501 27,622,228 70,085 Total assets 25,807,736 22,451,849 48,259,585 307,398 LIABILITIES Accounts payable and accrued 11abilities 420,888 298,966 719,854 54,344 Accrued interest payable 99,713 22,500 122,213 - Compensated absences payable 206,993 31,932 238,925 - Current-portion of long-term liabilities 1,177,509 219,832 1,397,341 - Long-term liabilities 17,556,598 3,428,646 20,985,244 54,344 DefERRED INFLOWS OF RESOURCES Prepaid taxes 14,032 - -	ASSETS	3							<u>10</u>	
Taxes receivable, net 514,778 - 514,778 - Accounts receivable, net 1,482,508 408,655 1,891,163 - Inventories - - 127,335 Prepaid expenses - - 6,835 Accrued interest on taxes receivable 81,570 - 6,835 Capital assets: - - 6,835 Land, non-depreciable - - 2,0126,501 27,622,228 70,085 Other capital assets, net of - 25,807,736 22,451,849 48,259,585 307,398 LIABLITIES Accounts payable and accrued 1iabilities 420,888 298,966 719,854 54,344 Accrued interest payable 99,713 22,500 122,213 - Compensated absences payable 206,993 31,932 238,925 - Current-portion of long-term liabilities 1,177,509 219,832 1,397,341 - Long-term liabilities 17,556,598 3,428,646 20,985,244 54,344 Defermed inflows of resources 14,032 - - -		\$	10,311,504	\$	435,005	\$	10,746,509	\$	77,738	
Inventories - - 127,335 Prepaid expenses - - 6,835 Accrued interest on taxes receivable 81,570 - 81,570 Capital assets: Land, non-depreciable improvements, and construction in progress 5,921,649 1,481,688 7,403,337 25,405 Other capital assets, net of depreciation 7,495,727 20,126,501 27,622,228 70,085 Total assets 25,807,736 22,451,849 48,259,585 307,398 LIABILITIES Accounts payable and accrued 1127,133 - liabilities 420,888 298,966 719,854 54,344 Accounts payable and accrued 112,77,509 219,832 1,397,341 - Compensated absences payable 206,993 31,932 23,97,341 - Long-term liabilities 1,177,509 219,832 1,397,341 - Long-term liabilities 1,755,6598 3,428,646 20,985,244 54,344 DefERRED INFLOWS OF RESOURCES 14,032 - - -<			514,778				514,778		1	
Prepaid expenses .			1,482,508		408,655		1,891,163		3 0 3	
Accrued interest on taxes receivable 81,570 81,570 81,570 Capital assets: Land, non-depreciable improvements, and construction in progress 7,495,727 20,126,501 27,622,228 70,085 Other capital assets, net of depreciation 7,495,727 20,126,501 27,622,228 70,085 Total assets 25,807,736 22,451,849 48,259,585 307,398 LIABILITIES Accounts payable and accrued 420,888 298,966 719,854 54,344 Accrued interest payable 420,693 31,932 238,925 - Other postemployment benefits 240,656 39,111 279,767 - Current-portion of long-term liabilities 1,177,509 219,832 1,397,341 - Long-term liabilities 1,7556,598 3,428,646 20,985,244 54,344 Due in more than one year 15,410,839 2,816,305 18,227,144 - Total labilities 17,556,598 3,428,646 20,985,244 54,344 DEFERRED INFLOWS OF RESOURCES 14,032 -<	Inventories		Harrison and the second s		1.#1		2		127,335	
Capital assets: Land, non-depreciable improvements, and construction in progress 0ther capital assets, net of $5,921,649$ $1,481,688$ $7,403,337$ $25,405$ 0ther capital assets $25,807,736$ $22,126,501$ $27,622,228$ $70,085$ Total assets $25,807,736$ $22,451,849$ $48,259,585$ $307,398$ LIABILITIES Accounts payable and accrued Iabilities $420,888$ $298,966$ $719,854$ $54,344$ Accrued interest payable $99,713$ $22,500$ $122,213$ $-$ Compensated absences payable $206,993$ $31,932$ $238,925$ $-$ Other postemployment benefits $240,656$ $39,111$ $279,767$ $-$ Long-term liabilities $1,177,509$ $219,832$ $1,397,341$ $-$ Due in more than one year $15,410,839$ $2,816,305$ $18,227,144$ $-$ Total liabilities $17,556,598$ $3,428,646$ $20,985,244$ $54,344$ DEFERRED INFLOWS OF RESOURCES $ 14,032$ $ -$ Prepaid taxes $10,172,901$			×		17 4 11		-		6,835	
Land, non-depreciable improvements, and construction in progress 5,921,649 1,481,688 7,403,337 25,405 Other capital assets, net of 7,495,727 20,126,501 27,622,228 70,085 Total assets 25,807,736 22,451,849 48,259,585 307,398 LIABILITIES Accounts payable and accrued 420,888 298,966 719,854 54,344 Accrued interest payable 206,993 31,932 238,925 - Other postemployment benefits 240,656 39,111 279,767 - Current-portion of long-term liabilities 1,177,509 219,832 1,397,341 - Long-term liabilities 17,556,598 3,428,646 20,985,244 54,344 Due in more than one year 15,410,839 2,816,305 18,227,144 - Total liabilities 17,556,598 3,428,646 20,985,244 54,344 DEFERRED INFLOWS OF RESOURCES - 14,032 - - Prepaid taxes 14,032 - 14,032 - - Total deferred inflows of resources			81,570		-		81,570		120	
$\begin{array}{c c c c c c c c c c c c c c c c c c c $										
$\begin{array}{c c c c c c c c c c c c c c c c c c c $										
Other capital assets, net of depreciation7,495,727 2,807,73620,126,501 2,2451,84927,622,228 48,259,58570,085 307,398LIABILITIES Accounts payable and accrued liabilities420,888 99,713 2,250022,213 2,213 2,213 2,289,925Compensated absences payable206,993 206,99331,932 2,38,925Other postemployment benefits Long-term liabilities1,177,509 2,19,832 2,397,341Due in more than one year Total liabilities14,032 2,816,30518,227,144 - -DEFERRED INFLOWS OF RESOURCES Prepaid taxes Total deferred inflows of resources14,032 -NET POSITION Net investment in capital assets $8,677$ NET POSITION Net investment in Capital assets $10,172,901$ 18,572,052 $28,744,953$ 95,491 $3,356,203$ - $582,842$ - $582,842$ - $582,842$ - $582,842$ - $6,265$ Other posterion $19,2543$ - $19,12,543$ - $19,12,543$ - $19,12,543$ - $19,12,543$ - $19,12,543$ - $19,12,543$ - $19,12,543$ - $19,12,543$ - $19,12,543$ <td< td=""><td>CORD STATE MARK HAR THAT WAS AN A LODGE OF A STATE OF STATE AND A DESCRIPTION OF A STATE AND A STATE AND A STAT</td><td></td><td></td><td></td><td></td><td></td><td></td><td></td><td></td></td<>	CORD STATE MARK HAR THAT WAS AN A LODGE OF A STATE OF STATE AND A DESCRIPTION OF A STATE AND A STATE AND A STAT									
$\begin{array}{c c c c c c c c c c c c c c c c c c c $			5,921,649		1,481,688		7,403,337		25,405	
Total assets $25,807,736$ $22,451,849$ $48,259,585$ $307,398$ LIABILITIESAccounts payable and accruedliabilities $420,888$ $298,966$ $719,854$ $54,344$ Accrued interest payable $99,713$ $22,500$ $122,213$ $-$ Compensated absences payable206,993 $31,932$ $238,925$ $-$ Other postemployment benefits $240,656$ $39,111$ $279,767$ $-$ Current-portion of long-term liabilities $1,177,509$ $219,832$ $1,397,341$ $-$ Due in more than one year $15,410,839$ $2,816,305$ $18,227,144$ $-$ Total liabilities $17,556,598$ $3,428,646$ $20,985,244$ $54,344$ DEFERRED INFLOWS OF RESOURCESPrepaid taxes $14,032$ $ 14,032$ $-$ Total deferred inflows of resources $14,032$ $ 14,032$ $-$ NET POSITIONNet investment in capital assets $10,172,901$ $18,572,052$ $28,744,953$ $95,491$ Stabilization by State Statute $1,912,543$ $ 14,032$ $-$ Fire Protection $582,842$ $ 582,842$ $-$ School Capital $3,356,203$ $ 3,356,203$ $-$ Capital Improvement $ 6,265$ Unrestricted $(7,796,060)$ $451,151$ $(7,344,909)$ $151,298$										
LIABILITIES Accounts payable and accrued liabilities 420,888 298,966 719,854 54,344 Accrued interest payable 99,713 22,500 122,213 - Compensated absences payable 206,993 31,932 238,925 - Other postemployment benefits 240,656 39,111 279,767 - Current-portion of long-term liabilities 1,177,509 219,832 1,397,341 - Long-term liabilities 1,7556,598 3,428,646 20,985,244 54,344 Deferred inflows of resources 14,032 - 14,032 - Total deferred inflows of resources 14,032 - 14,032 - Net investment in capital assets 10,172,901 18,572,052 28,744,953 95,491 Stabilization by State Statute 1,912,543 - 1,912,543 - Fire Protection 582,842 - 582,842 - 582,842 - School Capital 3,356,203 - - 6,265 - 6,265 Unrestricted (7,796,060) 451,151 <td></td> <td></td> <td></td> <td></td> <td></td> <td></td> <td></td> <td>-</td> <td></td>								-		
Accounts payable and accrued liabilities 420,888 298,966 719,854 54,344 Accrued interest payable 99,713 22,500 122,213 - Compensated absences payable 206,993 31,932 238,925 - Other postemployment benefits 240,656 39,111 279,767 - Current-portion of long-term liabilities 1,177,509 219,832 1,397,341 - Long-term liabilities 1,177,509 219,832 18,227,144 - Due in more than one year 15,410,839 2,816,305 18,227,144 - Total liabilities 17,556,598 3,428,646 20,985,244 54,344 DEFERRED INFLOWS OF RESOURCES Prepaid taxes 14,032 - 14,032 - Total deferred inflows of resources 14,032 - 14,032 - NET POSITION Net investment in capital assets 10,172,901 18,572,052 28,744,953 95,491 Stabilization by State Statute 1,912,543 - 1,912,543 - Register of Deeds <td< td=""><td>Total assets</td><td>1</td><td>25,807,736</td><td></td><td>22,451,849</td><td></td><td>48,259,585</td><td>-</td><td>307,398</td></td<>	Total assets	1	25,807,736		22,451,849		48,259,585	-	307,398	
Accounts payable and accrued liabilities 420,888 298,966 719,854 54,344 Accrued interest payable 99,713 22,500 122,213 - Compensated absences payable 206,993 31,932 238,925 - Other postemployment benefits 240,656 39,111 279,767 - Current-portion of long-term liabilities 1,177,509 219,832 1,397,341 - Long-term liabilities 1,177,509 219,832 18,227,144 - Due in more than one year 15,410,839 2,816,305 18,227,144 - Total liabilities 17,556,598 3,428,646 20,985,244 54,344 DEFERRED INFLOWS OF RESOURCES Prepaid taxes 14,032 - 14,032 - Total deferred inflows of resources 14,032 - 14,032 - NET POSITION Net investment in capital assets 10,172,901 18,572,052 28,744,953 95,491 Stabilization by State Statute 1,912,543 - 1,912,543 - Register of Deeds <td< td=""><td></td><td></td><td></td><td></td><td></td><td></td><td></td><td></td><td></td></td<>										
$\begin{array}{c c c c c c c c c c c c c c c c c c c $										
Accrued interest payable $10,97,13$ $22,500$ $122,213$ $122,213$ Compensated absences payable $206,993$ $31,932$ $238,925$ $-$ Other postemployment benefits $240,656$ $39,111$ $279,767$ $-$ Current-portion of long-term liabilities $1,177,509$ $219,832$ $1,397,341$ $-$ Long-term liabilities $1,177,509$ $219,832$ $1,397,341$ $-$ Total liabilities $17,556,598$ $3,428,646$ $20,985,244$ $54,344$ DEFERRED INFLOWS OF RESOURCESPrepaid taxes $14,032$ $ 14,032$ $-$ Total deferred inflows of resources $14,032$ $ 14,032$ $-$ NET POSITIONNet investment in capital assets $10,172,901$ $18,572,052$ $28,744,953$ $95,491$ Stabilization by State Statute $1,912,543$ $ 1,912,543$ $-$ Fire Protection $582,842$ $ 582,842$ $-$ School Capital $3,356,203$ $ 3,356,203$ $-$ Capital Improvement $ 6,265$ Unrestricted $(7,796,060)$ $451,151$ $(7,344,909)$ $151,298$			50 - 62 (20 - 20 - 20 - 20 - 20 - 20 - 20 - 2							
Compensated absences payable $206,993$ $31,932$ $238,925$ \cdot Other postemployment benefits $240,656$ $39,111$ $279,767$ \cdot Current-portion of long-term liabilities $1,177,509$ $219,832$ $1,397,341$ \cdot Long-term liabilities $1,177,509$ $219,832$ $1,397,341$ \cdot Due in more than one year $15,410,839$ $2,816,305$ $18,227,144$ \cdot Total liabilities $17,556,598$ $3,428,646$ $20,985,244$ $54,344$ DEFERRED INFLOWS OF RESOURCESPrepaid taxes $14,032$ $ 14,032$ $-$ Total deferred inflows of resources $14,032$ $ 14,032$ $-$ NET POSITIONNet investment in capital assets $10,172,901$ $18,572,052$ $28,744,953$ $95,491$ Stabilization by State Statute $1,912,543$ $ 1,912,543$ $-$ Fire Protection $582,842$ $ 582,842$ $-$ School Capital $3,356,203$ $ 3,356,203$ $-$ Capital Improvement $ 6,265$ Unrestricted $(7,796,060)$ $451,151$ $(7,344,909)$ $151,298$									54,344	
Other postemployment benefits $240,656$ $39,111$ $279,767$ $-$ Current-portion of long-term liabilities $1,177,509$ $219,832$ $1,397,341$ $-$ Long-term liabilities $1,177,509$ $219,832$ $1,397,341$ $-$ Due in more than one year $15,410,839$ $2,816,305$ $18,227,144$ $-$ Total liabilities $17,556,598$ $3,428,646$ $20,985,244$ $54,344$ DEFERRED INFLOWS OF RESOURCES Prepaid taxes $14,032$ $ 14,032$ $-$ Total deferred inflows of resources $14,032$ $ 14,032$ $ -$ NET POSITION Net investment in capital assets $10,172,901$ $18,572,052$ $28,744,953$ $95,491$ Stabilization by State Statute $1,912,543$ $ 1,912,543$ $-$ Register of Deeds $8,677$ $ 8,677$ $-$ Fire Protection $582,842$ $ 582,842$ $-$ School Capital $3,356,203$ $ 6,265$ $-$ <td></td> <td></td> <td></td> <td></td> <td></td> <td></td> <td></td> <td></td> <td>-</td>									-	
Current-portion of long-term liabilities $1,177,509$ $219,832$ $1,397,341$ Long-term liabilities $15,410,839$ $2,816,305$ $18,227,144$ $-$ Total liabilities $17,556,598$ $3,428,646$ $20,985,244$ $54,344$ DEFERRED INFLOWS OF RESOURCES $14,032$ $ 14,032$ $-$ Prepaid taxes $14,032$ $ 14,032$ $-$ Total deferred inflows of resources $14,032$ $ 14,032$ $-$ NET POSITION $8,677$ $18,572,052$ $28,744,953$ $95,491$ Stabilization by State Statute $1,912,543$ $ 1,912,543$ $-$ Register of Deeds $8,677$ $8,677$ $ 8,677$ $-$ Fire Protection $582,842$ $ 582,842$ $ -$ School Capital $3,356,203$ $ 3,356,203$ $ -$ Unrestricted $(7,796,060)$ $451,151$ $(7,344,909)$ $151,298$									(a))	
Long-term liabilities15,410,8392,816,30518,227,144Due in more than one year17,556,598 $3,428,646$ $20,985,244$ $54,344$ DEFERRED INFLOWS OF RESOURCESPrepaid taxes $14,032$ $ 14,032$ $-$ Total deferred inflows of resources $14,032$ $ 14,032$ $-$ NET POSITIONNet investment in capital assets $10,172,901$ $18,572,052$ $28,744,953$ $95,491$ Stabilization by State Statute $1,912,543$ $ 1,912,543$ $-$ Fire Protection $582,842$ $ 8,677$ $-$ School Capital $3,356,203$ $ 3,356,203$ $-$ Capital Improvement $ 6,265$ Unrestricted $(7,796,060)$ $451,151$ $(7,344,909)$ $151,298$										
Due in more than one year $15,410,839$ $2,816,305$ $18,227,144$ $-$ Total liabilities $17,556,598$ $3,428,646$ $20,985,244$ $54,344$ DEFERRED INFLOWS OF RESOURCESPrepaid taxes $14,032$ $ 14,032$ $-$ Total deferred inflows of resources $14,032$ $ 14,032$ $-$ NET POSITIONNet investment in capital assets $10,172,901$ $18,572,052$ $28,744,953$ $95,491$ Stabilization by State Statute $1,912,543$ $ 1,912,543$ $-$ Register of Deeds $8,677$ $ 8,677$ $-$ Fire Protection $582,842$ $ 582,842$ $-$ School Capital $3,356,203$ $ 3,356,203$ $-$ Capital Improvement $ 6,265$ Unrestricted $(7,796,060)$ $451,151$ $(7,344,909)$ $151,298$		5	1,177,509		219,832		1,397,341		8 2 3	
Total liabilities 17,556,598 3,428,646 20,985,244 54,344 DEFERRED INFLOWS OF RESOURCES 14,032 14,032 14,032 14,032 Total deferred inflows of resources 14,032 14,032 - 14,032 - NET POSITION Net investment in capital assets 10,172,901 18,572,052 28,744,953 95,491 Stabilization by State Statute 1,912,543 - 1,912,543 - Register of Deeds 8,677 - 8,677 - Fire Protection 582,842 - 582,842 - School Capital 3,356,203 - 3,356,203 - Capital Improvement - - 6,265 - Unrestricted (7,796,060) 451,151 (7,344,909) 151,298							NG 2001 - 1		-	
DEFERRED INFLOWS OF RESOURCES 14,032 14,032 - 14,032 - <th -<="" t<="" td=""><td></td><td>32</td><td>15,410,839</td><td></td><td></td><td></td><td></td><td>-</td><td>-</td></th>	<td></td> <td>32</td> <td>15,410,839</td> <td></td> <td></td> <td></td> <td></td> <td>-</td> <td>-</td>		32	15,410,839					-	-
Prepaid taxes 14,032 - 14,032 - Total deferred inflows of resources 14,032 - 14,032 - NET POSITION Net investment in capital assets 10,172,901 18,572,052 28,744,953 95,491 Stabilization by State Statute 1,912,543 - 1,912,543 - Register of Deeds 8,677 - 8,677 - Fire Protection 582,842 - 582,842 - School Capital 3,356,203 - 3,356,203 - Capital Improvement - - 6,265 Unrestricted (7,796,060) 451,151 (7,344,909) 151,298	Total habilities	3	17,556,598		3,428,646		20,985,244	-	54,344	
Total deferred inflows of resources 14,032 14,032 NET POSITION	DEFERRED INFLOWS OF RESOURCES	s								
Total deferred inflows of resources 14,032 - 14,032 - NET POSITION Net investment in capital assets 10,172,901 18,572,052 28,744,953 95,491 Stabilization by State Statute 1,912,543 - 1,912,543 - Register of Deeds 8,677 - 8,677 - Fire Protection 582,842 - 582,842 - School Capital 3,356,203 - 3,356,203 - Capital Improvement - - 6,265 0,172,900 151,298	Prepaid taxes		14,032		172		14,032		(1 7 3)	
Net investment in capital assets 10,172,901 18,572,052 28,744,953 95,491 Stabilization by State Statute 1,912,543 - 1,912,543 - Register of Deeds 8,677 - 8,677 - Fire Protection 582,842 - 582,842 - School Capital 3,356,203 - 3,356,203 - Capital Improvement - - 6,265 - Unrestricted (7,796,060) 451,151 (7,344,909) 151,298	Total deferred inflows of resources		14,032							
Net investment in capital assets 10,172,901 18,572,052 28,744,953 95,491 Stabilization by State Statute 1,912,543 - 1,912,543 - Register of Deeds 8,677 - 8,677 - Fire Protection 582,842 - 582,842 - School Capital 3,356,203 - 3,356,203 - Capital Improvement - - 6,265 - Unrestricted (7,796,060) 451,151 (7,344,909) 151,298								-		
Stabilization by State Statute 1,912,543 - 1,912,543 - Register of Deeds 8,677 - 8,677 - Fire Protection 582,842 - 582,842 - School Capital 3,356,203 - 3,356,203 - Capital Improvement - - 6,265 Unrestricted (7,796,060) 451,151 (7,344,909) 151,298										
Register of Deeds 8,677 - 8,677 - Fire Protection 582,842 - 582,842 - School Capital 3,356,203 - 3,356,203 - Capital Improvement - - 6,265 Unrestricted (7,796,060) 451,151 (7,344,909) 151,298					18,572,052				95,491	
Fire Protection 582,842 - 582,842 - School Capital 3,356,203 - 3,356,203 - Capital Improvement - - 6,265 Unrestricted (7,796,060) 451,151 (7,344,909) 151,298			1,912,543		1 - /		1,912,543		2	
School Capital 3,356,203 3,356,203 6,265 Capital Improvement 6,265 6,265 Unrestricted (7,796,060) 451,151 (7,344,909) 151,298			8,677				8,677		32	
Capital Improvement - - 6,265 Unrestricted (7,796,060) 451,151 (7,344,909) 151,298			582,842		- -		582,842		3	
Unrestricted (7,796,060) 451,151 (7,344,909) 151,298			3,356,203		* *		3,356,203		12 11.1.1.1.1.1.1.1.1.1.1.1.1.1.1.1.1.1.	
<u></u>										
Total net position \$ 8,237,106 \$ 19,023,203 \$ 27,260,309 \$ 253,054				lagar.						
	Total net position	\$.	8,237,106	\$	19,023,203	\$ _	27,260,309	\$	253,054	

The notes to the financial statements are an integral part of this statement.

ř

Camden County, North Carolina Statement of Activities For the Year Ended June 30, 2013

		Program Revenues						\$			
Functions/Programs	Expenses			Charges for Services		Operating Grants and Contributions		Capital Grants and Contributions			
Primary government:											
Governmental Activities:											
General government	\$	1,986,856	\$	361,563	\$	6,275	\$				
Public safety		3,530,940		619,940		142,480		1993			
Cultural and recreation		1,289,955		19,675		-					
Economic and physical development		817,336		2 2		317,571		943,911			
Human services		1,374,889		¥		960,086		1201			
Education		1,949,000		-		138,720		5 .			
Environmental protection		543,030		3,569		42,220		3 4 3			
Interest on long-term debt		473,569									
Total governmental activities	-	11,965,575		1,004,747		1,607,352		943,911			
Business-type activities:											
Water		1,484,906		1,054,985		-		1,628,978			
Total business-type activities	19. 	1,484,906	8 1955-5 6 View	1,054,985		72		1,628,978			
	\$	13,450,481	\$	2,059,732	\$	1,607,352	\$	2,572,889			
Component unit:											
ABC Board	\$	1,065,975	\$	1,068,010	\$	÷	\$	-			
Total component unit	\$	1,065,975		1,068,010			\$	*			
	Ge	neral revenues:									
		Taxes:									
			levi	ed for general pur	anse	8					
		Local option sa			0000						
		Other taxes and									
				ons not restricted	to si	pecific programs					
		Investment earni			10 5	beenie programs					
		Miscellaneous, ur									
		ansfers	nese	includ							
			rou	enues, special item		ad transfore					
		Change in ne			15, ai	iu transfers					
	Ne	t position-beginr	ing								
		t position-ending									

_	Р	rimary Governme		Component Unit	
	Governmental Activities				Camden County ABC Board
\$	(1,619,018) \$	-	\$	(1,619,018)	
	(2,768,520)	14 14		(2,768,520)	
	(1,270,280)	÷		(1,270,280)	
	444,146	1#		444,146	
	(414,803)	-		(414,803)	
	(1,810,280)	-		(1,810,280)	
	(497,241)	1.		(497,241)	
	(473,569)			(473,569)	
	(8,409,565)			(8,409,565)	
		1,199,057		1,199,057	
		1,199,057		1,199,057	
\$	(8,409,565) \$	1,199,057	\$	(7,210,508)	

7,559,290		7,559,290	-
1,036,294	8	1,036,294	-
1,964,787	÷	1,964,787	-
-	2	<u>2</u>	2
110,160	4,226	114,386	435
	-	*	
 (145,379)	 145,379		-
10,525,152	 149,605	 10,674,757	435
 2,115,587	 1,348,662	3,464,249	2,470
6,121,519	 17,674,541	23,796,060	250,584
\$ 8,237,106	\$ 19,023,203	\$ 27,260,309 \$	253,054

Camden County, North Carolina Balance Sheet Governmental Funds June 30, 2013

		Ма	ior		NonMajor	
ASSETS	General Fund	School Capital Fund	Special Capital Fund	ECO Park Capital Project Fund	Other Governmental Funds	Total Governmental Funds
Cash, including time deposits	\$ 4,894,429	\$ 487,267 \$	2,868,936 \$	- 5	2,060,872 \$	10,311,504
Accounts receivable, net	990,637	56.859	2,000,950 4	925,000	24,790	1,997,286
Due from other funds	1,355,035	50,007	_	725,000	24,750	1,355,035
Total assets	\$ 7,240,101	\$ 544,126 \$	2,868,936 \$	925,000 \$	2,085,662 \$	13,663,825
LIABILITIES AND FUND BALANCES						
Liabilities:						
Accounts payable and accrued						
liabilities	387,519	19	1241	20,294	13,075	420,888
Due to other funds	7.5	12	-	1,003,211	351,824	1,355,035
Unearned revenue		-				5
Total liabilities	387,519			1,023,505	364,899	1,775,923
DEFERRED INFLOWS OF RESOURCES						
Property taxes receivable	502,136	×	0 4 0	12	12,642	514,778
Prepaid taxes	14,032	1		12		14,032
Total deferred inflows of resources	516,168				12,642	528,810
Fund balances:						
Restricted						
Stabilization by State Statute	1,843,536	56,859	((*))	9 1	12,148	1,912,543
Register of Deeds		10 and		2	8,677	8,677
Fire Protection	1070	17	-	15	582,842	582,842
School Capital	2003	487,267	2,868,936		÷)	3,356,203
Committed						
Capital Reserve	-	15	070	15	78	-
Tax Revaluation	2.73		(1 9 1)		569,546	569,546
Economic Development	21 4 3	Ш.	(14)	(98,505)	534,908	436,403
Unassigned	4,492,878	<u> </u>				4,492,878
Total fund balances Total liabilities, deferred inflows of	6,336,414	544,126	2,868,936	(98,505)	1,708,121	11,359,092
resources and fund balances	\$7,240,101	\$ 544,126 \$	2,868,936 \$	925,000 \$	2,085,662	

Amounts reported for governmental activities in the statement of net position (Exhibit 1) are different because:

Liabilities for earned revenues considred deferred inflows of resources in fund statements.		514,778
Other assets are not available to pay for current-period expenditures and therefore are not accrued as income in the funds.		81,570
Capital assets used in governmental activities are not financial resources and therefore are not reported in the funds.		13,417,376
Long-term debt included as net position below (includes the addition of long-term debt and principal payments during the year.)		(17,135,710)
Net position of governmental activities	s	8,237,106

Camden County, North Carolina Statement of Revenues, Expenditures, and Changes in Fund Balance Governmental Funds For the Year Ended June 30, 2013

			Major	Ν	lon Major		
	General Fund	School Capital Fund	Special Capital Fund	ECO Park Capital Project Fund	Other Governmental Funds	Total Governmental Funds	
REVENUES Ad valorem taxes	\$ 6,868,293	s - s		\$ -	\$ 587.184	¢ 7.455.477	
Other taxes and licenses	2,202,047	342,043	267,888	a - :	587,184	\$ 7,455,477 2,966,014	
Unrestricted intergovernmental	62,534	542,045	207,000		154,030	62,534	
Restricted intergovernmental	1,131,932	138,720		943,911	336,800	2,551,363	
Local Contributions	1,131,732	150,720		745,711	550,000	L,331,303	
Permits and fees	754.532	10			7.531	762,063	
Sales and services	90,210				19,287	109,497	
Investment earnings	54,267	10,422	27,359		18,112	110,160	
Miscellaneous	98,913	10,422	21,557	-	11,838	110,751	
Total revenues	11,262,728	491,185	295,247	943,911	1,134,788	14,127,859	
EXPENDITURES							
Current:							
General government	1,774,914	14	463,507	2	4.820	2,243,241	
Public safety	3.091.812			<u>10</u>	220,703	3,312,515	
Environmental protection	502,552	2	120	2	23,218	525,770	
Economic and physical development	637,731		1.00	1,042,416	187,699	1,867,846	
Culture and recreation	1.022.902		59477 89 - 83	-	192,771	1,215,673	
Human services	1,318,208	-		-		1,318,208	
Intergovernmental:	15 10						
Education	1,649,000		2.52	2	300,000	1,949,000	
Debt service:	100000000000000000000000000000000000000						
Principal	1,656,609		(1 7 1)		69,109	1,725,718	
Interest	438,008		1.412		42,888	480,896	
Total expenditures	12,091,736		463,507	1,042,416	1,041,208	14,638,867	
Excess (deficiency) of revenues	30		2p				
over expenditures	(829,008)	491,185	(168,260)	(98,505)	93,580	(511,008)	
OTHER FINANCING SOURCES							
Proceeds of long-term debt	572,000				(1 8 1)	572,000	
Transfers to other funds	(197,045)	(1,251,414)	-	-		(1,448,459)	
Transfers from other funds	1,251,414	<u> </u>		· · · · · ·	51,666	1,303,080	
Total other financing sources and uses	1,626,369	(1,251,414)			51,666	426,621	
Net change in fund balance	797,361	(760,229)	(168,260)	(98,505)	145,246	(84,387)	
Fund balances-beginning	5,539,053	1,304,355	3,037,196	÷	1,562,875	11,443,479	
Fund balances-ending	\$ 6,336,414 \$			\$ (98,505) \$			

Camden County, North Carolina Statement of Revenues, Expenditures, and Changes in Fund Balance Governmental Funds For the Year Ended June 30, 2013

Amounts reported for governmental activities in the statement of activities are different because:	
Net changes in fund balance - total government funds	\$ (84,387)
Governmental funds report capital outlays as expenditures. However, in the Statement of Activities the cost of those assets is allocated over their estimated useful lives and reported as depreciation expense. This is the amount by which capital outlays increases exceeded the book value of capital outlay decreases in fiscal year.	1,010,042
Cost of asset disposed of during the year	(5,132)
Revenues in the statement of activities that do not provide current financial resources are not reported as revenues in the funds. The issuance of long-term debt provides current financial resources to governmental funds, while the repayment of the principal of long-term debt consumes the current financial resources of governmental funds. Neither transaction has any effect on net position. This amount is the net effect of these differences in the treatment of long- term debt and related items.	103,813 1,153,718
Some expenses reported in the Statement of Activities do not require the use of current financial resources and therefore, are not reported as expenditures in governmental funds.	 (62,467)
Total changes in net position of governmental activities	\$ 2,115,587
	\$ 2,115,587

The notes to the financial statements are an integral part of this statement.

Camden County, North Carolina Statement of Revenues, Expenditures, and Changes in Fund Balances -Budget and Actual For the Year Ended June 30, 2013

2.4		Gen	eral	Fund	
	Original Budget	Final Budget		Actual	Variance With Final Positive (Negative)
\$	6828246 \$	6 787 246	\$	6 868 293 \$	81,047
Ψ	2000 0 0 0 0 0 0 0 0 0 0 0 0 0 0 0 0 0				306,447
	물을 통하는 것 모두 것 같아요? 전 물건물건				(3,066
					(150,515)
					68,791
					15,734
					-
	53				24,067
Too	the second se			the second s	24,913
94 <u>-</u>	11,393,228	10,895,310		11,262,728	367,418
	2,156,806	2,212,830		1,774,914	437,916
	3,370,237	3,158,557		3.091.812	66,745
				· 100 · 100	74,982
					103,082
				SX STATES STREET	267,323
					264,441
	000,717	1,207,515		1,022,902	201,111
	1 649 000	1 649 000		1 649 000	25
	1,019,000	1,047,000		1,049,000	-
	1 656 009	1 656 600		1 656 600	85
					10 A
3	12,473,693	and the second se		12,091,736	1,214,489
377	(1.080.465)	(2 410 915	 1	(829.008)	1,581,907
	(1,000)	(2)110)910		(01),000)	1,501,507
	59 7 8	572,000		572,000	10+8
	1,251,414	1,251,414		1,251,414	1.0
	(272,045)	(197,045)	(197,045)	12
	101,096	784,546	102	-	(784,546)
	\$ 	\$ 6,828,246 \$ 1,942,100 53,600 1,778,341 647,941 41,000 72,000 11,393,228 2,156,806 3,370,237 573,145 684,440 1,577,331 368,717 1,649,000 1,656,009 438,008 12,473,693 (1,080,465)	$\begin{array}{c ccccccccccccccccccccccccccccccccccc$	$\begin{array}{c ccccccccccccccccccccccccccccccccccc$	$\begin{array}{c c c c c c c c c c c c c c c c c c c $

		School Capital	Reserve Fund				-	Special Capit	al Re	eserve Fund		
	Original Budget	Final Budget	Actual	Variance With Final Positive (Negative)	-	Original Budget		Final Budget		Actual	1	Variance With Final Positive (Negative)
\$	300,000 200,000	5 - 5 300,000 200,000	342,043 138,720	42,043 (61,280)	\$	200,000 - - -	\$	200,000 - - -	\$	267,888 - - -	\$	67,888 - - -
23	10,000	10,000	10,422	422	5 <u></u>	20,000		20,000	8-2	27,359		7,359
-	510,000	510,000	491,185	(18,815)		220,000		220,000	2	295,247	-	75,247
	•	-	20			615,000		615,000		463,507		151,493
		253) 	56 	6 7 55		*		3 6 0		*		*
	-		27					2		2		5
	-		-	-		•1						-2
	199 #33	3 3	26 20	6		54 <u>1</u> 5		8		5		
	29	8	25	2		51		7		-		73
	-		-					8 <u>-</u>		22		
	2			-		-		-		-		-
-	•		<u> </u>		3. 37. 1	615,000	_	615,000	_	463,507	-	151,493
	510,000	510,000	491,185	(18,815)		(395,000)		(395,000)		(168,260)		226,740
	(1 4)					12		2				-
	(1,511,414)	(1,511,414)	(1,251,414)	(260,000)		-						
1	1,001,414	1,001,414	-	(1,001,414)	73	395,000		395,000	<u>8</u>			(395,000)
	(510,000)	(510,000)	(1,251,414)	(741,414)	10	395,000		395,000	3 	-	-	(395,000)
\$	<u> </u>	<u> </u>	(760,229) \$	(760,229)	\$_		\$	<u> </u>		(168,260)	\$	(168,260)
			1,304,355							3,037,196		
		\$	544,126						\$	2,868,936		

The notes to the financial statements are an integral part of this statement.

Camden County, North Carolina Statement of Fund Net Position Proprietary Fund June 30, 2013

	Major
	Water
	and
Assats	Sewer
Assets	
Current Assets:	
Cash and cash equivalents	\$ 435,005
Grant reveivable	234,050
Accounts receivable, net	174,605
Total Current Assets	843,660
Noncurrent Assets:	
Capital assets:	
Land and non-depreciable assets	1,481,688
Other capital assets, net of depreciation	20,126,501
Capital assets (net)	21,608,189
Total noncurrent assets	21,608,189
Total Assets	22,451,849
Liabilities	
Current Liabilities:	
Accounts payable & accrued liabilities	24,633
Current portion of long-term debt	219,832
Due to other funds	
Total Current Liabilities	244,465
Noncurrent liabilities:	
Compensated absences	31,932
Accrued interest	22,500
Liabilities payable from restricted assets Other postemployment benefits	274,333
General obligation bonds payable	39,111
Total noncurrent liabilities	2,816,305 3,184,181
Total honcurrent natimites	3,104,101
Total Liabilities	3,428,646
Net Position	
Net investment in capital assets	18,572,052
Unrestricted	451,151
Total Net Position	\$19,023,203

Camden County, North Carolina Statement of Revenues and Expenditures and Changes in Fund Net Position Proprietary Fund For The Year Ended June 30, 2013

	Major
	Water
Operating revenues:	
Charges for Services - Water	\$ 914,170
Charges for Services - Sewer	71,273
Hook-up connection fees and taps	30,550
Miscellaneous	38,992
Total Operating Revenues	1,054,985
Dperating expenses:	
Reverse osmosis plant	317,260
Water distribution	330,430
Wastewater operations	205,816
Depreciation	484,081
Total operating expenses	1,337,587
fotal Operating Income (Loss)	(282,602
lonoperating Revenues(Expenses):	
Interest income	4,226
Interest expense	(147,319
Total Nonoperating Revenues	· · · ·
(Expenses)	(143,093
Capital Contributions	1,628,978
Transfers from other funds	145,379
Changes in net position	1,348,662
let Position, beginning	17,674,541
let Position, ending	\$ 19,023,203

Camden County, North Carolina Statement of Cash Flows Proprietary Fund For The Year Ended June 30, 2013

	Major Water	
Cash Flows From Operating Activities:		
Cash Received from Customers/others Cash paid to suppliers for goods and services Cash paid to employees for services Net cash provided by (used for) operating activities	\$ 1,022,384 (490,090) (512,816) 19,478	
Cash Flows from (use by) capital and related financing activities:		
Capital contributions Federal and State grants Principal repayments on long-term debt Proceeds of Notes Payable Increase (decrease) in restricted payables Decrease (increase) in grant receivable Acquisition of capital assets Interest income Interest expense Net cash flows provided (used) by noncapital financing activities	1,628,978 $(3,454,268)$ $2,591,523$ $274,333$ $214,656$ $(1,500,402)$ $4,226$ $(147,319)$ $(388,273)$	2
Cash Flows from (used for) noncapital financing activities:		
Change in due to/froms Transfers in/out (net)	<u> 145,379</u> <u> 145,379</u>	
Net increase (decrease) in cash and cash equivalents	(223,416)	
Cash and cash equivalents, beginning of year Cash and cash equivalents, end of year	\$ 658,421 \$ 435,005	
Reconciliation of Operating Income (Loss) to Net Cash Provided (Used) by Operating Activities:		
Operating Income (Loss) Adjustments to reconcile operating income to net cash provided (used) by operating activities:	\$ (282,602)	
Depreciation expense	484,081	
Changes in Assets and Liabilities: Decrease (increase) in accounts receivable - trade Increase (decrease) in accounts payable & accrued expenses Increase (decrease) in accrued vacation pay Net cash provided (used) by operating activities	(32,601) (150,055) <u>655</u> \$ <u>19,478</u>	

Camden County, North Carolina Statement of Fiduciary Net Position June 30, 2013

Assets	Agency Funds
Cash and cash equivalents	\$8,498
Liabilities and Net Position	
Miscellaneous liabilities	8,498
Due to governmental units	
Total liabilities	8,498
Net Position	\$ -

CAMDEN COUNTY, NORTH CAROLINA NOTES TO THE FINANCIAL STATEMENTS For the Year Ended June 30, 2013

I. Summary of Significant Accounting Policies

The accounting policies of Camden County and its component unit conform to generally accepted accounting principles as applicable to governments. The following is a summary of the more significant accounting policies:

A. Reporting Entity

The County, which is governed by a five-member board of commissioners, is one of the 100 counties established in North Carolina under North Carolina General Statute 153A-10. As required by generally accepted accounting principles, these financial statements present the County and its component units, legally separate entities for which the County is financially accountable. South Camden Water and Sewer District (*the District*) exists to provide and maintain a water system for the County residents within the District. The District is reported as an enterprise fund in the County's financial statements. The Camden County ABC Board (*the Board*), which has a June 30 year-end, is presented as if it is a separate proprietary fund of the County (discrete presentation). The blended presentation methods presents component units as a department or unit of the County, and offers no separate presentation as with the discrete method.

Component Unit	Reporting Method	Criteria for Inclusion	Separate Financial Statemen
South Camden Water and Sewer District	Blended	Under State law [NCGS 162A-89], the County's board of commissioners also serve as the governing board for the District	None issued
Camden County ABC Board	Discrete	The members of the ABC Board's governing board are appointed by the County. The ABC Board is required by State statute to distribute its surpluses to the General Fund of the County	Camden County ABC Board P.O. Box 22 Camden, NC 27921

B. Basis of Presentation - Basis of Accounting

Basis of Presentation, Measurement Focus - Basis of Accounting

Government-wide Statements: The statement of net position and the statement of activities display information about the primary government (the County) and its component unit. These statements include the financial activities of the overall government, except for fiduciary activities. Eliminations have been made to minimize the double counting of internal activities. These statements distinguish between the *governmental* and *business-type activities* of the County. Governmental activities generally are financed through taxes, intergovernmental revenues, and other non-exchange transactions. Business-type activities are financed in whole or in part by fees charged to external parties.

The statement of activities presents a comparison between direct expenses and program revenues for the different businesstype activities of the County and for each function of the County's governmental activities. Direct expenses are those that are specifically associated with a program or function and, therefore, are clearly identifiable to a particular function. Indirect expense allocations that have been made in the funds have been reversed for the statement of activities. Program revenues include (a) fees and charges paid by the recipients of goods or services offered by the programs and (b) grants and contributions that are restricted to meeting the operational or capital requirements of a particular program. Revenues that are not classified as program revenues, including all taxes, are presented as general revenues.

Fund Financial Statements : The fund financial statements provide information about the County's funds, including its fiduciary funds and blended component unit. Separate statements for each fund category – *governmental*, *proprietary*, and *fiduciary* – are presented. The emphasis of fund financial statements is on major governmental and enterprise funds, each displayed in a separate column. All remaining governmental and enterprise funds are aggregated and reported as nonmajor funds.

Proprietary fund operating revenues, such as charges for services, result from exchange transactions associated with the principal activity of the fund. Exchange transactions are those in which each party receives and gives up essentially equal values. Nonoperating revenues, such as subsidies, result from non-exchange transactions. Other non-operating items such as investment earnings are ancillary activities.

The County reports the following major governmental funds:

General Fund - This is the County's primary operating fund. It accounts for all financial resources of the general government, except those required to be accounted for in another fund.

School Capital Fund - This fund is used to account for the school needs.

Special Capital Fund - This fund is used to account for the land acquisitions.

The County reports the following major enterprise fund:

South Camden Water and Sewer District Fund: This fund is used to account for the operations of the water and sewer district within the County.

The County reports the following fund types:

Agency Funds: Agency funds are custodial in nature and do not involve the measurement of operating results. Agency funds are used to account for assets the County holds on behalf of others. The County maintains the following Agency Funds: the Social Services Fund, which accounts for moneys deposited with the Department of Social Services for the benefit of certain individuals; the Nancy M and H. Clay Ferebee III Fund which holds donated by Mr. and Mrs. Ferebee to be used for the restoration of the Camden County Courthouse, the DMV tax fund, and any funds not expended are to be given to the Camden County Board of Education.

C. Measurement Focus, Basis of Accounting

In accordance with North Carolina General Statutes, all funds of the County are maintained during the year on the modified accrual basis of accounting.

Government-wide, Proprietary, and Fiduciary Fund Financial Statements – The government-wide, proprietary, and fiduciary fund financial statements are reported using the economic resources measurement focus, except for agency funds which have no measurement focus. The government-wide, proprietary fund, and fiduciary fund financial statements are reported using the accrual basis of accounting. Revenues are recorded when earned and expenses are recorded at the time liabilities are incurred, regardless of when the related cash flows take place. Non-exchange transactions, in which the County gives (or receives) value without directly receiving (or giving) equal value in exchange, include property taxes, grants, entitlements, and donations. On an accrual basis, revenue from property taxes is recognized in the fiscal year for which the taxes are levied. Revenue from grants, entitlements, and donations is recognized in the fiscal year in which all eligibility requirements have been satisfied.

Amounts reported as program revenues include (1) charges to customers or applicants for goods, services, or privileges provided, (2) operating grants and contributions, and (3) capital grants and contributions, including special assessments. Internally dedicated resources are reported as general revenues rather than as program revenues. Likewise, general revenues include all taxes.

Proprietary funds distinguish operating revenues and expenses from nonoperating items. Operating revenues and expenses generally result from providing services and producing and delivering goods in connection with a proprietary fund's principal ongoing operations. The principal operating revenues of the County enterprise funds are charges to customers for sales and services. The County also recognizes as operating revenue the portion of tap fees intended to recover the cost of connecting new customers to the water and sewer system. Operating expenses for enterprise funds include the cost of sales and services, administrative expenses, and depreciation on capital assets. All revenues and expenses not meeting this definition are reported as nonoperating revenues and expenses.

Governmental Fund Financial Statements – Governmental funds are reported using the current financial resources measurement focus and the modified accrual basis of accounting. Under this method, revenues are recognized when measurable and available.

Expenditures are recorded when the related fund liability is incurred, except for principal and interest on general long-term debt, claims and judgments, and compensated absences, which are recognized as expenditures to the extent they have matured. General capital asset acquisitions are reported as expenditures in governmental funds. Proceeds of general long-term debt and acquisitions under capital leases are reported as other financing sources.

The County considers all revenues available if they are collected within 90 days after year-end, except for property taxes. Ad valorem property taxes are not accrued as a revenue because the amount is not susceptible to accrual. At June 30, taxes receivable are materially past due and are not considered to be an available resource to finance the operations of the current year. Also, as of January 1, 1993, State law altered the procedures for the assessment and collection of property taxes on registered motor vehicles in North Carolina. Effective with this change in the law, Camden County is responsible for billing and collecting the property taxes on all registered motor vehicles on behalf of all municipalities and special tax districts in the County. For registered motor vehicles, property taxes are due the first day of the fourth month after the vehicles are registered. The billed taxes are applicable to the fiscal year in which they became due. Therefore, taxes for vehicles registered from March 2012 through February 2013 apply to the fiscal year ended June 30, 2013. Uncollected taxes that were billed during this period are shown as a receivable on these financial statements and are offset by deferred inflows of resources.

Sales taxes and certain intergovernmental revenues, such as utilities franchise tax, collected and held by the State at year-end on behalf of the County are recognized as revenue. Intergovernmental revenues and sales and services are not susceptible to accrual because generally they are not measurable until received in cash. Expenditure driven grants are recognized as revenue when the qualifying expenditures have been incurred and all other grant requirements have been satisfied.

Under the terms of grant agreements, the County funds certain programs by a combination of specific cost-reimbursement grants, categorical block grants, and general revenues. Thus when program expenses are incurred, there are both restricted and unrestricted net position available to finance the program. It is the County's policy to first apply cost-reimbursement grant resources to such programs, followed by categorical block grants, and then by general revenues.

All governmental and business-type activities and enterprise funds of the County follow FASB Statements and Interpretations issued on or before November 30, 1989, Accounting Principles Board Opinions, and Accounting Research Bulletins, unless those pronouncements conflict with GASB pronouncements.

D. Budgetary Data

The County's budgets are adopted as required by the North Carolina General Statutes. An annual budget is adopted for the General Fund, the School Capital Reserve, Fire Districts, and Special Capital Reserve Fund, and the Enterprise Funds. All annual appropriations lapse at the fiscal year-end. Project ordinances are adopted for Capital Projects Fund and the Enterprise Capital Projects Funds, which are consolidated with the enterprise operating fund for reporting purposes. All budgets are prepared using the modified accrual basis of accounting. Expenditures may not legally exceed appropriations at the functional level for all annually budgeted funds and at the project level for multi-year funds. Amendments are required for revisions that alter total expenditures of any fund or that change functional appropriations by more than \$1,000. The governing board must approve all amendments. During the year, several material amendments to the original budget were necessary. The budget ordinance must be adopted by July 1 of the fiscal year or the governing board must adopt an interim budget that covers that time until the annual ordinance can be adopted.

E. Assets, Liabilities, Deferred Outflow/Inflows of Resources and Fund Equity

1. Deposits and Investments

All deposits of the County and Camden County ABC Board are made in board-designated official depositories and are secured as required by G.S. 159-31. The County and the ABC Board may designate, as an official depository, any bank or savings association whose principal office is located in North Carolina. Also, the County and the ABC Board may establish time deposit accounts such as NOW and SuperNOW accounts, money market accounts, and certificates of deposit.

State Law [G.S. 159-30(c)] authorizes the County and the ABC Board to invest in obligations of the United States or obligations fully guaranteed both as to principal and interest by the United States; obligations of the State of North Carolina; bonds and notes of any North Carolina local government or public authority; obligations of certain non-guaranteed federal agencies; certain high quality issues of commercial paper and bankers' acceptances; and the North Carolina Capital Management Trust (NCCMT).

The County and the ABC Board's investments with a maturity of more than one year at acquisition and non-money market investments are reported at fair values as determined by quoted market prices. The securities of the NCCMT Cash Portfolio, an SEC registered (2a-7) money market mutual fund, are valued at fair value, which is the NCCMT's share price. The NCCMT Term Portfolio's securities are valued at fair value.

The County pools moneys from several funds to facilitate disbursement and investment and to maximize investment income. Therefore, all cash and investments are essentially demand deposits and are considered cash and cash equivalents. The ABC Board considers demand deposits and investments purchased with an original maturity of three months or less, which are not limited as to use, to be cash and cash equivalents.

3. Restricted Assets

Money in the School Capital Projects Fund is classified as restricted assets because its use is restricted per North Carolina General Statue 159-18 through 22.

4. Ad Valorem Taxes Receivable

In accordance with State law [G.S. 105-347 and G.S. 159-13(a)], the County levies ad valorem taxes on property other than motor vehicles on July 1, the beginning of the fiscal year. The taxes are due on September 1 (lien date); however, penalties and interest do not accrue until the following January 6. These taxes are based on the assessed values as of January 1, 2012. As allowed by State law, the County has established a schedule of discounts that apply to taxes, which are paid prior to the due date. In the County's General Fund, ad valorem tax revenues are reported net of such discounts.

5. Allowance for Doubtful Accounts

All receivables that historically experience uncollectible accounts are shown net of an allowance for doubtful accounts. This amount is estimated by analyzing the percentage of receivables that were written off in prior years.

6. Inventories and Prepaid Items

The inventories of the ABC Board are valued at cost (first-in, first-out), which approximates market. The inventory of the ABC Board consists of materials and supplies held for consumption or resale. The cost of the inventory carried by the ABC Board is recorded as an expense as it is consumed or sold.

Certain payments to vendors reflect costs applicable to future accounting periods and are recorded as prepaid items in both government-wide and fund financial statements.

7. <u>Capital Assets</u>

Purchased or constructed capital assets are reported at cost or estimated historical cost. Donated capital assets are recorded at their estimated fair value at the date of donation. Minimum capitalization cost is \$3,000 for all capital assets. The costs of normal maintenance and repairs that do not add to the value of the asset or materially extend assets' lives are not capitalized.

The County holds title to certain Camden County Board of Education properties that have not been included in the County's capital assets. The properties have been deeded to the County to permit installment purchase financing of acquisition and construction costs and to permit the County to receive refunds of sales tax paid for construction costs. Agreements between the County and the Board of Education give the Board of Education full use of the facilities, full responsibility for maintenance of the facilities, and provide that the County will convey title to the property back to the Board of Education, once all restrictions of the financing agreements and all sales tax reimbursement requirements have been met. The properties are reflected as capital assets in the financial statements of the Camden County Board of Education.

62

Capital assets of the County are depreciated on a straight-line basis over the following estimated useful lives:

Asset Class	Years
Buildings	30
Improvements	25
Plant and Distribution	40
Furniture and equipment	10
Vehicles	5-10
Computer equipment	10

Capital assets of the ABC Board are depreciated over their useful lives on a straight-line basis as follows:

Asset Class	Years
Buildings	25
Furniture & Equipment	5-10

8. Deferred outflows/inflows of resources

In addition to assets, the statement of financial position will sometimes report a separate section for deferred outflow of resources. This separate financial statement element, *Deferred Outflows of Resources*, represents a consumption of net position that applies to a future period and so will not be recognized as an expense or expenditure until then. The County does not have any items that meets this criterion.

In addition to liabilities, the statement of financial position can also report a separate section for deferred inflows of resources. This separate financial statement element, *Deferred Inflows of Resources*, represents an acquisition of net position that applies to a future period and so will not be recognized as revenue until then. The County has only one item that meet the criterion for this category - prepaid taxes.

8. Long-term Obligations

In the government-wide financial statements and in the proprietary fund types in the fund financial statements, long-term debt and other long-term obligations are reported as liabilities in the applicable governmental activities, business-type activities, or proprietary fund type statement of net position.

In the fund financial statements for governmental fund types, the face amount of debt issued is reported as an other financing source.

9. Compensated Absences

The vacation policies of the County, and the ABC Board, generally provides for the accumulation of up to 360 hours earned vacation leave with such leave being fully vested when earned. For the County's government-wide and proprietary funds, and the ABC Board, an expense and a liability for compensated absences and the salary-related payments are recorded as leave as earned.

The sick leave policies of the County and the ABC Board provide for an unlimited accumulation of earned sick leave. Sick leave does not vest, but any unused sick leave accumulated at the time of retirement may be used in the determination of length of service for retirement benefit purposes. Since none of the entities have any obligation for the accumulated sick leave until it is taken, no accrual for sick leave have been made by the County or its component unit.

10. Net Position/Fund Balances

Net Position

Net position in government-wide and proprietary fund financial statements are classified as net investment in capital assets; restricted; and unrestricted. Restricted net position represent constraints on resources that are either a) externally imposed by creditors, grantors, contributors, or laws or regulations of other governments or b) imposed by law through state statute.

Fund Balances

In the governmental fund financial statements, fund balance is composed of five classifications designed to disclose the hierarchy of constraints placed on how fund balance can be spent.

The governmental fund types classify fund balances as follows:

Nondespensable Fund Balance - This classification includes amounts that cannot be spent because they are wither (a) not in spendable form or (b) legally or contractually required to be maintained intact.

Restricted Fund Balance – This classification includes amounts that are restricted to specific purposes externally imposed by creditors or imposed by law.

Restricted for Stabilization by State statute - portion of fund balance that is restricted by State Statute [G.S. 159-8(a)]

Restricted for School Capital- portion of fund balance that can only be used for School Capital per G.S. 159-18-22.

Committed Fund Balance – portion of fund balance that can only be used for specific purposes imposed by majority vote by quorum of Camden County's governing body (highest level of decision-making authority). Any changes or removal of specific purpose requires majority action by the governing body.

Committed for Tax Revaluation- portion of fund balance that can only be used for Tax Revaluation.

Assigned Fund Balance - portion of fund balance that the County intends to use for specific purposes.

Unassigned Fund Balance - the portion of fund balance that has not been restricted, committed, or assigned to specific purposes or other funds.

Camden County has also adopted a minimum fund balance policy for the general fund which instructs management to conduct the business of the County in such a manner that available fund balance is at least equal to or greater than 20% of budgeted expenditures. Any portion of the general fund balance in excess of 20% of budgeted expenditures may be appropriated for one-time expenditures and may not be used for any purpose that would obligate the County in a future budget.

The County of Camden has a revenue spending policy that provides guidance for programs with multiple revenue sources. The Finance Officer will use resources in the following hierarchy: bond proceeds, federal funds, State funds, local non-county funds, county funds. For purposes of fund balance classification expenditures are to be spent from restricted fund balance first, followed in-order by committed fund balance, assigned fund balance and lastly unassigned fund balance. The Finance Officer has the authority to deviate from this policy if it is in the best interest of the County.

Reconciliation of Government-wide & Fund Financial Statements

1. Explanation of certain differences between the governmental fund balance sheet and the government-wide statement of net assets

The governmental fund balance sheet includes a reconciliation between fund balance-total governmental funds and net position-governmental activities as reported in the government-wide statement of net position. The net adjustment of \$(3,121,986) consists of the following elements as follows:
Description
Amount

Capital assets used in governmental activities are not financial resources and therefore not		
reported in the funds (total capital assets on government-wide statement in governmental activities column)	\$	18,675,742
Less accumulated depreciation		(5,258,366)
Net capital assets		13,417,376
Liabilities for deferred inflows of resources reported in the fund statements but not the government-wide		514.778
Accrued interest receivable less the amount claimed as unearned revenue in the government wide statements as these funds are unavailable in the fund statements	2	
Other assets not available for current expenditures		81,570

Liabilities that, because they are not due and payable in the current period, do not require current resources to pay and are therefore not recorded in the fund statements:

(16,588,348)
(99,713)
(240,656)
(206,993)
\$ (3,121,986)

2. Explanation of certain differences between the governmental fund statement of revenues, expenditures, and changes in fund balance and the government-wide statement of activities.

The governmental fund statement of revenues, expenditures, and changes in fund balances includes a reconciliation between net changes in fund balances-total governmental funds and changes in net assets of governmental activities as reported in the government-wide statement of activities. There are several elements of that total adjustment of \$2,199,974 as follows:

Description	 Amount
Capital outlay expenditures recorded in the fund statements but capitalized as assets in the Statement of Activities	\$ 1,527,257
Depreciation expense, the allocation of those assets over their useful lives, that is recorded on the Statement of Activities but not in the fund statements	(517,215)
Cost of asset disposed of during the year	(5,132)
Principal payments on debt owed are recorded as a use of funds on the fund statements but again affect only the statement of net position in the government-wide statements	1,725,718
New debt issued during the year is recorded as a source of funds on the fund statements; it has no effect on the statement of activities - it affects only the government-wide statement of net position	(572,000)
Revenues in the statement of activities that do not provide current financial resources are not reported as revenues in fund statements Increase/Decrease in deferred inflows of resources- taxes receivable- at year end	103,813
Expenses reported in the Statement of Activities that do not require the use of current resources to pay are not recorded as expenditures in the fund statements. This includes accrued interest payable, compensated absences and OPEB.	(62,467)
Total adjustment	\$ 2,199,974

II. Stewardship, Compliance, and Accountability

A. Significant Violations of Finance-Related Legal and Contractual Provisions

Noncompliance with North Carolina General Statutes

None.

B. Deficit Fund Balance or Net Position of Individual Funds

The ECO Park and Scattered Housing Capital Project Funds have deficit fund balances due to timing issues related to grant income.

C. Excess of Expenditures over Appropriations

None.

- III. Detail Notes on All Funds
 - A. <u>Assets</u>
 - 1. Deposits

All of the County's and the ABC Board's deposits are either insured or collateralized by using one of two methods. Under the Dedicated Method, all deposits exceeding the federal depository insurance coverage level are collateralized with securities held by the County's or the ABC Board's agents in these units' names. Under the Pooling Method, which is a collateral pool, all uninsured deposits are collateralized with securities held by the State Treasurer's agent in the name of the State Treasurer. Since the State Treasurer is acting in a fiduciary capacity for the County and the ABC Board, these deposits are considered to be held by their agent in the entities' name. The amount of the pledged collateral is based on an approved averaging method for non-interest bearing deposits and the actual current balance for interest-bearing deposits. Depositories using the Pooling Method report to the State Treasurer the adequacy of their pooled collateral covering uninsured deposits. The State Treasurer does not confirm this information with the County or the ABC Board, or with the escrow agent. Because of the inability to measure the exact amount of collateral pledged for the County, or the ABC Board under the Pooling Method, the potential exists for the under collateralization, and this risk may increase in periods of high cash flows. However, the State Treasurer of North Carolina enforces strict standards of financial stability for each depository that collateralizes public deposits under the Pooling Method.

The State Treasurer enforces standards of minimum capitalization for all pooling method financial institutions. The County relies on the State Treasurer to monitor those financial institutions. The County analyzes the financial soundness of any other financial institution used by the County. The County complies with the provisions of G.S. 159-31 when designating official depositories and verifying that deposits are properly secured. The ABC Board has no formal policy regarding custodial credit risk for deposits.

At June 30, 2013, the County's deposits had a carrying amount of \$10,678,057 and a bank balance of \$10,834,599. Of the bank balance, \$1,376,577 was covered by federal depository insurance, the remainder was covered by the pooling method.

At June 30, 2013, Camden County had \$8,498 of cash in the fiduciary fund.

At June 30, 2013. Camden County had \$480 of cash on hand.

At June 30, 2013, the carrying amount of deposits for Camden County ABC Board was \$77,738. All of these amounts were covered by federal depository insurance.

2. Investments

As of June 30, 2013, the County's investments consisted of \$67,972 in the North Carolina Capital Management Trust's Cash Portfolio which carried a credit rating of AAAm by Standard and Poor's. The County has no formal policy on credit risk. The ABC Board held no investments at June 30, 2013.

3. Property Tax - Use-Value Assessment on Certain Lands

In accordance with the general statutes, agriculture, horticulture, and forestland may be taxed by the County at the presentuse value as opposed to market value. When the property loses its eligibility for use-value taxation, the property tax is recomputed at market value for the current year and the two preceding fiscal years, along with the accrued interest from the original due date. This tax is immediately due and payable. The following are property taxes that could become due if presentuse value eligibility is lost. These amounts have not been recorded in the financial statements.

Year Levied	Tax	Interest	Total
2010	1,294,878	307,534	1,602,412
2011	1,312,918	193,655	1,506,573
2012	1,325,695	-	1,325,695
Total	\$ 3,933,491	\$ 501,189	\$ 4,434,680

4. Receivables

Receivables at the government-wide level at June 30, 2013 were as follows:

	 Accounts	Taxes & Related Accrued Interest	 ue From Other vernments	Total
Governmental Activities:				
General	\$ 455,676	\$ 707,886	\$ 32,825	\$ 1,196,387
Other Governmental	994,007	12,462		1,006,469
Total Receivables	1,449,683	720,348	22	2,170,031
Allowance for Doubtful Accounts	=;	(124,000)		(124,000)
Total Governmental Activities	\$ 1,449,683	\$ 596,348	\$ 32,825	\$ 2,078,856
Business-Type Activities:				
Water/Sewer receivables	\$ 452,867	\$ -	\$ -	\$ 452,867
Allowance for Doubtful Accounts	 (44,212)	-		 (44,212)
Total Business-Type Activities	\$ 408,655	\$ -	\$ - 6	\$ 408,655

5. Capital Assets

Primary Government

Capital asset activity for the year ended June 30, 2013, was as follows:

	Beginning Balances July 1, 2012	Increases	Decreases	Ending Balances June 30, 2013
Governmental Activities:	19 80 - 1989 - 1			
Capital assets not being depreciated:				
Land	\$ 4,785,809	\$ -	\$ -	\$ 4,785,809
Construction in Progress	1,042,654	1,060,720	(967,534)	1,135,840
Total capital assets not being depreciated	5,828,463	1,060,720	(967,534)	5,921,649
Capital assets being depreciated:				
Buildings	4,721,630	990,845	-	5,712,475
Other improvements	2,838,390	268,441	1.00	3,106,831
Equipment	1,344,466	101,389	0.72	1,445,855
Vehicles and motor equipment	2,458,148	73,394	(42,610)	2,488,932
Total capital assets being depreciated	11,362,634	1,434,069	(42,610)	12,754,093
Less accumulated depreciation for:				
Buildings	1,400,090	193,742		1,593,832
Other improvements	741,719	99,547	9 <u>0</u> 0	841,266
Equipment	811,628	72,042	(2)	883,670
Vehicles and motor equipment	1,825,193	151,884	(37,478)	1,939,599
Total accumulated depreciation	4,778,630	517,215	(37,478)	5,258,367
Total capital assets being depreciated, net	6,584,004			7,495,727
Governmental activity capital assets, net	\$ 12,412,467		3	\$ 13,417,376

Depreciation expense was charged to functions/programs of the primary government as follows:

Total Depreciation Expense	\$	517,215
Total Domussistian Frances	<i>d</i>	
Cultural and Recreational		75,175
Human Services		44,936
Economic and Physical Development		3,757
Environmental Protection		11,221
Public Safety		219,150
General government	\$	162,976

		Beginning Balances		Increases	Dec	reases		Ending Balances
Business-type Activities		Dalances		mereases	Dec	reases	_	Dalalices
Water & Sewer District								
Capital assets not being depreciated:								
Land	\$	718.380	\$	10 <u>1</u> 10	\$	-	\$	718,380
Construction in progress		1,898,740	at ()	641,619	(1.3	777,051)	æ	763,308
Total capital assets not being depreciated		2,617,120		641,619		777,051)	-	1,481,688
Capital assets being depreciated:			-	011,017	(-//	(1),001)		1,101,000
Plant and distribution systems	2	21,263,503		2,629,350				23,892,853
Furniture and equipment		75,458		121		120		75,458
Vehicles and motor equipment		143,936		6,484		-		150,420
Total capital assets being depreciated	- 2	21,482,897		2,635,834				24,118,731
Less accumulated depreciation for:								
Plant and distribution systems		3,363,629		470,123		-		3,833,752
Furniture and equipment		51,108		4,822		142		55,930
Vehicles and motor equipment		93,412		9,136				102,548
Total accumulated depreciation		3,508,149		484,081				3,992,230
Total capital assets being depreciated, net	1	17,974,748						20,126,501
Total Water and Sewer Fund District, Net		20,591,868				3	\$	
Discretely presented component unit ABC Board:								
Land	\$	25,405						
Buildings		161,798						
Equipment		43,253						
Less A/D		(134,966)						
Less A/D								

B. Liabilities

1. Payables

Payables at the government-wide level at June 30, 2013, were as follows:

	Accrued Vendors Interest Total							
Governmental Activities	\$	420,888	\$	99,713	\$	520,601		
Business-type Activities	\$	298,966	\$	22,500	\$	321,466		

2. Pension Plan and Other Post Employment Obligations

a. Local Governmental Employees' Retirement System

<u>Plan Description</u> - Camden County and the ABC Board contribute to the statewide Local Government Employees' Retirement System (LGERS), a cost-sharing multiple-employer defined pension plan administered by the State of North Carolina. LGERS's provides retirement and disability benefits to plan members and beneficiaries. Article 3 of G.S. Chapter 128 assigns the authority to establish and amend benefit provisions to the North Carolina General Assembly. The Local Governmental Employees' Retirement System is included in the Comprehensive Annual Financial Report (CAFR) for the State of North Carolina. The State's CAFR includes financial statements and required supplementary information for LGERS. That report may be obtained by writing to the Office of the State Controller, 1410 Mail Service Center, Raleigh, North Carolina 27699-1410, or by calling (919) 981-5454.

<u>Funding Police</u> - Plan members are required to contribute six percent of their annual covered salary to the System. The County and the ABC Board are required to contribute at an actuarially determined rate. For the County, the current rate for employees not engaged in law enforcement and for law enforcement officers is 6.74% and 6.77%, respectively, of annual covered payroll. The ABC Board is required to contribute at an actuarially determined rate. The contribution requirements of members and of Camden County and the ABC Board are established and may be amended by the North Carolina General Assembly. The County's contributions to LGERS for the years ended June 30, 2013, 2012, and 2011 were \$191,530, \$182,487, and \$166,692, respectively. The ABC Board's contributions to LGERS for the years ended June 30, 2013, 2012, and 2011 were \$2,574, \$2,650, and \$2,438, respectively. The contributions made by the County and the ABC Board equaled the required contributions for each year.

b. Law Enforcement Officers Special Separation Allowance

(1) <u>Plan Description</u> - Camden County administers a public employee retirement system (the "Separation Allowance"), a singleemployer defined benefit pension plan that provides retirement benefits to the County's qualified sworn law enforcement officers. The Separation allowance is equal to .85 percent of the annual equivalent of the base rate of compensation most recently applicable to the officer for each year of creditable service. The retirement benefits are not subject to any increases in salary or retirement allowances that may be authorized by the General Assembly. Article 12D of G.S. Chapter 143 assigns the authority to establish and amend benefit provisions to the North Carolina General Assembly.

All full-time County law enforcement officers are covered by the Separation Allowance. At the December 31, 2012, the Separation Allowance's membership consisted of:

Retirees Receiving Benefits	
Terminated Plan Members Entitled to,	
But Not Yet Receiving Benefits	
Active Plan Members	15
Total	15

A separate report was not issued for the plan.

(2) Summary of Significant Accounting Policies

Basis of Accounting - The County has chosen to fund the Separation Allowance on a pay as you go basis. Pension expenditures are made from the General Fund, which is maintained on the modified accrual basis of accounting.

<u>Method Used to Value Investments</u> - No funds are set aside to pay benefits and administration costs. These expenditures are paid as they come due. No liability is reported on the Statement of Net Assets due to the amount not being material.

(3) Contributions

The County is required by article 12D of G.S. Chapter 143 to provide these retirement benefits and has chosen to fund the benefit payments on a pay as you go basis through appropriations made in the General Fund operating budget. The County's obligation to contribute to this plan is established and may be amended by the North Carolina General Assembly. There were no contributions made by employees.

70

c. Supplemental Retirement Income Plan for Law Enforcement Officers

<u>Plan Description</u> - The County contributes to the Supplemental Retirement Income Plan (Plan), a defined contribution pension plan administered by the Department of the State Treasurer and a Board of Trustees. The Plan provides retirement benefits to law enforcement officers employed by the County. Article 5 of G.S. Chapter 135 assigns the authority to establish and amend benefit provisions to the North Carolina General Assembly. The State's CAFR includes the pension trust fund financial statements for the Internal Revenue Code Section 401(k) plan that includes the Supplemental Retirement Income Plan for Law Enforcement Officers. That report may be obtained by writing to the Office of the State Controller, 1410 Mail Service Center, Raleigh, North Carolina 27699-1410, or by calling (919) 981-5454.

Funding Policy - Article 12E of G.S. Chapter 143 requires the County to contribute each month an amount equal to five percent of each officer's salary, and all amounts contributed are vested immediately. Also, the law enforcement officers may make voluntary contributions to the plan. Contributions for the year ended June 30, 2013 were \$200,095, which consisted of \$142,501 from the County and \$57,594 from the law enforcement officers.

d. Register of Deeds' Supplemental Pension Fund

Plan Description - Camden County also contributes to the Register of Deeds' Supplemental Pension Fund (Fund), a noncontributory, defined contribution plan administered by the North Carolina Department of State Treasurer. The Fund provides supplemental pension benefits to any eligible county register of deeds that is retired under the Local Government Employees' Retirement System (LGERS) or an equivalent locally sponsored plan. Article 3 of G.S. Chapter 161 assigns the authority to establish and amend benefit provisions to the North Carolina General Assembly. The Register of Deeds' Supplemental Pension Fund is included in the Comprehensive Annual Financial Report (CAFR) for the State of North Carolina. The State's CAFR includes financial statements and required supplementary information for the Register of Deeds' Supplemental Pension Fund. That report may be obtained by writing to the Office of the State Controller, 1410 Mail Service Center, Raleigh, North Carolina 27699-1410, or by calling (919) 981-5454.

Funding Policy - On a monthly basis, the County remits to the Department of State Treasurer an amount equal to one and onehalf percent (1.5%) of the monthly receipts collected pursuant to Article 1 of G.S. 161. Immediately following January 1 of each year, the Department of State Treasurer divides ninety-three percent (93%) of the amount in the Fund at the end of the preceding calendar year into equal shares to be disbursed as monthly benefits. The remaining seven percent (7%) of the Fund's assets may be used by the State Treasurer in administering the Fund. For the fiscal year ended June 30, 2013, the County's required and actual contributions were \$1,060.

e. Other Post Employment Benefits

Healthcare Benefits

<u>Plan Description</u> - Under the terms of the County resolution, the County administers a single-employer defined benefit Healthcare Benefits Plan (the HCB Plan). As of July 1, 2006, this plan provides postemployment healthcare benefits to retirees of the County, provided they participate in the North Carolina Local Governmental Employees' Retirement System (System) and have at least twenty years of creditable service with the County. The County pays the full cost of coverage for these benefits through private insurers. The County Board may amend the benefit provisions. A separate report was not issued for the plan.

Membership of the HCB Plan consisted of the following at December 31, 2012, the date of latest actuarial valuation:

	General Employees	Law Enforcement Officers
Retirees and dependents receiving benefits	-	-
Terminated plan members entitled to but not yet receiving benefits	3143	1940
Active plan members	52	15
Total	52	15

<u>Funding Policy</u> - The County pays the full cost of coverage for the healthcare benefits paid to qualified retirees under a County resolution that can be amended by the County Board. The County has chosen to fund the healthcare benefits on a pay as you go basis.

The current ARC rate is 2.95% of annual covered payroll. For the current year, the County contributed \$0. The County obtains healthcare coverage through private insurers. There were no contributions made by employees. The County's obligation to contribute to HCB Plan is established and may be amended by the County Board.

Summary of Significant Accounting Policies. Postemployment expenditures are made from the General Fund, which is maintained on the modified accrual basis of accounting. No funds are set aside to pay benefits and administration costs. These expenditures are paid as they come due.

Annual OPEB Cost and Net OPEB Obligation. The County's annual other postemployment benefit (OPEB) cost (expense) is calculated based on the *annual required contribution of the employer* (ARC), an amount actuarially determined in accordance with the parameters of GASB Statement 45. The ARC represents a level of funding that, if paid on an ongoing basis is projected to cover normal cost each year and amortize any unfunded actuarial liabilities (or funding excess) over a period not to exceed thirty years. The following table shows the components of the County's annual OPEB cost for the year, the amount actually contributed to the plan, and changes on the County's net OPEB obligation for the healthcare benefits:

Annual required contribution	\$	70,190
Interest on net OPEB obligation		5,556
Adjustment to annual required contribution		(5,308)
Annual OPEB cost (expense)		70,438
Contributions made		
Increase (decrease) in net OPEB obligation	Render son the	70,438
Net OPEB obligation, beginning of year		209,338
Net OPEB obligation, end of year	\$	279,776
	63 100 100 100	

The County's annual OPEB cost, the percentage of annual OPEB cost contributed to the plan, and the net OPEB obligation for June 30, 2013 were as follows:

Funded Status and Funding Progress. As of June 30, 2013 the plan was not funded. The actuarial accrued liability for benefits and, thus, the unfunded actuarial liability (UAAL) was \$636,078. The covered payroll (annual payroll of active employees covered by the plan) was \$2,788,528, and the ratio of UAAL to the covered payroll was 22.81%. Actuarial valuations of an ongoing plan involve estimates of the value of reported amounts and assumptions about the probability of occurrence of events far into the future. Examples include assumptions about future employment, mortality, and healthcare trends. Amounts determined regarding the funded status of the plan and the annual required contributions of the employer are subject to continual revision as actual results are compared with past expectations and new estimates are made about the future. The schedule of funding progress, presented as required supplementary information following the notes to the financial statements, presents multiyear trend information about whether the actuarial value of plan assets is increasing or decreasing over time relative to the actuarial accrued liabilities for benefits.

For Year Ended June 30	Annual PEB Cost	Percentage of Annual OPEB Cost Contributed	let OPEB bligation
2011	\$ 70,812	0.00%	\$ 138,900
2012	\$ 70,438	0.00%	\$ 209,338
2013	\$ 70,438	0.00%	\$ 279,776

Actuarial Methods and Assumptions. Projections of benefits for financial reporting purposes are based on the substantive plan (the plan as understood by the employer and the plan members) and include the types of benefits provided at the time of each valuation and the historical pattern of sharing of benefit costs between the employer and plan members to that point. The actuarial methods and assumptions used include techniques that are designed to reduce the effects of short-term volatility in actuarial accrued liabilities and the actuarial value assets, consistent with the long-term perspective of the calculations.

In the December 31, 2012 actuarial valuation, the projected unit credit actuarial cost method was used. The actuarial assumptions included a 4.0% investment rate of return (net of administrative expenses), which is the expected long-term investment returns on the employer's own investments calculated based on the funded level of the plan at the valuation date, and an annual medical cost trend increase of 9.50% to 5.00% annually. The investment rate included a 3.00% inflation assumption. The actuarial value of assets, if any, was determined using techniques that spread the effects of short-term volatility in the market value of investments over a five year period. The UAAL is being amortized as a level percentage of projected payroll on an open basis. The remaining amortization period at June 30, 2013, was 30 years.

f. Other Employment Benefits

The County has elected to provide death benefits to employees through the Death Benefit Plan for members of the Local Governmental Employees' Retirement System (Death Benefit Plan), a multiple-employer, State-administered, cost-sharing plan funded on a one-year term cost basis. The beneficiaries of those employees who die in active service after one year of contributing membership in the System, or who die within 180 days after retirement or termination of service and have at least one year of contributing membership service in the System at the time of death are eligible for death benefits. Lump sum death benefit payments to beneficiaries are equal to the employee's twelve highest months salary in a row during the twenty-four months prior to the employee's death, but the benefit may not be less than \$25,000 and will not exceed \$50,000. All death benefit payments are made from the Death Benefit Plan. The County has no liability beyond the payment of monthly contributions. Contributions are determined as a percentage of monthly payroll, based upon rates established annually by the State. The contributions to the Death Benefit Plan cannot be separated between the post-employment benefit amount and the other benefit amount. The County considers these contributions to be immaterial.

3. Deferred Inflows of Resources

The balance in deferred or inflows of resources at year-end is composed of the following elements:

	available evenue	nearned Revenue
Prepaid taxes not yet earned (General)	\$ 123	\$ 14,032
Taxes receivable, net (General), less penalities	502,136	1941
Taxes receivable, net (Special Revenue)	12,642	1.000
Total	\$ 514,778	\$ 14,032

4. Risk Management

The County is exposed to various risks of loss related to torts; theft of, damage to, and destruction of assets; errors and omissions, injuries to employees; and natural disasters. The County participates in three self-funded risk financing pools administered by the North Carolina Association of County Commissioners. Through these pools, the County obtains property coverage equal to replacement cost values of owned property subject to a limit of \$125.5 million for any one occurrence, general, auto, professional and employment practices liability coverage of \$2 million per occurrence, auto physical damage coverage for owned autos, at actual cash value, crime coverage of \$250,000 per occurrence, workers' compensation coverage up to the statutory limits and health and dental insurance for County employees. The pools are audited annually by Certified Public Accountants, and the audited financial statements are available to the County upon request. Two of the pools are reinsured through a multi-state public entity captive for single occurrence losses in excess of \$500,000 up to a \$2 million limit for liability coverage, \$600,000 of aggregate annual losses in excess of \$50,000 per occurrence for property, auto physical damage and crime coverage, and single occurrence losses of \$350,000 for workers' compensation. For health and dental insurance, the County is insured through Blue Cross Blue Shield of North Carolina, a private insurance company.

The County carries flood insurance on the renovated courthouse. Other buildings are not insured for flood.

In accordance with G.S. 159-29, the County's employees that have access to \$100 or more at any given time of the County's funds are performance bonded through a commercial surety bond. The Finance Director is bonded for \$650,000, the tax collector is bonded for \$50,000 and the sheriff is bonded for \$25,000. The remaining employees that have access to funds are bonded under a blanket bond for \$15,000.

There have been no significant reductions in insurance coverage from the previous year and no claims have been made in the past three years.

Camden County ABC Board is exposed to various risks of loss related to torts; theft of, damage to, and destruction of assets; errors and omissions; and natural disasters. The Board has commercial property, general liability, auto liability, workers' compensation, and employee health coverage. The Board does have liquor legal liability coverage. In accordance with G.S. 18B-803, the ABC Board's employees that have access to the Board's funds are performance bonded through a commercial surety bond. Employees are bonded under an employment practices bond for up to \$5,000 per claim. There have been no significant reductions in insurance coverage in the prior year and settled claims have not exceeded coverage in any of the past three fiscal years.

5. Contingent Liabilities

At June 30, 2013, they County was a defendant to various lawsuits. In the opinion of the County's management and the County attorney, the ultimate effect of these legal matters will not have a material adverse effect on the County's financial position.

6. Long-Term Obligations

a. Installment Purchases

As authorized by State law [G.S. 160A-20 and 153A-158.1], the County has financed various property acquisitions for use by Camden County Board of Education by installment purchase. The installment purchases were issued pursuant to a deed of trust that requires that legal title remain with the County as long as the debt is outstanding. The County has entered into a lease with Camden County Board of Education that transfers the right and responsibilities for maintenance and insurance of the property to the Board of Education. The lease calls for nominal annual lease payments and also contains a bargain purchase option. The lease term is the same as that of the installment purchase obligation. Due to the economic substance of the transaction, the capital assets associated with the installment purchase obligation are recorded by the Board of Education. These loans are included in the loans described below.

The installment purchases of the County, including the Qualified Zone Academy Bonds, are outlined below:

\$10,106,075 loan from Bank of America, N.A. (QZAB) for renovation and modernization of Camden High School and Camden Middle School. The note is secured by a deed of trust on the two schools and calls for annual payments of \$544,605 and no interest is charged. Matures in 2024.

\$ 3,570,815

\$1,000,000 loan from Bank of America, N.A. for renovation and modernization of Camden High School and Camden Middle School. The note is secured by a deed of trust on the two schools and calls for an annual payments of \$50,000 plus 4.4%. This note was paid off and refinanced with a principal amount of \$572,000 and calls for annual payments of \$52,000 plus interest at 2.29%. Matures in 2024. 521,504 \$2,000,000 loan from Bank of America, N.A. (QZAB) for renovation and modernization of Camden High School and Camden Middle School. The note is secured by a deed of trust on the two schools and calls for annual payments of \$112,334 and no interest is charged. Matures in 2023. 988,994 \$264,000 loan from Rural Housing Service to finance courthouse renovations. The loan is secured by the courthouse. The note calls for annual payments of \$20,297 including interest at 4.5%. Matures in 2026. 196,503 \$61,500 loan from BB&T for the purchase of imaging equipment. The loan is secured by the equipment. The note calls for annual payments of \$12,300 for 5 years including interest at 3.82%. Loan was paid off during year. \$453,000 loan from BB&T for the re-finance of a two pumper trucks. The loan calls for annual payments of \$48,072 including interest at 2.09%. Matures in 2021. 291,753 \$725,000 loan from BB&T dated August 16, 2010 for the construction of a Fire Station Building. The loan calls for annual payments of \$36,250 plus interest at 3.89%. Matures in 2027. 652,500 \$1,350,000 loan from Thomas M. Noblitt for the purchase of land. The loan is secured with the property. The loan calls for annual payments of \$150,000 for 9 years. There is no interest stated in the loan. Matures in 2018. 750,000 \$600,000 loan from Morrisete for the purchase of land. The loan is secured with the property. The loan calls for annual payments of \$100,00 for 6 years. There is no interest stated in the loan. Matures in 2015. 200,000 \$10,000,000 loan from US Department of Agriculture for the construction of an intermediate school. The note calls for annual payments of \$520,000 for 40 years which includes interest at 4.125%. Matures in 2049. 9,416,279 \$ 16,588,348

b. General Obligation Indebtedness

All general obligation bonds serviced by the County's general fund are collateralized by the full faith, credit, and taxing power of the County. South Camden Water and Sewer District issues general obligation bonds to provide funds for the acquisition and construction of major water and sewer capital improvements. These bonds, which are recorded in the Water District Fund, are collateralized by the full faith, credit, and taxing power of the District. Principal and interest payments are appropriated when due.

The County's general obligation bonds are payable at June 30, 2013, are comprised of the following individual issues:

Serviced by South Camden Water and Sewer District: General obligation bonds serviced by the District:

\$1,600,000 - 1996 Water District bonds with annual installments of \$17,000 to \$66,000 through June 1, 2036; interest at 4.875%. These Bonds were refinanced during the year with a prinicpal amount of \$1,274,000 with annual installments of \$99,493 plus interest at 3.89%.
 \$1,239,490

Other Loans:

Drinking Water State Revolving Loan: A loan of \$813,581 calling for 20 annual principal payments of \$40,679 plus interest at 2.87% (payable semiannually). This Note was refinanced during the year with a principal amount of \$406,791 with varying annual installments plus interest at 2.19%.

366,111

74

State DWSRF Revolving Loan: A loan of \$1,367,122 calling for 20 annual principal payments of \$68,356 plus interest at 2.50%. At year end \$1,307,360 has been drawn down on the loan amount. This associated project was completed during the year and half of the outstanding principal was forgiven. The new payments will be for 20 years at \$32,684 with no stated interest rate.

State Clean Water Bond Loan: A loan of \$1,922,657 calling for 19 annual principal payments of \$101,192 plus interest at 4.02%. This Note was refinanced during the year with a principal amount of \$910,732 with varying annual installments plus interest at 2.09%.

Total

Annual debt service requirements to maturity for the County's and District's general obligation bonds and loans are as follows:

	Govern	me	ntal		Busine	ss T	ype	
Year Ending	Activ	s		Activities				
June 30,	Principal		Interest	-	Principal		Interest	
2014	1,177,509		441,333		219,832		73,154	
2015	1,184,271		431,321		221,594		68,385	
2016	1,091,295		421,693		223,423		63,551	
2017	1,098,595		411,788		225,324		58,644	
2018	1,106,182		401,597		227,299		53,663	
2019-2023	2,757,395		1,847,149		925,858		192,922	
2024-2028	1,234,792		1,577,051		521,820		109,069	
2029-2033	1,491,372		1,298,380		470,987		33,721	
2034-2038	1,603,515		996,485		70			
2039-2043	1,962,674		637,326		<u>2</u> 0		172	
2044-2047	1,880,748	2522125	197,721		2			
Total	\$ 16,588,348	\$	8,661,844	\$	3,036,137	\$	653,109	

At June 30, 2013 Camden County had a legal debt margin of \$77,428,384.

c. Long-Term Obligation Activity

The following is a summary of changes in the County's long-term obligations for the fiscal year ended June 30, 2013:

	6	Balance /30/2012	Increases		Decreases	e	Balance 5/30/2013	Current Portion
Governmental Activities: Installment Purchases OPEB Compensated absences	\$	17,742,066 181,488 196,367	\$ 572,000 59,168 10,626	\$	(1,725,718) - -	\$	16,588,348 240,656 206,993	\$ 1,177,509
Total governmental activities	\$	18,119,921	\$ 641,794	\$	5 (1,725,718)	\$	17,035,997	\$ 1,177,509
	6	Balance /30/2012	Additions	1	Retirements	6	Balance 5/30/2013	Current Portion
Business Type Activities:	-			1.00			1	
General obligation debt	\$	3,898,882	\$ 2,591,523	\$	5 (3,454,268)	\$	3,036,137	\$ 219,832
OPEB		27,850	11,261		875	\$	39,111	89 3 8
Compensated Absences	-	31,277	655		8 <u>8</u> %	\$	31,932	
Total business type activities	\$	3,958,009	\$ 2,603,439	\$	(3,454,268)	\$	3.107.180	\$ 219,832

Compensated absences for governmental activities typically have been liquidated in the general fund and are accounted for on a LIFO basis, assuming that employees are taking leave time as it is earned.

Debt Related to Capital Activities - Of the total Governmental Activities debt listed only \$2,090,756 relates to assets the County holds title.

620,996

809,540

\$ 3,036,137

Inter-fund Balances and Activity

Transfer to/from other fund

Transfers From/To Other Funds at June 30, 2013 consists of the following:

From the General fund to:

Special Revenue Eco Park Fund (Expenditures)	\$ 51,566
Revaluation Fund (Expenditures)	75,000
Water and Sewer Fund (Expenditures)	145,379
From School Capital Reserve Fund to:	
General Fund (school debt)	1,251,414
Totals	\$ 1,523,359

Interfund Balances and Activity

Balances due to/from other funds at June 30, 2013, consist of the following:	
Due to the General Fund from the Capital Project ECO Park	\$ 1,003,211
Due to the General Fund from the Scattered Site Housing Capital Project	\$ 1,824
Due to the Special Revenue Fire District from the General Fund	\$ 350,000
Total	\$ 1,355,035

The interfund balances resulted from the time lag between the dates that (1) interfund goods and services are provided or reimbursable expenditures occur, (2) transactions are recorded in the accounting system, and (3) payments between funds are made.

C. Fund Balance

The following schedule provides management and citizens with information on the portion of General fund balance that is available for appropriation:

Total fund balance - General Fund	\$ 6,336,414
Less:	
Stabilization by State Statute	1,843,536
Remaining Fund Balance	\$ 4,492,878

The outstanding encumbrances are amounts needed to pay any commitments related to purchase orders and Encumbrances General Fund Non-Major Funds

III. Joint Ventures

Albemarle Mental Health center and Developmental Disabilities & Substance abuse Services

The County participates in a joint venture (Albemarle LME) to operate the Center. The Albemarle LME has contracted with East Carolina Behavioral Health (ECBH) to stabilize the Albemarle operation and develop the network of services. The Center is a volunteer association of ten county governments as a joint venture participating governments appointing one board member (commissioner) to the Center's board. The Center was established as a joint venture among the participating counties to coordinate funding from federal and State agencies and also to realize economies of scale in the providing of mental health services. In accordance with the intergovernmental agreement between the participating governments and ECBH, the County appropriated \$19,980 to the ECBH to supplement its activities. None of the participating governments have any equity interest in the ECBH, so no equity interest has been reflected in the financial statements at June 30, 2013. Complete financial statements for the Center can be obtained from the ECBH's office at 112 Health Drive, Greenville, North Carolina 27834-7704.

The Emergency Management System was established as a joint venture between Camden County, Pasquotank County, and the City of Elizabeth City to coordinate grant funds and realize economies of scale. Each entity appoints one member to the governing board. In accordance with the intergovernmental agreement between the participating governments, the County appropriated \$193,787 to the System to supplement its activities. None of the participating governments have any equity interest in the System, so no equity interest has been reflected in the financial statements at June 30, 2013. Complete financial statements for the System can be obtained from the System's office at 103 S. Road Street, Elizabeth City, North Carolina 27909.

Albemarle District Jail

The operation of the Jail is shared with two other counties in the surrounding area. Each county's contributions are based on a per capita assessment based on the most recent census figures available, and each county appoints one or more members to the Board. In accordance with the intergovernmental agreement between the participating governments, the County appropriated \$405,920 to the Jail to supplement its activities. None of the participating governments have any equity interest in the Jail, so no equity interest has been reflected in the financial statements at June 30, 2013. Complete financial statements for the Jail can be obtained from the Jail's office at 320 S. Hughes Blvd., Elizabeth City, North Carolina 27907.

Pasquotank-Camden Library

Pasquotank and Camden counties appoint the Board of the Library and provide support to the Library based upon their respective populations. The Board is responsible for approving the budget and designating the management of the Library. In accordance with the agreement between the participating governments, the County appropriated \$121,691 to the Library to supplement its activities. None of the participating governments have any equity interest in the Library, so no equity interest has been reflected in the financial statements at June 30, 2013. The Library does not issue financial statements, but it is blended into the financial statements of Pasquotank County, and these financial statements can be obtained from the County's office at 206 E. Main Street, Elizabeth City, North Carolina.

Albemarle Commission

The County is a member of the Albemarle Commission, which is a voluntary association of county governments. The Commission was established as a joint venture among the participating counties to coordinate funding from federal and State agencies. Each county appoints two members of which one must be an elected official to the Commission's governing board. The County paid membership fees of \$6,500 to the Commission during the fiscal year ended June 30, 2013.

Regional Confinement Facility

The County is a member of the Regional Jail Facility, which is an agreement of three county governments to provide financing, construction and operation of a regional jail. The Facility was established as a joint venture among the participating counties to coordinate funding from local, federal, and State agencies. The County contributed \$193,210 to the Facility during the fiscal year ended June 30, 2013.

Albemarle Regional Health Services (ARHS)

Albemarle Regional Health Services is a voluntary association of seven county governments. ARHS was established as a joint venture among the participating counties to coordinate funding from federal and State agencies and to realize economies of scale in providing health care services. The County contributed \$35,820 to ARHS during the year ended June 30, 2013. None of the participating governments have any equity interest in ARHS, so no equity interest has been reflected in the financial statements at June 30, 2013. Complete financial statements can be obtained at ARHS's office on 711 Roanoke Avenue, Elizabeth City, North Carolina 27909.

IV. Benefit Payments Issued by the State

The amounts listed below were paid directly to individual recipients by the State from federal and State moneys. County personnel are involved with certain functions, primarily eligibility determinations, which cause benefit payments to be issued by the State. These amounts disclose this additional aid to the County recipients that do not appear in the basic financial statements because they are not revenues and expenditures of the County.

V. Summary Disclosure of Significant Commitments and Contingencies

Federal and State Assisted Programs

The County has received proceeds from federal and State grants. Periodic audits of these grants are required and certain costs may be questioned as not being appropriate expenditures under the grant agreements. Such audits could result in the refund of grant moneys to the grantor agencies. Management believes that any required refunds will be immaterial. no provision has been made in the accompanying financial statements for the refund of grant moneys.

VI. Change in Accounting Principles/Restatement

The County implemented Governmental Accounting Standards Board (GASB) Statement 63, *Financial Reporting of Deferred Outflows of Resources, Deferred Inflows of Resources, and Net Position*, and Statement 65, *Items Previously reported as Assets and Liabilities*, in the fiscal year ending June 30, 2013. In accordance with GASB Statement 63, the Statement of Net Assets has been replaced with the Statement of Net Position. Items on the Statement of Net Position are now classified into Assets, Deferred Outflows of Resources, Liabilities, Deferred Inflows of Resources and Net Position.

REQUIRED

SUPPLEMENTAL FINANCIAL DATA

This section contains additional information required by generally accounting principals.

- Schedule of Funding Progress for the OPEB
- Schedule of Employer Contribution for the OPEB

Camden County, North Carolina Other Post Employment Benefits Required Supplementary Information Schedule of Funding Progress

Actuarial Valuation Date	Actuarial Value of Assets (a)	Lia	arial Accrued bility (AAL) ojected Unit Credit (b)	Jnfunded AAL (UAAL) (b - a)	Funded Ratio (a/b)	-	Covered Payroll (c)	UAAL as a % of Covered Payroll ((b - a)/c)
12/31/2008	8 1 47	\$	436,647	\$ 436,647	0.0%	\$	2,482,280	17.60%
12/31/2011	1040	\$	565,640	\$ 565,640	0.0%	\$	2,375,630	23.80%
12/31/2012	14	\$	636,078	\$ 636,078	0.0%	\$	2,788,528	22.81%

Year Ended	Annual Required	Percentage
June 30,	Contribution	Contributed
2011	70,812	0.00%
2012	70,438	0.00%
2013	70,438	0.00%

Notes to the Required Schedules:

The information presented in the required supplementary schedules was determined as part of the actuarial valuations at the dates indicated. Additional information as of the latest actuarial valuation follows.

Valuation Date	December 31, 2011
Actuarial Cost Method	Projected Unit Credit
Amortization Method	Level Percent of Pay Open
Remaining Amortization Period	30 Years
Asset Valuation Method	Market Value
Actuarial Assumptions:	
Investment Rate of Return	4.00%
Medical Cost Trend	9.5% - 5.00%
Includes Inflation at	3.00%

GENERAL FUND

The General Fund accounts for resources traditionally associated with government that are not required legally or by sound financial management to be accounted for in other funds.

Revenues:	Final Budget	Actual	Variance Positive (Negative)
Ad Valorem Taxes:			
Taxes	\$	\$ 6,794,469	\$
Penalties and Interest		73,824	
Total	6,787,246	6,868,293	81,047
Other Taxes and Licenses:			
Local option sales tax		1,036,294	
Franchise tax		438,002	
Scrap tire disposal tax		20,493	
Video programming		45,636	
White goods tax		3,067	
Medicaid hold harmless		658,100	
Privilege licenses		455	(1997)
Total	1,895,600	2,202,047	306,447
Unrestricted Intergovernmental revenues:			
Beer and wine tax		39,874	
Payments in lieu of taxes		621	
Refuge revenue sharing		8,519	
Drug investigation fund		80	
ABC profit distribution		13,440	
Total	65,600	62,534	(3,066)
Restricted Intergovernmental:			
State and Federal Grants		1,097,042	
Other		11,230	
Court facilities fees		23,660	
Total	1,282,447	1,131,932	(150,515)
Permits and Fees:			
Franchise fees		46,121	
Pet licenses		210	
Gun permits		10,680	
Register of Deeds		121,144	
Other fees		40,953	
Building permits and inspections, including land use	fees	535,424	
Total	685,741	754,532	68,791

Sales and Services:	Final Budget	Actual	Variance Positive (Negative)
Rent and Concessions		F2 202	
lail fees		52,203 7,652	
Officer fees		30,355	
Total	74,476	90,210	15,734
Investment Earnings: Interest		54,267	24,067
Miscellaneous:			
Sale of fixed assets		1,225	
Sheriff's fundraisers and Christmas Fund		12,169	
OLF relief		3,568	
Insurance proceeds		9,468	
Other		72,483	
Total	74,000	98,913	24,913
TOTAL REVENUES	10,895,310	11,262,728	367,418
Expenditures:			
General Government:			
Governing body		105,347	
Administration		407,499	
Finance		205,838	
Tax administration		304,941	
Personnel		58,009	
Legal		13,768	
Register of deeds		226,281	
Elections		85,700	
Public buildings		336,669	
Court facilities		30,862	
Total general government	2,212,830	1,774,914	437,916

	Final Budget	Actual	Variance Positive (Negative)
Public Safety:			
Sheriff		1,450,419	
Jail		405,920	
Regional jail		193,210	
Juvenile justice and deliquency program		64,473	
School resource officer		59,436	
Inspections		128,398	
Contribution to fire districts		462,271	
Emergency management		128,798	
Central communications		193,787	
Medical examiner		5,100	
Total	3,158,557	3,091,812	66,745
Economic and physical development:		100 110	
Economic development		105,618	
Agricultural extension		77,654	
Planning Albemarle commission		244,296	
		6,500	
Resource conservation and development		750	
Public transportation authority		11,208	
Soil/water conservation Total	577,534	<u>56,526</u> 502,552	74,982
Total		502,552	/4,982
Human services:			
Health:			
Nutrition programs		24,252	
Mosquito control		1,592	
Albemarle helpline		1,500	
Camden food pantry		2,000	
Regional health		35,820	
Other health programs	38	10,266	
Total human services	94,633	75,430	19,203
Mental Health:			
Regional mental health		19,980	
Total	20,000	19,980	20
Transportation: Traffic	3,060	1,280	1,780

	Final Budget	Actual	Variance Positive (Negative)
Social services:	0	3))	
Administration		888,606	
Day care		121,667	
Medical assistance		22,158	
County provided assistance		55,509	
Adoptions		5,037	
Aid to the blind program		891	
Foster care		38,231	
Crisis intervention		34,710	
Work first program		35,708	
Other assistance		19,001	2011 C.
Total social services	1,467,838	1,221,518	246,320
Total Human Services	1,585,531	1,318,208	267,323
Cultural and Recreational:			
Recreation		243,477	
Library		606,002	
College of the Albemarle		70,000	
Senior citizens services		103,423	
Total Cultural and Recreational	1,287,343	1,022,902	264,441
Environmental protection:			
Public works administration		14,684	
Forestry program		35,661	
Beaver management assistance program		4,000	
Sanitation		583,386	
Total environmental protection	740,813	637,731	103,082
Education:			
Public Schools:			
Current Expense		1,449,000	
Capital Outlay		200,000	
Total Education	1,649,000	1,649,000	-
Debt Service:			
Principal Retirement		1,656,609	
Interest and Fees		438,008	
Total Debt Service	2,094,617	2,094,617	
TOTAL EXPENDITURES	13,306,225	12,091,736	1,214,489
Revenues over Expenditures	(2,410,915)	(829,008)	1,581,907

Other financing sources (uses): Proceeds From Capital Leases Fund Balance Appropriated Transfers (to)/from Other Funds:	Final <u>Budget</u> 572,000 784,546	<u>Actual</u> 572,000 -	Variance Positive (Negative)
Special revenue - school capital reserve Special revenue - Eco park fund Water and sewer district Capital projects - sewer project Capital projects - sewer project Total Other Financing Sources (Uses)	1,251,414 (51,666) (145,379) - - - 2,410,915	1,251,414 (51,666) (145,379) - - 1,626,369	(784,546)
Net change in fund balance	\$	797,361	\$797,361
Fund balances:			
Beginning of year, July 1		5,539,053	
End of year, June 30		\$6,336,414	

OTHER MAJOR GOVERNMENTAL FUNDS

Major Governmental Funds - Special Capital Fund Major Governmental Funds - School Capital Fund Major Governmental Funds - ECO Park Capital Fund

	3		2013	Variance
	Budget	- 0	Actual	Favorable (Unfavorable)
Revenues				
Other taxes \$		\$	267,888	\$
Land sale			11 	
Investment earnings			27,359	
Total Revenue	220,000	<u>.</u> 3	295,247	75,247
Expenditures				
Operating expenses			463,507	
Capital outlay				
Total Expenditures	615,000		463,507	151,493
Revenues Over (Under) Expenditures	(395,000)		(168,260)	226,740
Other Financing Sources (Uses):				
Transfers from other funds	S 1 25		240	
Proceeds from Lease Purchase	-		-	-
Total Other Financing	We was a set of the se			
Sources (Uses)			-	
Revenues and Other Financing Sources				
Over (Under) Expenditures and Other Uses	(395,000)		(168,260)	226,740
Fund Balance Appropriated	395,000	1		(395,000)
Net change in fund balance \$			(168,260)	\$ (168,260)
Fund Balance: Beginning of Year, July 1			3,037,196	
End of Year, June 30		\$	2,868,936	

			2013	
_	Budget	-	Actual	Variance Favorable (Unfavorable)
Revenues: Other taxes	\$	\$	342,043	\$
Restricted intergovernmental revenues		5020110	138,720	
Miscellaneous Investment earnings			- 10,422	
Total Revenues	510,000	8 53	491,185	(18,815)
Expenditures:				
Education:				
Operating expenses Debt service: Principal			-	
Debt service: Interest				·
Total Expenditures	-	10	*	
Revenues Over (Under) Expenditures	510,000	-	491,185	(18,815)
Other Financing Sources (Uses):				
Transfer from other funds	(=)		8	3
Transfer to other funds Total Other Financing	(1,511,414)	-	(1,251,414)	260,000
Sources (Uses)	(1,511,414)		(1,251,414)	260,000
Revenues and Other Financing				
Sources Over (Under) Uses	(1,001,414)		(760,229)	241,185
Fund Balance Appropriated	1,001,414	80 .		(1,001,414)
Net change in fund balance	\$ 		(760,229)	\$ (760,229)
Fund Balance:				
Beginning of Year, July 1		8	1,304,355	
End of Year, June 30		\$	544,126	

Camden County, North Carolina ECO Park Capital Projects Fund Schedule of Revenues, Expenditures, and Changes in Fund Balances - Budget and Actual From Inception and For the Fiscal Year Ended June 30, 2013

		Project Author -		Prior		Actual Current		Total to		/ariance avorable
		ization		Years		Year		Date		favorable)
Revenues:									(2). 	
Restricted intergovernmental - DOT	\$	425,000	\$	8	\$	425,000	\$	425,000	\$	-
Restricted intergovernmental - DOC		500,000		-		500,000		500,000		822
Restricted intergovernmental - Gold Leaf		150,000				18,911		18,911		(131,089)
Other		1		8.00		10.):				*
Interest Income		-		(.		(-	_	Ĕ		250
Total Revenues	1. 	1,075,000	-	-		943,911	-	943,911		(131,089)
Expenditures:										
Construction:										
Construction		1,065,000		1948		1,042,416		1,042,416		22,584
Fund reserves	1900 - C	10,000	-					-	8	10,000
Total		1,075,000	3	9 8		1,042,416	10-	1,042,416		32,584
Revenues over expenditures		120		1121		(98,505)		(98,505)		(98,505)
Other Financing Sources (Uses):										
Fund balance appropriated				-		1775		5		1770
Revolving loan funds		-						-		1 .
Transfers In	20-000	1000 C C C C C C C C C C C C C C C C C C				()#I)		-		-
Total Other Financing									0.	
Sources (Uses)			-				107	<u> </u>	-	-
Revenues, Other Sources Over (Under)										
Expenditures and Other Uses	\$	<u> </u>	\$_		8	(98,505)	\$_	(98,505)	\$	(98,505)
Fund Balance:						-				
Beginning of Year, July 1					2	<u> 20</u> 00-000				
End of Year. June 30					\$_	(98,505)				

Camden County, North Carolina Nonmajor Governmental Funds Combining Balance Sheet June 30, 2013

	Automation Enhancement					Dismal	Fire District Funds					
	an	d Preserva- tion Fund	ļ	Tourism Development	v	Swamp isitor Center	200.000 V.	Courthouse & Shiloh		South Mills		Joyce Creek rainage Fun
Assets:												
Cash and investments	\$	8,677	\$	107,607	\$	84,055	\$	525,855	\$	409,304	\$	174,656
Accounts receivable		10 0 00		2,359		533		1,698		2,431		((=))
Faxes receivable (net)	-		3	<u></u>		•	5	6,576		3,141	a a <u>-</u>	2,925
Total Assets	\$	8,677	\$ _	109,966	\$_	84,588	\$	534,129	\$_	414,876	\$	177,581
Liabilities and Fund Balances:												
Current liabilities:												
Accounts payable	\$		\$	250	\$	5,026	\$	1,059	\$	1,258	\$	432
Due from other funds		9 6 3		5 .		(m)		350,000				1.41
Total liabilities	0.9 (2)	•	30 30	250	а (1965)	5,026	1	351,059	1	1,258	8 8 - 8 22-	432
Deferred Inflows of Resources												
Property taxes receivable		120		14		1423		6,576		3,141		2,925
Total deferred inflows of resource	es				35			6,576	-	3,141		2,925
Fund Balances:												
Restricted												
Stabilization by State Statute				2,359		533		1,698		2,431		(.
Register of Deeds		8,677				1021		1040		14		1020
Fire Protection				2570				174,796		408,046		250
Committed												
Tax Revaluation		34		63 8 36		81 2 1		243		32		14
Economic development	<u> </u>		ji ji	107,357		79,029		2	5		1.022	174,224
Total fund balances	1000	8,677	- 20	109,716	33 17	79,562	1	176,494		410,477	8 8 57 8 8 7	174,224
Total liabilities, deferred												
inflows of resources, and												
fund balances	\$	8,677	\$_	109,966	\$	84,588	\$	534,129	\$_	414,876	\$	177,581

Cr	mmunity	oper	cial Revenue Eco Park	run	School		Revaluation		Total Nonmajc Special Revenue	or	Scattered Housing		Project Funds Total Nonmajor Capital Project		Total Nonmajo Governmenta
	ark Trust	e 60 	Fund		Fund	: : :	Fund	र २ ज	Funds		Grant		Funds		Funds
-	38,860 141 -	\$ -	116,044 - -	\$	26,268	\$	569,546 6 -	\$	2,060,872 7,168 12,642	\$	4,980	\$	4,980	\$	2,060,872 12,148 12,642
	39,001	\$_	116,044	\$	26,268	\$	569,552	\$	2,080,682	\$	4,980	\$	4,980	\$	2,085,662
	70	\$ 		\$	4 2 1	\$		\$ 	8,095 350,000 358,095	\$	4,980 1,824 6,804	\$	4,980 1,824 6,804	\$	13,075 351,824 364,899
		: 2 -). (2	-	12,642 12,642			en M		22 23	12,642 12,642
	141 - -		2 5 8		2 5 8		6		7,168 8,677 582,842		4,980 - -		4,980 - -		12,148 8,677 582,842
	- 38,790 38,931	1.2	- 116,044 116,044		- 26,268 26,268		569,546 - 569,552	e .	569,546 541,712 1,709,945		(6,804)	150	(6,804)		569,546 534,908 1,708,121

Camden County, North Carolina Nonmajor Governmental Funds Combining Statement of Revenues, Expenditures, and Changes in Fund Balances For the Fiscal Year Ended June 30, 2013

	Auto			Fire Dis	20	
Revenues:	Enhancement and Preserva- tion Fund	Tourism	Dismal Swamp <u>Visitor Center</u>	Courthouse & Shiloh	South Mills	Joyce Creek Drainage Func
Ad Valorem Taxes	\$ - 5		s :	\$ 287,443	\$ 174,828	¢ 40.012
Other taxes	a	28.736	•	5 287,443 71.861	43,707	1184 INST 1973
Local contributions	20	20,730		- 1,001	43,707	-
Donations		10 10	9 1 0			19 8 3
Investment earnings	60	1,624		4.110	3,874	1.503
Sales	00	1,024	19.287	4,110	5,6/4	1,505
Miscellaneous	2.53) 2.531	171. Siz	-	11.838		17 10 7
Federal and State grants	12	-	150,000	(T. R. M. T. T. (D)	19,229	3 - 3
Fees	6,663	5. 	130,000	20	19,229	-
Total revenues	6,723	30,360	169,287	375,252	242,506	51,416
Expenditures:						
General government	2,300	2	<u>.</u>	22		
Public safety			-	118,173	102,530	
Environmental protection	2749 27 4 9	*	-	-		23.218
Economic and physical development	122	1	120	27	2	20,210
Cultural and recreation		24,894	158.547	-		
Education	2.42			-	-	5 - 0
Debt service:						
Principal retirement	2 . -2		-	-	69.109	-
Interest and fees	5 - 0	*	-	-	42,888	1.00
Total Expenditures	2,300	24,894	158,547	118,173	214,527	23,218
Revenues Over (Under) Expenditures	4,423	5,466	10,740	257,079	27,979	28,198
Other Financing Sources (Uses):						
Proceeds of long-term debt	10 2 0	11	-	20	2	2023
Transfers from (to) other sources	-	50			-	
Transfers from (to) other sources	-		8	-	-	(*)
Total other financing sources (us	es)				<u> </u>	-
Net change in Fund Balance	4,423	5,466	10,740	257,079	27,979	28,198
Fund balances:						
Beginning of Year, July 1	4,254	104,250	68,822	(80,585)	382,498	146,026
End of year, June 30	\$ <u> </u>	109,716	<u>79,562</u>	176,494	\$	\$ 174,224

Capital
Project Fund

	Community Park Trust		Eco Park Fund	School Fund	F 	Revaluation Fund	1	Total Nonmajor Special Revenue Funds		Scattered Housing Grant		Total Nonmajor Capital Project Funds		'otal Nonmajor Governmental Funds
\$	2	\$	172	\$-	\$	75,000	\$	587,184	\$		\$	- 3	\$	587,184
	-		()	9,732		×		154,036		*		¥.		154,036
	2		3265	100 M		8		-		-				100
	Terrer		5	1.000		masterna				8		8		(180)
	425		618	800		5,098		18,112		¥1		美 花		18,112
	2		1.22	12		-		19,287						19,287
	10		1973					11,838		and the second second				11,838
	-		1000	18				169,229		167,571		167,571		336,800
		13		-	372	· · ·		7,531			1	-	_	7,531
57	425	- 67	618	10,532	.971	80,098		967,217	52	167,571	1	167,571	-	1,134,788
	-			-		2,520		4,820				22		4,820
			5 2 3	-		2		220,703		123		20		220,703
	2		-	2		5		23,218		, .:		T 2		23,218
	-		18,304	-				18,304		169,395		169,395		187,699
	9,330		100 ₂₁₂ 33	<u>a</u>		20		192,771		80.89/63		-		192,771
	-		192	300,000		÷		300,000				•		300,000
	1		44	<u>2</u>		2		69,109		8		-13 -13		69,109
-	-	-				-	-	42,888		-			-	42,888
1	9,330	8	18,304	300,000	-	2,520	2	871,813	29	169,395	3	169,395	3	1,041,208
2	(8,905)	-	(17,686)	(289,468)		77,578	8	95,404		(1,824)		(1,824)	2	93,580
	5					5				6		10 8 9		33 8 15
	9 6		51,666	8		8		51,666		4 3		-		51,666
614	· · · · · · · · · · · · · · · · · · ·	- 10-		<u> </u>					12	-		•	_	250
46		1	51,666	· · · · ·	-	-		51,666		•		•	-	51,666
	(8,905)		33,980	(289,468)		77,578		147,070		(1,824)		(1,824)		145,246
_	47,836		82,064	315,736	25	491,974		1,562,875	8	12		1 <u>1</u> 1	10	1,562,875
\$	38,931	\$	116,044	\$ 26,268	\$	569,552	\$	1,709,945	\$	(1,824)	\$	(1,824) \$	5	1,708,121

SPECIAL REVENUE FUNDS

Special Revenue Funds are used to account for specific revenues that are legally restricted to expenditure for particular purposes.

Camden County, North Carolina Automation Enhancement and Preservation Fund Schedule of Revenues, Expenditures, and Changes in Fund Balances - Budget and Actual For the Fiscal Year Ended June 30, 2013

				2013	
	-	Final Budget		Actual	Variance Favorable (Unfavorable)
Revenues					
Fees	\$		\$	6,663	\$
Investment Earnings				60	
Other income	325			-	
Total revenues	2	3,500	-	6,723	3,223
Expenditures:					
Operating expenses	<u> </u>			2,300	
Total Expenditures	3	3,500		2,300	1,200
Revenues Over (Under) Expenditures	-	-	e . .	4,423	4,423
Other Financing Sources (Uses):					
Transfers from Other Funds				:: - ::	
Transfers to Other Funds				-	
Total Other Financing	27				
Sources (Uses)					
Revenues and Other Financing					
Sources Over (Under) Uses		1		4,423	4,423
Fund Balance Appropriated	<u></u>	-	2 1 <u>2</u>		
Net change in fund balance	^{\$} =	1.2.		4,423	\$ 4,423
Fund Balance:					
Beginning of Year, July 1			-	4,254	
End of Year, June 30			\$ =	8,677	

		2013							
	-	Final Budget		Actual		Variance Favorable (Unfavorable)			
Revenues									
Other taxes	\$		\$	28,736	\$				
Investment earnings	_			1,624					
Total revenues	1):	44,740		30,360		14,380			
Expenditures:									
Operating expenses				24,894		2			
Total Expenditures	-	44,740	50 52	24,894		19,846			
Revenues Over (Under) Expenditures	14	•	1	5,466		5,466			
Net change in fund balance		.=		5,466		5,466			
Fund Balance Appropriated	-	~							
Net change in fund balance	\$ =			5,466	\$	5,466			
Fund Balance:									
Beginning of Year, July 1				104,250					
End of Year, June 30			\$	109,716					

				2013	
	-	Final Budget	<u>.</u>	Actual	Variance Favorable (Unfavorable)
Revenues					
Restricted Intergovernmental	\$		\$	150,000	\$
Sales				19,287	
Miscellaneous	-				
Total Revenue	0 0	160,000		169,287	9,287
Expenditures					
Salaries and benefits				126,237	
Operating expenses				32,310	
Total Expenditures	3 . 3 .	160,000		158,547	1,453
Revenues Over (Under) Expenditures	-	-		10,740	10,740
Other Financing Sources (Uses):					
Transfers from other funds					1.
Proceeds from Lease Purchase					-
Total Other Financing					
Sources (Uses)	-	-		-	
Revenues and Other Financing Sources					
Over (Under) Expenditures and Other Uses		-		10,740	10,740
Fund Balance Appropriated	-				
Net change in fund balance	\$ =	-		10,740	\$ 10,740
Fund Balance:					
Beginning of Year, July 1				68,822	
End of Year, June 30			\$	79,562	

Camden County, North Carolina Fire District Funds - Courthouse and Shiloh Schedule of Revenues, Expenditures, and Changes in Fund Balances - Budget and Actual For the Fiscal Year Ended June 30, 2013

				2013		
		Final Budget	_	Actual		Variance Favorable (Unfavorable)
Revenues:	2000					
Ad valorem taxes	\$		\$	287,443	\$	
Other taxes				71,861		
Investment earnings				4,110		
Other fees				-		
Miscellaneous Total Revenues	-	335,010	_	11,838 375,252	35 16	40,242
Expenditures:						
Public safety:						
Salaries and benefits				4,184		
Operating expenses				90,676		
Capital outlay				23,313		
Debt service: Principal and Interest	3	21212121212		(4) 	8	
Total Expenditures	÷	335,010		118,173	8	216,837
Revenues Over (Under) Expenditures	1	<u></u>	10.	257,079	11	257,079
Other Financing Sources (Uses):						
Proceeds from Installment Loan				5 0 0		-
Transfer to General Fund				-		-
Total Other Financing	-					
Sources (Uses)			-	<u> </u>	2	2
Revenues and Other Financing						
Sources Over (Under) Uses		3 . •		257,079		257,079
Fund Balance Appropriated	2		32	3 3	8	
Net change in fund balance	\$ =	-		257,079	\$_	257,079
Fund Balance:						
Beginning of Year, July 1			-	(80,585)		
End of Year, June 30			\$	176,494		

100

	<u></u>			2013	
		Final Budget		Actual	Variance Favorable (Unfavorable)
Revenues:			1-1-1-1		
Ad valorem taxes	\$		\$	174,828	\$
Other taxes				43,707	
Investment earnings				3,874	
Other grants				19,229	
Other fees	-			868	-
Total Revenues		229,430	5.	242,506	13,076
Expenditures:					
Public safety:					
Salaries and benefits				7,796	
Operating expenses				85,914	
Capital outlay				8,820	
Debt service: Principal and Interest				111,997	
Total Expenditures		229,430	1	214,527	14,903
Revenues Over (Under) Expenditures	<u></u>		-	27,979	27,979
Other Financing Sources (Uses):					
Proceeds from Installment Loan				2	7.473
Transfer to General Fund				<u>2</u>	
Total Other Financing	10		1000-00		
Sources (Uses)	-	1571		The second	-
Revenues and Other Financing					
Sources Over (Under) Uses		100		27,979	27,979
Fund Balance Appropriated	2	-	1.		i
Net change in fund balance	\$ =			27,979	\$ 27,979
Fund Balance: Beginning of Year, July 1				382,498	
End of Year, June 30			\$	410,477	

				2013		
		Final				Variance Favorable
		Budget		Actual		(Unfavorable)
Revenues:	-	<u>×</u>	5. 1			<u></u>
Ad valorem taxes	\$		\$	49,913	\$	
Investment earnings			_	1,503	1	
Total Revenues		48,315		51,416	8	3,101
Expenditures:						
Environmental Protection:						
Operating expenses				23,218		
Capital outlay			-			
Total Expenditures	-	48,315	-	23,218		25,097
Revenues Over (Under) Expenditures	Ē		-	28,198	1000	28,198
Other Financing Sources (Uses):						
Proceeds from Installment Loan		-		5.		8 5 8
Transfer to General Fund	_			-	23	-
Total Other Financing	-					
Sources (Uses)	-	-	-	=	2	(=)
Revenues and Other Financing						
Sources Over (Under) Uses		-		28,198		28,198
Fund Balance Appropriated	8-	-	-	3	-	1 .
Net change in fund balance	\$ =			28,198	\$_	28,198
Fund Balance:						
Beginning of Year, July 1			1414	146,026		
End of Year, June 30			\$	174,224		

				2013	
	-	Final Budget	9 <u>—</u>	Actual	Variance Favorable (Unfavorable)
Revenues					
Restricted Intergovernmental	\$		\$	5	\$
Other taxes				-	
Investment earnings	5 <u>1</u>		(i 	425	-
Total Revenue	87	-	28	425	425
Expenditures					
Operating expenses				9,330	
Capital outlay					
Total Expenditures	355 1 85	45,000	-	9,330	35,670
Revenues Over (Under) Expenditures	3 <u>.</u>	(45,000)	0	(8,905)	36,095
Other Financing Sources (Uses):					
Transfers from other funds		-		-	-
Proceeds from Lease Purchase		-		-	-
Total Other Financing	-		1		
Sources (Uses)	-	2	_	-	-
Revenues and Other Financing Sources					
Over (Under) Expenditures and Other Uses		(45,000)		(8,905)	36,095
Fund Balance Appropriated	_	45,000	_	-	(45,000)
Net change in fund balance	\$ =	-		(8,905)	\$ (8,905)
Fund Balance:					
Beginning of Year, July 1			22	47,836	
End of Year, June 30			\$	38,931	

		2013		
	Final Budget	Actual		Variance Favorable (Unfavorable)
Revenues				
Fees	\$	\$	\$	
Investment earnings		618		
Total Revenue		618	1	618
Expenditures				
Operating expenses		-		
Capital outlay		18,304		
Total Expenditures	133,566	18,304	5	115,262
Revenues Over (Under) Expenditures	(133,566)	(17,686)	14	115,880
Other Financing Sources (Uses):				
Transfers from other funds	51,566	51,666		100
Proceeds from Lease Purchase	3653			1.71
Total Other Financing				
Sources (Uses)	51,566	51,666	2	100
Revenues and Other Financing Sources				
Over (Under) Expenditures and Other Uses	(82,000)	33,980		115,980
Fund Balance Appropriated	82,000	. <u></u>		(82,000)
Net change in fund balance	\$ 	33,980	\$:	33,980
Fund Balance:				
Beginning of Year, July 1		82,064		
End of Year, June 30		\$ 116,044		

Camden County, North Carolina School Fund Schedule of Revenues, Expenditures, and Changes in Fund Balances - Budget and Actual For the Fiscal Year Ended June 30, 2013

		2013	
	Final Budget	Actual	Variance Favorable (Unfavorable)
Revenues			
Tax penalties and interest	\$	\$ Contraction of the second s	\$
Investment earnings		800	n
Total Revenue	6,000	10,532	4,532
Expenditures			
Operating expenses		300,000	
Capital outlay		-	
Total Expenditures	320,828	300,000	20,828
Revenues Over (Under) Expenditures	(314,828)	(289,468)	25,360
Other Financing Sources (Uses):			
Transfers from other funds		-	5 - 5
Proceeds from Lease Purchase	-	<u> </u>	5 - 1
Total Other Financing		8 <u>7</u>	
Sources (Uses)	35) 	
Revenues and Other Financing Sources			
Over (Under) Expenditures and Other Uses	(314,828)	(289,468)	25,360
Fund Balance Appropriated	314,828		(314,828)
Net change in fund balance	\$ 	(289,468)	\$ (289,468)
Fund Balance:			
Beginning of Year, July 1		315,736	
End of Year, June 30		\$ 26,268	

Camden County, North Carolina Revaluation Fund Schedule of Revenues, Expenditures, and Changes in Fund Balances - Budget and Actual For the Fiscal Year Ended June 30, 2013

			2013		
	2	Final Budget	Actual	ę	Variance Favorable (Unfavorable)
Revenues					
Ad Valorem taxes	\$		\$ 75,000	\$	
Investment earnings			5,098		
Total Revenue	37 12	77,500	80,098		2,598
Expenditures					
Operating expenses			2,520		
Capital outlay			500 000 000 000 000 000 000 000 000 000		
Total Expenditures	3	527,500	2,520		524,980
Revenues Over (Under) Expenditures		(450,000)	77,578		527,578
Other Financing Sources (Uses):					
Transfers from other funds					
Proceeds from Lease Purchase		-	=		<u>-</u>
Total Other Financing					
Sources (Uses)					<u> </u>
Revenues and Other Financing Sources					
Over (Under) Expenditures and Other Uses		(450,000)	77,578		527,578
Fund Balance Appropriated		450,000			(450,000)
Net change in fund balance	\$		77,578	\$	77,578
Fund Balance:					
Beginning of Year, July 1			491,974		
End of Year, June 30			\$ 569,552		

CAPITAL PROJECTS FUNDS

Capital Projects Funds are used to account for the acquisition and construction of major capital facilities other than those financed by proprietary funds

Camden County, North Carolina Scattered Housing Capital Projects Fund Schedule of Revenues, Expenditures, and Changes in Fund Balances - Budget and Actual From Inception and For the Fiscal Year Ended June 30, 2013

	Project			Actual				Variance
	Author - ization	Prior Years	20	Current Year	755	Total to Date	(1	Favorable Unfavorable)
Revenues:								
Restricted - infrastructure hook-up 08-C-184 \$	37,289	\$	\$	-	\$	-	\$	37,289
Restricted - CDBG grant 08-C-1817	900,000			167,571		167,571		732,429
Restricted - SRSF grant	350,000		25		12	8 4		350,000
Total Revenues	1,287,289	1,016,497	-	167,571	e e	1,184,068		(103,221)
Expenditures:								
Current:								
Economic and physical								
development:	1,287,289	1,018,629	0	169,395	-	1,188,024		99,265
Revenues over expenditures	2	(2,132)		(1,824)		(3,956)		(3,956)
Other Financing Sources (Uses):								
Transfers in (out)	-	~		80298		12		0.227
Local contribution	=	2,132				2,132		(2,132)
Total Other Financing					-		-	
Sources (Uses)	-	2,132	13 44	8=00	-	2,132	2	(2,132)
Net change in fund balance \$		\$ <u> </u>	\$	(1,824)	\$_	(1,824)	\$	(1,824)
Fund Balance: Beginning of Year, July 1			-	1 - 11				
End of Year, June 30			\$_	(1,824)				

PROPRIETARY FUNDS

Enterprise Funds are used to account for operations that are financed and operated in a manner similar to private business enterprises - where the intent of the governing body is that the costs of providing goods and services to the general public on a continuing basis be financed or recovered primarily through user charges; or where the governing body has decided that periodic determination of net income is appropriate for accountability purposes.

Camden County, North Carolina Enterprise Fund - Water & Sewer District Schedule of Revenues and Expenditures Budget and Actual - (Non-GAAP) For the Fiscal Year Ended June 30, 2013

				2013		
6	-	Final Budget		Actual		Variance Positive (Negative)
Revenues:	-		3 - 2 3		75	
Operating Revenues						
Water sales	\$		\$	914,170	\$	
Tap on Fees				18,508		
Miscellaneous	-					
Total water sales		956,200		932,678		(23,522)
Waste water sales				71,273		
Miscellaneous	_				1.0	
Total waste water sales	33. 	95,236	s ar	71,273		(23,963)
Total Operating Revenues	2. -	1,051,436	-	1,003,951		(47,485)
Nonoperating Revenues						
Interest on Investments	-	3,000	-	2,573	1100	(427)
Total Revenues		1,054,436	-	1,006,524	-	(47,912)
Expenditures:						
Reverse osmosis plant						
Salaries and employee benefits				184,294		
Repairs and maintenance				6,774		
Chemicals				31,588		
Utilities				68,876		
Operating expenses Total	2 10	422,131	-	28,130 319,662	-	102,469
W						
Water distribution: Salaries and employee benefits				109 704		
Repairs and maintenance				198,704 13,436		
Supplies				11,200		
Contracted services				28,958		
Operating expenses				78,132		
Total	-	339,248	-	330,430		8,818
Waste Water treatment: Salaries and employee benfits				129,818		
Repairs and maintenance				12,159		
Utilities				25,379		
Contracted services				3,990		
Supplies				5,699		
Operating expenses				28,771		
Total	0	240,615	-	205,816	-	34,799

110

Camden County, North Carolina Enterprise Fund - Water & Sewer District Schedule of Revenues and Expenditures Budget and Actual - (Non-GAAP) For the Fiscal Year Ended June 30, 2013

		2013	
	Final		Variance Positive
D 1	Budget	Actual	(Negative)
Budgetary Appropriations:			
Capital Outlay		196,545	
Interest Paid		146,863	
Debt Principal		3,454,268	
Total	4,522,371	3,797,676	724,695
Total Expenditures	5,524,365	4,653,584	870,781
Revenues Over (Under) Expenditures	(4,469,929)	(3,647,060)	822,869
Other Financing Sources and (Uses):			
Debt Proceeds	3,422,280	2,591,523	<u>u</u>
Capital Contributions	715,000	706,367	<u>u</u>
Transfer from other funds	145,379	145,379	<u></u>
Total Other Financing Sources (Uses)	4,282,659	3,443,269	(839,390)
Revenues and Other Sources Over			
(Under) Expenses and Other Uses	(187,270)	(203,791)	(16,521)
Appropriated Fund Balance	187,270	-	(187,270)
Revenues, Other Sources and Appropriated			
Fund Balance Over (Under)			
Expenditures and Other Uses	\$	\$ (203,791)	\$ (203,791)

Reconciliation from Budgetary Basis (Modified Accrual) to Full Accrual:

Revenues, Other Sources and Appropriated Fund Balance Over (Under)	
Expenditures and Other Uses	\$(203,791)
Reconciling items:	
Capital Outlay	196,545
Principal Payments	3,454,268
Debt Proceeds	(2,591,523)
Increase in accrued vacation pay	655
Other revenues from capital projects	51,034
Interest from capital projects	1,653
Increase in accrued OPEB	11,270
Change in accrued interest	(7,185)
Expenditures in capital project	(2,794)
Capital contributions from capital projects	922,611
Depreciation	(484,081)
Total reconciling items	1,552,453
Change in net position	\$1,348,662

111

Camden County, North Carolina Water and Sewer District Capital Projects Fund Schedule of Revenues, Expenditures, and Changes in Fund Balances - Budget and Actual From Inception and For the Fiscal Year Ended June 30, 2013

	Project				Actual				Variance
	Author -	107	Prior		Current		Total to		Favorable
	ization		Years	8	Year	8 4	Date	(Unfavorable
Revenues:		4							
Restricted intergovernmental - Rural Center \$		\$	3,400,000	\$	89,950	\$	3,489,950	\$	89,950
Restricted intergovernmental - CWMTF Funds	3,564,011		3,096,007				3,096,007		(468,004
Restricted intergovernmental - CDBG Other	600,000		600,000		-		600,000		-
Interest Income	75,905		171,490		19,072		190,562		114,657
Total Revenues	7,639,916	. S .	5,696	8	1,653	2	7,349 7,383,868	-	7,349 (256,048
Total Revenues	7,059,910	•	1,213,195	-	110,075	24	7,383,808		(230,040
Expenditures:				35					
Sewer Construction:									
Legal fees	94,189		51,292		1025		51,292		42,897
Land	422,900		70,360		225-2		70,360		352,540
Engineering	753,855		300,705		(1 77)		300,705		453,150
Collection system	1,506,029		1,364,284		2,794		1,367,078		138,951
Construction	6,818,822		6,780,889		-		6,780,889		37,933
Spray fields	1,133,161		302,362		12 4 3		302,362		830,799
Fund reserves	360,943		73,448	0.00	-		73,448		287,495
Total	11,089,899		8,943,340	-	2,794	-	8,946,134		2,143,765
Revenues over expenditures	(3,449,983)		(1,670,147)		107,881		(1,562,266)		1,887,717
Other Financing Sources (Uses):									
Fund balance appropriated	1,132,861		8		-		-		1,132,861
Revolving loan funds	1,367,122		1,307,809		85		1,307,809		59,313
Transfers In	950,000		582,291		-		582,291		367,709
Total Other Financing	9 <u>9</u>			2		-	.15		
Sources (Uses)	3,449,983	-	1,890,100	_	22) 	2	1,890,100		1,559,883
Revenues, Other Sources Over (Under)									
Expenditures and Other Uses \$	2 73	\$	219,953		107,881	\$	327,834	\$	327,834

 $\overline{\mathbf{x}}$

Camden County, North Carolina Water and Sewer District Capital Projects Fund Schedule of Revenues, Expenditures, and Changes in Fund Balances - Budget and Actual From Inception and For the Fiscal Year Ended June 30, 2013

	Project				Actual				Variance
	Author -		Prior		Current		Total to		Favorable
D	ization		lears	s 8 .	Year		Date	<u>(</u>	Unfavorable)
Revenues:	* * * * * * * * * *				500 000				
Restricted intergovernmental - Gold Leaf Grant	\$ 1,999,100	\$ 1,4	40,256	\$	539,933	\$	1,980,189	\$	(18,911)
Restricted intergovernmental - RC Grant Other	160,000		68,078		91,922		160,000		-
Interest Income	10781		32,773		24,436		57,209		57,209
Total Revenues	2,159,100	1,5	-	-	656,291		2,197,398	23 	38,298
Expenditures:									
Sewer improvements	2,990,000	1,8	379,544		662,240		2,541,784		448,216
Water improvements	400,000		274,368		-		274,368		125,632
Administration	34,100		12,083		1.		12,083		22,017
Fund reserves	10 7 0								-
Total	3,424,100	2,1	.65,995	.	662,240	-	2,828,235	0	595,865
Revenues over expenditures	(1,265,000)	(6	524,888)		(5,949)		(630,837)		634,163
Other Financing Sources (Uses):									
Fund balance appropriated	525,000		-		-		-		525,000
Transfers In	740,000	4	86,630		144,207		630,837		109,163
Total Other Financing		-				-		-	
Sources (Uses)	1,265,000	4	86,630	8 . 	144,207		630,837	() .	634,163
Revenues, Other Sources Over (Under)									
Expenditures and Other Uses	\$ -	\$ (1	38,258)		138,258	\$	2	\$	12

114 Camden County, North Carolina Water and Sewer District Capital Projects Fund Schedule of Revenues, Expenditures, and Changes in Fund Balances - Budget and Actual From Inception and For the Fiscal Year Ended June 30, 2013

		Project			Variance					
		Author -		Prior		Current		Total to		Favorable
Device	-	ization	-	Years	-	Year		Date	_	(Unfavorable)
Revenues:	¢	1 464 100	¢		¢	150 107	¢	150 107	¢.	(1.211.002)
Restricted intergovernmental - CWMTF Restricted intergovernmental - RC Grant	\$	1,464,100	\$	(1 	\$	152,197	\$	152,197	\$	(1,311,903)
Other		649,875		2. 		48,609		48,609		(601,266)
Interest Income		269,810		9. - 25		7,526		7,526		(262,284)
Total Revenues	33	2,383,785	3	(-)	-	-	_	-	() <u>-</u>	(2.175.452)
Total Revenues	÷.	2,363,763	3	-	14	208,332	_	208,332	15	(2,175,453)
Expenditures:										
Sewer improvements		2,419,510		121,688		624,854		746,542		1,672,968
Professional services		115,000		()		16,764		16,764		98,236
Fund reserves		-						-		-
Total	-	2,534,510	_	121,688	<u></u>	641,618	-	763,306	-	1,771,204
Revenues over expenditures		(150,725)		(121,688)		(433,286)		(554,974)		(404,249)
Other Financing Sources (Uses):										
Fund balance appropriated		35,725		-		-				35,725
Transfers In		115,000		150,725		-		150,725		(35,725)
Total Other Financing	3		2.75				3 		() 	
Sources (Uses)		150,725		150,725	_		-	150,725	-	(6)
Revenues, Other Sources Over (Under)										
Expenditures and Other Uses	\$	-	\$	29,037		(433,286)	\$	(404,249)	\$	(404,249)

Agency funds are used to account for assets the County holds on behalf of others.

Camden County, North Carolina Agency Funds Combining Statement of Changes in Assets and Liabilities For the Fiscal Year Ended June 30, 2013

	Balance July 1, 2012	Net Change	Balance June 30, 2013
Social Services Fund:			
Cash and Investments	\$ <u>19,739</u> \$	(13,066) \$	6,673
Liabilities	\$\$	(13,066) \$	6,673
Nancy M. and H. Clay Ferebee Fund			
Cash and Investments	\$ <u>1,534</u> \$_	\$	1,534
Liabilities	\$\$	\$	1,534
School Tax Fund:			
Cash and Investments	\$\$	(315,736) \$	-
Liabilities	\$\$	(315,736) \$	-
Motor Vehicle Tax Fund:			
Cash and Investments	\$\$	(291) \$	-
Liabilities	\$ <u></u> \$	(291) \$	
Total - All Agency Funds:			
Cash and Investments	\$ <u>337,300</u> \$	(328,802) \$	8,498
Liabilities	\$ <u>337,300</u> \$ <u></u>	(328,802) \$	8,498

OTHER SCHEDULES

This section includes additional information on property taxes.

- Schedule of Ad Valorem Taxes Receivable
- Analysis of Current Tax Levy
- Secondary Market Disclosures
- Ten Largest Taxpayers

118 Camden County, North Carolina General Fund Schedule of Ad Valorem Taxes Receivable June 30, 2013

Fiscal Year		Uncollected Balance uly 1, 2012	-	Additions	_	Collections And Credits		Uncollected Balance June 30, 2013
2012-2013	\$	2	\$	6,933,734	\$	6,625,360	\$	308,374
2011-2012	÷	266,421	Ŷ	8,986	φ	165,202	Ψ	110,205
2010-2011		91,508		9,314		41,271		59,551
2009-2010		43,756		8,075		19,035		32,796
2008-2009		28,969		7,660		12,665		23,964
2007-2008		23,682				2,928		20,754
2006-2007		20,913		.=		2,469		18,444
2005-2006		29,999		53		1,840		28,159
2004-2005		13,015				473		12,542
2003-2004		11,867		10 5 0		520		11,34
2002-2003		9,220		13 		9,220		-
TOTALS	\$	539,350	\$	6,967,769	\$	6,880,983	\$	626,13
	1.655		uncolle	ctable taxes				(124.00)
	Ad	valorem taxes - (General				\$ =	(124,000
	Ad		General	Fund			- \$ =	
	Ad <u>Rec</u>	valorem taxes - (General <u>revenue</u>	Fund <u>s:</u>			- \$ = \$	
	Ad <u>Rec</u> Ad Ad	valorem taxes - (concilement with valorem taxes - (valorem taxes -)	General revenue General Revaluat	Fund <u>s:</u> Fund				502,13 6,868,29
	Ad <u>Rec</u> Ad Ad	valorem taxes - (concilement with valorem taxes - (valorem taxes - 1 Reconciling items	General <u>revenue</u> General Revaluat	Fund <u>s:</u> Fund				502,13 6,868,29 75,00
	Ad <u>Rec</u> Ad Ad	valorem taxes - (concilement with valorem taxes - (valorem taxes - 1 Reconciling items Penalties and In	General <u>revenue</u> General Revaluat s: nterest	Fund <u>s:</u> Fund ion Fund				502,13 6,868,29 75,00 (73,82
	Ad <u>Rec</u> Ad Ad	valorem taxes - (concilement with valorem taxes - (valorem taxes - 1 Reconciling items Penalties and In Collection of C	General <u>revenue</u> General Revaluat s: nterest	Fund <u>s:</u> Fund ion Fund				502,13 6,868,29 75,00 (73,82 (89
	Ad <u>Rec</u> Ad Ad	valorem taxes - (concilement with valorem taxes - (valorem taxes - 1 Reconciling items Penalties and In	General revenue General Revaluat s: nterest Nd Taxe	Fund <u>s:</u> Fund ion Fund s				502,13 6,868,29 75,00 (73,82

119 Camden County, North Carolina Analysis of Current Tax Levy County - Wide Levy For the Fiscal Year Ended June 30, 2013

							Total I	Levy
			County - wide				Property excluding Registered	Registered
	31 17	Property Valuation	Rate	8 98 4	Amount of Levy	8	Motor Vehicles	Motor Vehicles
Original levy:								
Property Taxes at Current Year Rate	\$	1,177,505,424	0.5900%	\$	6,947,282	\$	6,434,942 \$	512,340
Total Original Levy	8	1,177,505,424		2	6,947,282	8	6,434,942	512,340
Discoveries:								
Current year taxes	19	1,826,949	0.5900%	82	10,779		10,779	
Total Discoveries	-	1,826,949			10,779	8	10,779	
Abatements								
Current Year Taxes	87 <u></u>	(4,123,220)	0.5900%		(24,327)	8	(5,539)	(18,788)
Total Abatements	95	(4,123,220)		<u>11</u>	(24,327)	5	(5,539)	(18,788)
Total for Year	\$_	1,175,209,153			6,933,734		6,440,182	493,552
Uncollected taxes at June 30, 2013				8 <u>9.</u>	308,374	8	239,389	68,985
Current year's taxes collected				\$_	6,625,360	\$	6,200,793 \$	424,567
Current levy collection percentage) <u>+</u>	95.55%		96.28%	86.02%

120 Camden County, North Carolina Analysis of Current Tax Levy County - wide Levy For the Fiscal Year Ended June 30, 2013

Secondary Market Disclosures:

Assessed Valuation:			
Assessment Ratio ¹		100	%
Real Property	\$	1,043,085,143	
Personal Property ³		115,393,355	
Public Service Companies ²		16,730,655	
Total Assessed Valuation		1,175,209,153	
Tax Rate per \$100	-	0.59	
Levy (includes discoveries, releases and abatements) ³	\$_	6,933,734	-

In addition to the County-wide rate, the following table lists the levies by the County on behalf and fire protection districts for the fiscal year ended June 30:

Fire	Protection	Districts
------	------------	-----------

\$ 103,208

¹ Percentage of appraised value has been established by statute.

² Valuation of railroads, telephone companies and other utilities as

determined by the North Carolina Property Tax Commission.

³ The levy includes penalties and multi-rate for motor vehicles.

121 Camden County, North Carolina Schedule of Ten Largest Taxpayers For the Fiscal Year Ended June 30, 2013

Taxpayer	Type of Business	2012 Assessed Valuation	Percentage of Total Assessed Valuation
E & J Holding LLC	Training Facility	\$ 44,773,051	50.58% %
Blue Sky Development, LLC	Apartment Complex	6,687,119	7.55%
Black Bear Disposal, LLC	Real Estate	6,209,661	7.02%
Dominion North Carolina Power	Utility	5,523,220	6.24%
Albemarle Elec Membership Corp	Utility	5,389,153	6.09%
Camden Square Associates	Real Estate	5,045,593	5.70%
George Wood Farms, Inc.	Farm	5,004,915	5.65%
Carolina Telephone & Telegraph	Utility	3,413,390	3.86%
Tark & Associates	Construction	3,327,966	3.76%
Academi Training Center, Inc.	Training Facility	3,144,068	3.55%
Total		\$ 88,518,136	100.00% %

COMPLIANCE SECTION



Thompson, Price, Scott, Adams & Co., P.A. 4024 Oleander Drive Suite 3 Wilmington, North Carolina 28403 Telephone (910) 791-4872 Fax (910) 395-4872

Report On Internal Control Over Financial Reporting And On Compliance and Other Matters Based On An Audit Of Financial Statements Performed In Accordance With *Government Auditing Standards*

Independent Auditor's Report

To the Board of County Commissioners Camden County, North Carolina

We have audited, in accordance with the auditing standards generally accepted in the United States of America and the standards applicable to the financial audits contained in *Government Auditing Standards* issued by the Comptroller General of the United States, the accompanying financial statements of the governmental activities, the business-type activities, the aggregate discretely presented component unit, each major fund, and the aggregate remaining fund information of Camden County, North Carolina, as of and for the year ended June 30, 2013, and the related notes to the financial statements, which collectively comprises the Camden County's basic financial statements, and have issued our report thereon dated October 10, 2013. Our report includes a reference to other auditors who audited the financial statements of the Camden County ABC Board, as described in our report on Camden County's financial statements. This report does not include the results of the other auditors' testing of internal control over financial reporting or compliance and other matters that are reported separately by those auditors. The financial statements of Camden County ABC Board, as described with *Government Auditing Standards*.

Internal Control Over Financial Reporting

In planning and performing our audit of the financial statements, we considered Camden County's internal control over financial reporting (internal control) to determine the audit procedures that are appropriate in the circumstances for the purpose of expressing our opinions on the financial statements, but not for the purpose of expressing an opinion on the effectiveness of Camden County's internal control. Accordingly, we do not express an opinion on the effectiveness of the County's internal control.

A deficiency in internal control exists when the design or operation of a control does not allow management or employees, in the normal course of performing their assigned functions, to prevent or detect and correct misstatements on a timely basis. A material weakness is a deficiency, or a combination of deficiencies, in internal control, such that there is a reasonable possibility that a material misstatement of the entity's financial statements will not be prevented, or detected and corrected on a timely basis. A significant deficiency is a deficiency, or a combination of deficiencies, in internal control that is less severe than a material weakness, yet important enough to merit attention by those charged with governance.

Our consideration of the internal control over financial reporting was for limited purpose described in the first paragraph of this section and was not designed to identify all deficiencies in internal control over financial reporting that might be material weaknesses or significant deficiencies. Given these limitations, during our audit we did not identify any deficiencies in internal control that we consider to be material weaknesses. However, material weaknesses may exist that have not been identified.

Compliance and Other Matters

As part of obtaining reasonable assurance about whether Camden County's financial statements are free of material misstatement, we performed tests of its compliance with certain provisions of laws, regulations, contracts, and grant agreements, noncompliance with which could have a direct and material effect on the determination of financial statement amounts. However, providing an opinion on compliance with those provisions was not an objective of our audit, and accordingly, we do not express such an opinion. The results of our tests disclosed no instances of noncompliance or other matters that are required to be reported under *Government Auditing Standards*.

Purpose of this Report

The purpose of this report is solely to describe the scope of our testing of internal control and compliance and the result of that testing, and not to provide an opinion on the effectiveness of the entity's internal control or on compliance. This report is an integral part of an audit performed in accordance with *Government Auditing Standards* in considering the entity's internal control and compliance. Accordingly, this communication is not suitable for any other purpose.

Thompson, Rice, Scott, adams & Co., P.A.

Thompson, Price, Scott, Adams & Co., P.A. Wilmington, North Carolina October 10, 2013



Thompson, Price, Scott, Adams & Co., P.A. 4024 Oleander Drive Suite 3 Wilmington, North Carolina 28403 Telephone (910) 791-4872 Fax (910) 395-4872

Report On Compliance For Each Major Federal Program; Report on Internal Control Over Compliance; In Accordance With OMB Circular A-133 and the State Single Audit Implementation Act

Independent Auditor's Report

To the Board of County Commissioners Camden County, North Carolina

Report on Compliance for Each Major Federal Program

We have audited Camden County's, compliance with the types of compliance requirements described in the <u>(OMB) Circular A-133 Compliance Supplement</u> and the <u>Audit Manual for Governmental Auditors in</u> <u>North Carolina</u>, issued by the Local Government Commission, that could have a direct and material effect on each of Camden County's major federal programs for the year ended June 30, 2013. Camden County's major federal programs are identified in the summary of auditor's results section of the accompanying schedule of findings and questioned costs.

Management's Responsibility

Management is responsible for compliance with the requirements of laws, regulations, contracts, and grants applicable to its federal programs.

Auditor's Responsibility

Our responsibility is to express an opinion on compliance for each of Camden County's major federal programs based on our audit of the types of compliance requirements referred to above. We conducted our audit of compliance in accordance with auditing standards generally accepted in the United States of America; the standards applicable to financial audits contained in *Government Auditing Standards*, issued by the Comptroller General of the United States; and OMB Circular A-133, *Audits of States, Local Governments, and Non-Profit Organizations*, and the State Single Audit Implementation Act. Those standards, OMB Circular A-133, and the State Single Audit Implementation Act require that we plan and perform the audit to obtain reasonable assurance about whether noncompliance with the types of compliance requirements referred to above that could have a direct and material effect on a major federal program occurred. An audit includes examining, on a test basis, evidence about Camden County's compliance with those requirements and performing such other procedures as we considered necessary in the circumstances.

We believe that our audit provides a reasonable basis for our opinion on compliance for each major federal program. However, our audit does not provide a legal determination on the Camden County's compliance with those requirements.

Opinion on Each Major Federal Program

In our opinion, Camden County complied, in all material respects, with the compliance requirements referred to above that could have a direct and material effect on each of its major federal programs for the year ended June 30, 2013.

Report on Internal Control Over Compliance

Management of Camden County is responsible for establishing and maintaining effective internal control over compliance with the types of compliance requirements referred to above. In planning and performing our audit, we considered Camden County's internal control over compliance with requirements that could have a direct and material effect on a major federal program to determine the auditing procedures for the purpose of expressing our opinion on compliance and to test and report on internal control over compliance in accordance with OMB Circular A-133, but not for the purpose of expressing an opinion on the effectiveness of internal control over compliance. Accordingly, we do not express an opinion on the effectiveness of the Authority's internal control over compliance.

A deficiency in internal control over compliance exists when the design or operation of a control over compliance does not allow management or employees, in the normal course of performing their assigned functions, to prevent, or detect and correct, noncompliance with a type of compliance requirement of a federal program on a timely basis. A material weakness in internal control over compliance is a deficiency, or a combination of deficiencies, in internal control over compliance, such that there is a reasonable possibility that material noncompliance with a type of compliance requirement of a federal program will not be prevented, or detected and corrected, on a timely basis. A significant deficiency in internal control over compliance is a deficiency, or combination of deficiencies, in internal control of deficiencies, in internal control over compliance with a type of compliance that is less severe than a material weakness in internal control over compliance, yet important enough to merit attention by those charged with governance.

Our consideration of internal control over compliance was for the limited purpose described in the first paragraph of this section and was not designed to identify all deficiencies in internal control over compliance that might be deficiencies, significant deficiencies or material weaknesses. We did not identify any deficiencies in internal control over compliance that we consider to be material weaknesses. However, material weaknesses may exist that have not been identified.

The purpose of this report on internal control over compliance is solely to describe the scope of our testing of internal control over compliance and the results of that testing based on the requirements of OMB Circular A-133. Accordingly, this report is not suitable for any other purpose.

Thompson, Rice, Scott, adams & Co., P.A.

Thompson, Price, Scott, Adams & Co., P.A. Wilmington, North Carolina October 10, 2013



Thompson, Price, Scott, Adams & Co., P.A. 4024 Oleander Drive Suite 3 Wilmington, North Carolina 28403 Telephone (910) 791-4872 Fax (910) 395-4872

Report On Compliance For Each Major State Program; Report on Internal Control Over Compliance; In accordance with OMB Circular A-133; and the State Single Audit Implementation Act

Independent Auditor's Report

To the Board of County Commissioners Camden County, North Carolina

Report on Compliance for Each Major State Program

We have audited the Camden County, North Carolina, compliance with the types of compliance requirements described in the *Audit Manual for Governmental Auditors in North Carolina* issued by the Local Government Commission, that could have a direct and material effect on each of the Camden County's major state programs for the year ended June 30, 2013. Camden County's major state programs are identified in the summary of auditor's results section of the accompanying schedule of findings and questioned costs.

Management's Responsibility

Management is responsible for compliance with the requirements of laws, regulations, contracts, and grants applicable to its state programs.

Auditor's Responsibility

Our responsibility is to express an opinion on compliance for each of Camden County's major state programs based on our audit of the types of compliance requirements referred to above. We conducted our audit of compliance in accordance with auditing standards generally accepted in the United States of America; the standards applicable to financial audits contained in *Government Auditing Standards*, issued by the Comptroller General of the United States; and OMB Circular A-133 and applicable sections of OMB Circular A-133, *Audits of States, Local Governments, and Non-Profit Organizations*, as described in the *Audit Manual for Governmental Auditors in North Carolina*, and the State Single Audit Implementation Act. Those standards, OMB Circular A-133, and the State Single Audit Implementation Act require that we plan and perform the audit to obtain reasonable assurance about whether noncompliance with the types of compliance requirements referred to above that could have a direct and material effect on a major state program occurred. An audit includes examining, on a test basis, evidence about Camden County's compliance with those requirements and performing such other procedures, as we considered necessary in the circumstances.

We believe that our audit provides a reasonable basis for our opinion on compliance for each major state program. However, our audit does not provide a legal determination of Camden County's compliance.

Opinion on Each Major State Program

In our opinion, Camden County complied, in all material respects, with the types of compliance requirements referred to above that could have a direct and material effect on each of its major state programs for the year ended June 30, 2013.

Report on Internal Control Over Compliance

Management of the Camden County is responsible for establishing and maintaining effective internal control over compliance with the types of compliance requirements referred to above. In planning and performing our audit of compliance, we considered Camden County's internal control over compliance with the types of requirements that could have a direct and material effect on a major state program to determine the auditing procedures that are appropriate in the circumstances for the purpose of expressing our opinion on compliance for each major state program and to test and report on internal control over compliance in accordance with OMB Circular A-133, but not for the purpose of expressing an opinion on the effectiveness of internal control over compliance.

A deficiency in internal control over compliance exists when the design or operation of a control over compliance does not allow management or employees, in the normal course of performing their assigned functions, to prevent, or detect and correct, noncompliance with a type of compliance requirement of a state program on a timely basis. A material weakness in internal control over compliance is a deficiency, or a combination of deficiencies, in internal control over compliance, such that there is a reasonable possibility that material noncompliance with a type of compliance requirement of a state program will not be prevented, or detected and corrected, on a timely basis. A significant deficiency in internal control over compliance is a deficiency or combination of deficiencies, is a state program that is less severe than a material weakness in internal control over compliance with a type of compliance with a type of compliance with a type of severe than a material weakness in internal control over compliance.

Our consideration of internal control over compliance was for the limited purpose described in the first paragraph of this section and was not designed to identify all deficiencies in internal control over compliance that might be significant deficiencies or material weaknesses. We did not identify any deficiencies in internal control over compliance that we consider to be material weaknesses. However, material weaknesses may exist that have not been identified.

The purpose of this report on internal control over compliance is solely to describe the scope of our testing of internal control over compliance and the results of that testing based on the requirements of OMB Circular A-133. Accordingly, this report is not suitable for any other purpose.

Thompson, Rice, Scott, adams) & Co., P.A.

Thompson, Price, Scott, Adams & Co., P.A. Wilmington, North Carolina October 10, 2013 Camden County, North Carolina Schedule of Findings and Questioned Costs For the Fiscal Year Ended June 30, 2013

		Section I.	Summary of Auditor's Results
Fina	ancial Statements		
Тур	e of auditor's repor	t issued: Unqua	lified
Inte	ernal control over fi	nancial reportin	g:
•	Material weakness	(es) identified?	<u>v</u> es <u>X</u> no
	Significant Deficier that are not consid material weakness	ered to be	ves X no
	material weathess		
	compliance materi tements noted	al to financial	yes <u>X</u> no
Fed	eral Awards		
Inte	ernal control over m	ajor federal pro	grams:
٠	Material weak	ness(es) identifi	ed?yes _X_no
٠	Significant Def that are not cor material weakr		ified yes <u>X_</u> none reported
Тур	e of auditor's repor	t issued on comp	pliance for major federal programs: Unqualified.
rec	audit findings disc quired to be reporte th Section 510(a) of	d in accordance	
Ider	ntification of major	federal program	IS:
C	FDA Numbers	Names of Fede	eral Program or Cluster
9:	3.778	Title XIX-Med	licaid

66.458 Capitalization Grants for Clean Water State Revolving Loan Funds

Camden County, North Carolina Schedule of Findings and Questioned Costs For the Fiscal Year Ended June 30, 2013

Dollar threshold used to distinguish between Type A and Type B Programs	<u>\$ 300.000</u>	
Auditee qualified as low-risk auditee?	yes	<u>_X_</u> no
State Awards		
Internal control over major state programs:		
 Material weakness(es) identified? 	yes	<u>X_no</u>
 Significant Deficiency(s) identified that are not considered to be material weaknesses 	yes	<u>X</u> none reported
Type of auditor's report issued on compliance for	• major state prog	rams: Unqualified.
Any audit findings disclosed that are required to be reported in accordance with <u>State Single Audit Implementation</u> <u>Act</u>	yes	<u>X_no</u>
Identification of major state programs:		

Name of State Program or Cluster

The Medical Assistance Program which is a State match on a federal program also meets the criteria for a major state program, but this program has been included in the list of major federal programs above.

Gold Leaf Grant NC Department of Commerce Industrial Development Fund NC Department of Transportation ECO Park Access Road Funds Camden County, North Carolina Schedule of Findings and Questioned Costs For the Fiscal Year Ended June 30, 2013

Section II - Financial Statement Findings

None reported.

Section III - Federal Award Findings and Questioned Costs

None reported.

Section IV - State Award Findings and Questioned Costs

None reported.

Camden County, North Carolina Corrective Action Plan For the Fiscal Year Ended June 30, 2013

Section II - Financial Statement Findings

None reported.

Section III - Federal Award Findings and Questioned Costs

None reported.

Section IV - State Award Findings and Questioned Costs

None reported.

133 Camden County, North Carolina Summary Schedule of Prior Audit Findings For the Fiscal Year Ended June 30, 2013

Status: N/A

Camden County, North Carolina Schedule of Expenditures of Federal and State Awards For the Year Ended June 30, 2013

Grantor/Pass-through Grantor/Program Title	Federal CFDA Number	Fed. (Direct & Pass-through) Expenditures	State Expenditures	Local Expenditures
Federal Awards:	THURSE .	Map circuit co	EAP STRUME S	DAPATIAINALLE
U.S. Dept. of Agriculture				
Food and Nutrition Service				
Passed-through the N.C. Dept. of Health and Human Services:				
Division of Social Services:				
Administration:				
State Administrative Matching Grants for				
the Supplemental Nutrition Assistance Program	10.561	71,237		71,237
Passed-through the N.C. Dept. of Health and Human Services:				
Division of Public Health:				
Direct Benefit Payments:				
Special Supplemental Nutrition Program for				
Women, Infants, & Children	10.557	18,948	a:	2 5 2
Total U.S. Dept. of Agriculture		90,185	*	71,237
U.S. Dept. of Transportation				
Federal Transit Administration				
Passed-through the N.C. Department				
of Transportation:				
Highway Safety Program	20.600	16,684	*	(4)
Highway Safety Program	20.609	49,306	×	(a)
		65,990		-
U.S. Dept. of Health & Human Services				
Administration of Children & Families				
Temporary Assistance for Needy Families Cluster				
Work First Administration	93.558	25,268	2	19,788
Work First Service	93.558	75,879	-	78,979
TANF Payment and Penalties	93.558	44,850	· · · · · · · · · · · · · · · · · · ·	1,144
Total TANF Cluster		145,997	<u> </u>	99,911
N. C. Child Support Enforcement Section	93.563	76,456	¥.	39,386
Low-Income Home Energy Assistance Block Grant:				
Administration	93.568	4,641	8	12
Energy Assistance Payments- Direct Benefit Payments	93.568	15,200	-	1
Crisis Intervention Program	93.568	34,710	5.0 5.0	
Child Welfare Services-State Grants				
 Permanency Planning - Families for Kids 	93.645	4,679	131	1,603
Social Services Block Grant - Other Service and Training	93.667	30,070	3,211	11,093
In Home Services	93.667	1,353	. There	194
Independent Living Grant	93.674	1,433	358	is.

134

Camden County, North Carolina Schedule of Expenditures of Federal and State Awards For the Year Ended June 30, 2013

Grantor/Pass-through Grantor/Program Title	CFDA	Fed. (Direct & Pass-through)	State	Local
	Number	Expenditures	Expenditures	Expenditures
Foster Care and Adoption Cluster:(Note 2)	institution.	mpendence	Ange Content of	MAPERIALES
Title IV-E Foster Care-Administration	93.658	14,287	7,435	7,702
Foster Care-Direct Benefit Payments	93.658	3,932	1,966	1,966
Adoption Assistance-Direct Benefit Payments	93.659	20,450	5,037	6,226
Total Foster Care and Adoption Cluster		38,669	14,438	15,894
Division of Child Development:				
Subsidized Child Care (Note 2)				
Child Care Development Fund Cluster Division of Social Services:				
Child Care Development Fund-Administration	93.596	73,314	2	020
Division of Child Development:				
Child Care and Development Block Grant	93.575	53,379	5	
Child Care and Development Fund - Manditory	93.596	22,664		
Child Care and Development Fund - Match	93.596	7.469		100
Total Child Care Development Fund Cluster		156,826	-	
Foster Care IV-E	93.658	1,315	659	0.40
Temporary Assistance for Needy Families	93.558	28,506	-	0.40
ARRA - Emergency Contingency for SSBG	93.667	151		
Temporary Assistance for Needy Families	93.714	(*)		(*)
State Appropriations		1.0	3,228	040
TANF - MOE			4,297	(14)
Total Subsidized Child Care Cluster		186,798	8,184	(a)
Centers for Medicare and Medicaid Services				
Passed-through the N.C. Dept. of Health and Human Services; Division of Medical Assistance;				
Direct Benefit Payments:				
Medical Assistance Program	93.778	4,682,535	2,613,002	1025
Division of Social Services:				
Administration:				
Medical Assistance Program	93.778	200,838	6,727	194,631
State Children's Insurance Program - N.C. Health Choice	93.767	13,375	298	3,958
			·	
Total U.S. Dept. of Health and Human Services		5,436,754	2,646,349	366,670
U.S. Dept. of Housing and Urban Development(HUD)				
Passed-through N.C. Department of Commerce: CDBG- Small Cities Program				
Scattered Site Housing Grant	14.229	167,571	5	
Total Dept. of Housing and Urban Development(HUD)		167,571	<u> </u>	
Environmental Protection Agency Passed-through N.C. Department				
of Environment and Natural Resources				
	66.458	653,680		
of Environment and Natural Resources ARRA - Capitalization Grants for Clean Water State	66.458	653,680	-	

Camden County, North Carolina Schedule of Expenditures of Federal and State Awards For the Year Ended June 30, 2013

Grantor/Pass-through Grantor/Program Title State Awards:	Federal CFDA <u>Number</u>	Fed. (Direct & Pass-through) Expenditures	State Expenditures	Local Expenditures
<u>N.C. Dept. of Health and Human Services</u> Division of Aging and Adult Services:				
County Funded Programs/Non Allocating costs State/County Special Assistance for Adults Passed through Albemarle Commission:			- 55,505	74,490 55,505
Senior Center Grant Senior Nutrition		1943) 1945)	4,786 7,201	1943 1923
Division of Social Services: State Foster Care Benefits Program		121	4,339	4,339
Total N. C. Department of Health and Human Services			71,831	134,334
N.C. Dept. of Juvenile Justice and Deliquency Prevention Juvenile Crime Prevention Total Office of Governor		<u> </u>	51,907	<u> </u>
N.C. Dept. of Administration				
Elections Coding Grant Total NC Dept of Administration			6,002	<u> </u>
Office of the Governor Office of State Budget and Management				
Golden Leaf Grant Total Office of Governor			558,844 558,844	8,547
.N.C. Dept. of Transportation Camden ECO Park Access Road		3 <u>×</u>	425,000	· · ·
Dismal Swamp Welcome/Visitor Center Total N. C. Dept. Of Transportation	DOT - 13		150,000	<u> </u>
N.C. Dept. of Public Instruction				
Public School Building Capital Fund		3	138,720	
N.C. Department of Environment and Natural Resources White Goods Grant		12	3,067	
Soil and Water Conservation Funds Solid Waste Disposal		-	25,781 7,510	
Scrap Tire Grant Clean Water Management Trust Fund			8,500 152,197	25
Total N.C. Dept. EHNR		· ·	44,858	
North Carolina Rural Economic Development Center Innovation Grant			230,481	
North Carolina Departement of Commerce Industrial Development Fund	U-401		500,000	125,000
N.C. Dept. of Insurance				
SHIIP Gant South Mills Fire Grant		-	5,152 19,229	19,229
Total N.C. Dept. of Insurance		<u> </u>	24,381	144,229
Total State Awards			2,202,024	412,110
Total Federal and State Awards	3	§ 6,414,180 §	4,848,373 \$	850,017

137

Camden County, North Carolina Schedule of Expenditures of Federal and State Awards For the Year Ended June 30, 2013

	Federal	Fed. (Direct &		
Grantor/Pass-through	CFDA	Pass-through)	State	Local
Grantor/Program Title	Number	Expenditures	Expenditures	Expenditures

Notes to the Schedule of Expenditures of Federal and State Financial Awards:

1. **Basis of Presentation**

The accompanying schedule of expenditures of federal and State awards includes the federal and State grant activity of Camden County and is presented on the modified accrual basis of accounting. The information in this schedule is presented in accordance with the requirements of OMB Circular A-133, Audits of States, Local Governments, and Non-Profit Organizations and the State Single Audit Implemenation Act. Therefore some, amounts presented in this schedule may differ from amounts presented in, or used in the preparation of the basic financial statements. Benefit payments are paid directly to recipients and are not included included in the county's basic financial statements. However, due to the county's involvement in determining eligibility, they are considered federal awards to the county and are included on this schedule.

2 The following are clustered by the NC Department of Health and Human Services and are treated separately for state audit requirement purposes: Subsidized Child Care, TANF, and Foster Care and Adoption.

3.

Loans Outstanding Camden County had the following loan balances outstanding at June 30, 2013. These loan balances outstanding are also included in the federal expenditures presented in the schedule.

Program Title ARRA - Capitalization Grants for State Revolving Funds

Pass-through Grantor's Number E-SRG-T-09-0236

Amount Outstanding

Camden County Board of Commissioners AGENDA ITEM SUMMARY SHEET

4.B

Item Number:

New Business

Meeting Date: Attachments: Submitted By: January 6, 2014 1 (1 Pages) Michael Renshaw, County Manager

ITEM TITLE:

Camden County Schools Capital Funding Request **MOTION MADE** BY: S. Duckwall G. Meiggs M. McLain **R. Krainiak** C. Riggs **NO MOTION VOTE:** S. Duckwall G. Meiggs M. McLain R. Krainiak C. Riggs ABSENT **RECUSED**

SUMMARY:

On December 20, 2013 the County Manager received the attached capital funding request from Mr. Melvin Hawkins, School Superintendent. In his memo, Superintendent Hawkins requests the release of funds from those available through the Camden Plantation development agreement.

The proposed use of these funds, in an amount not to exceed \$10,000, is for the costs associated with the movement/relocation of electric and natural gas utilities in support of the expansion of the Grandy Primary School Cafeteria.

The Camden Plantation Capital Development account currently has a balance of \$300,000. The County manager has reviewed the Camden Plantation development agreement and has determined that the requested capital expenditure is a permitted expense.

RECOMMENDATION:

The County Manager recommends that the Board of Commissioners approve the requested expenditure of funds in order to move forward with the planned expansion of the Grandy Primary School Cafeteria.

138

Address 174 Hwy 343 North Camden, N.C. 27921-7549 Telephone (252) 335-0831 Fax (252) 331-2300 www.camden.k12.nc.us



Board Members G. Wayne White, Chair Dawn D. Jones, Vice Chair Christian A. Overton Chris M. Wilson Steve M. Needham

CAMDEN COUNTY BOARD OF EDUCATION

Melvin L. Hawkins, Superintendent

Memo

To: Camden County Commissioners

NO

- From: Melvin Hawkins, Superintendent
- Re: Request for Funds
- Date: December 20, 2013

As you are aware, Camden County Schools is planning to expand the Grandy Primary School cafeteria. We have already moved the mobile units but before any construction can begin, power lines and natural gas lines need to be relocated. We are requesting funds from the Camden Plantation source, not to exceed \$10,000 to pay for this project.

Thank you.

MH/ac

	ounty Board of Commissioners A ITEM SUMMARY SHEET	MOTION MADE BY: S. Duckwall G. Meiggs M. McLain R. Krainiak C. Riggs
Item Number:	4. C	NO MOTION
New Business		S. Duckwall
Meeting Date: Attachments: Submitted By:	January 6, 2014 3 (9 Pages) Donna Stewart, TDA Chair	G. Meiggs M. McLain R. Krainiak C. Riggs ABSENT RECUSED
ITEM TITLE:	Department of the Army License for the Operation/Maintenance of Interp Along the Atlantic Intracoastal Wate	oretive Sign

SUMMARY:

Donna Stewart, Chair of the Tourism Development Authority, will be presenting the attached license agreement for ingress and egress for the construction, operation, and maintenance of an interpretive sign depicting the Civil War Battle of South Mills.

(Dismal Swamp Canal, South Mills)

For several years the County and visitors have enjoyed the benefits of the existing interpretive sign marking the Battle of South Mills (see exhibits). The U.S Army Corps of Engineers (USACE) has recently required that the County enter in to a new lease/license agreement to allow said interpretive sign to continue to be displayed along the Dismal Swamp Canal.

The USACE has proposed the attached license agreement which will grant the County the ability to maintain the existing sign at its current location for a period of five (5) years, beginning February 1, 2014. There will be no additional costs associated with this new license agreement other than the normal routine maintenance of the sign.

RECOMMENDATION:

As Chair of the Camden Tourism Development Authority, Mrs. Stewart recommends that the Camden County Board of Commissioners authorize her to execute the license agreement as prepared by the USACE.

DEPARTMENT OF THE ARMY LICENSE ATLANTIC INTRACOASTAL WATERWAY DISMAL SWAMP CANAL SOUTH MILLS, CAMDEN COUNTY, NORTH CAROLINA

THE SECRETARY OF THE ARMY, hereinafter referred to as the Secretary, under authority of the general administrative authority of the Secretary, hereby grants to the COUNTY OF CAMDEN, a political subdivision of the State of North Carolina, with its principal office at 117 NC Highway 343, Camden, North Carolina 27921, hereinafter referred to as the grantee, a license for Ingress and Egress for the Construction, Operation, and Maintenance of a Sign Depicting the Civil War Battle of South Mills over, across, in and upon lands of the United States, as identified on EXHIBIT(S) "A", "A-1", and "B" attached hereto and made a part hereof, hereinafter referred to as the premises.

THIS LICENSE is granted subject to the following conditions.

1. TERM

This license is granted for a term of Five (5) years, beginning February 1, 2014, and ending January 31, 2019, but revocable at will by the Secretary.

2. CONSIDERATION

The consideration for this license shall be the construction, operation and maintenance of the premises for the benefit of the general public in accordance with the terms and conditions hereinafter set forth.

3. NOTICES

All correspondence and notices to be given pursuant to this license shall be addressed, if to the grantee to **the Chairman, Camden Tourism Development Authority, P.O. Box 190, Camden, North Carolina 27921** and if to the United States, to the District Engineer, Attention: Chief, Real Estate Division, Kansas City District, 860 Federal Building, 601 East 12th Street, Kansas City, Missouri 64106-2896; or as may from time to time otherwise be directed by the parties. Notice shall be deemed to have been duly given if and when enclosed in a properly sealed envelope, or wrapper, addressed as aforesaid, and deposited, postage prepaid, in a post office regularly maintained by the United States Postal Service.

4. AUTHORIZED REPRESENTATIVES

Except as otherwise specifically provided, any reference herein to "Secretary", "District Engineer", or "said officer" shall include their duly authorized representatives. Any reference to "grantee" shall include any duly authorized representatives. Any reference to "Operations Manager" shall be interpreted to be the Corps of Engineers Operations Manager, Dismal Swamp Canal, North Carolina, and include his/her duly authorized representatives.

5. SUPERVISION BY THE DISTRICT ENGINEER

The use and occupancy of the premises shall be subject to the general supervision and approval of the District Engineer, Norfolk District, hereinafter referred to as said officer, and subject to such rules and regulations as may be prescribed from time to time by said officer.

6. APPLICABLE LAWS AND REGULATIONS

The grantee shall comply with all applicable Federal, state, county and municipal laws, ordinances and regulations wherein the premises are located.

7. CONDITIONAL USE BY GRANTEE

The exercise of the privileges herein granted shall be:

- a. without cost or expense to the United States;
- b. subject to the right of the United States to improve, use or maintain the premises.
- c. subject to other outgrants of the United States on the premises.
- d. personal to the grantee, and this license, or any interest therein, may not be transferred or assigned.

8. CONDITION OF PREMISES

The grantee acknowledges that it has inspected the premises, knows its condition, and understands that the same is granted without any representations or warranties whatsoever and without any obligation on the part of the United States.

9. COST OF UTILITIES

The grantee shall pay the cost, as determined by the officer having immediate supervision over the premises, of producing and/or supplying any utilities and other services furnished by the Government or through Government-owned facilities for the use of the grantee, including the grantee's proportionate share of the cost of operation and maintenance of the Government-owned facilities by which such utilities or services are produced or supplied. The Government shall be under no obligation to furnish utilities or services. Payment shall be made in the manner prescribed by the officer having such jurisdiction.

10. PROTECTION OF PROPERTY

The grantee shall keep the premises in good order and in a clean, safe condition by and at the expense of the grantee. The grantee shall be responsible for any damage that may be caused to the property of the United States by the activities of the grantee under this license, and shall exercise due diligence in the protection of all property located on the premises against fire or damage from any and

all other causes. Any property of the United States damaged or destroyed by the grantee incident to the exercise of the privileges herein granted shall be promptly repaired or replaced by the grantee to a condition satisfactory to said officer, or at the election of said officer, reimbursement made therefor by the grantee in an amount necessary to restore or replace the property to a condition satisfactory to said officer.

11. INDEMNITY

The United States shall not be responsible for damages to property or injuries to persons which may arise from or be incident to the exercise of the privileges herein granted, or for damages to the property of the grantee, or for damages to the property or injuries to the person of the grantee's officers, agents, or employees or others who may be on the premises at their invitation or the invitation of any one of them, and the grantee shall hold the United States harmless from any and all such claims not including damages due to the fault or negligence of the United States or its contractors.

12. RESTORATION

On or before the expiration of this license or its termination by the grantee, the grantee shall vacate the premises, remove the property of the grantee, and restore the premises to a condition satisfactory to said officer. If, however, this license is revoked, the grantee shall vacate the premises, remove said property and restore the premises to the aforesaid condition within such time as the said officer may designate. In either event, if the grantee shall fail or neglect to remove said property and restore the officer, the property shall either become the property of the United States without compensation therefor, or said officer may cause the property to be removed and no claim for damages against the United States or its officers or agents shall be created by or made on account of such removal and restoration work. The grantee shall also pay the United States on demand any sum which may be expended by the United States after the expiration, revocation, or termination of this license in restoring the premises.

13. NON-DISCRIMINATION

a. The grantee shall not discriminate against any person or persons because of race, color, age, sex, handicap, national origin or religion.

b. The grantee, by acceptance of this license, is receiving a type of Federal assistance and, therefore, hereby gives assurance that it will comply with the provisions of Title VI of the Civil Rights Act of 1964 as amended (42 U.S.C. Section 2000d); the Age Discrimination Act of 1975 (42 U.S.C. Section 6102); the Rehabilitation Act of 1973, as amended (29 U.S.C. Section 794); and all requirements imposed by or pursuant to the Directive of the Department of Defense (32 CFR Part 195) issued as Department of Defense Directive 5500.11 and 1020.1, and Army Regulation 600-7. This assurance shall be binding on the grantee, its agents, successors, transferees, and assignees.

14. TERMINATION

This license may be terminated by the grantee at any time by giving the District Engineer at least ten (10) days notice in writing provided that no refund by the United States of any consideration previously paid shall be made and provided further, that in the event that said notice is not given at least

ten (10) days prior to the rental due date, the grantee shall be required to pay the consideration for the period shown in the Condition on CONSIDERATION.

15. ENVIRONMENTAL PROTECTION

a. Within the limits of their respective legal powers, the parties to this license shall protect the premises against pollution of its air, ground and water. The grantee shall comply with any laws, regulations, conditions, or instructions affecting the activity hereby authorized if and when issued by the Environmental Protection Agency, or any Federal, state, interstate or local governmental agency having jurisdiction to abate or prevent pollution. The disposal of any toxic or hazardous materials within the premises is specifically prohibited. Such regulations, conditions, or instructions in effect or prescribed by said Environmental Protection Agency, or any Federal, state, interstate or local governmental agency are hereby made a condition of this license. The grantee shall not discharge waste or effluent from the premises in such a manner that the discharge will contaminate streams or other bodies of water or otherwise become a public nuisance.

b. The grantee will use all reasonable means available to protect the environment and natural resources, and where damage nonetheless occurs from the grantee's activities, the grantee shall be liable to restore the damaged resources.

c. The grantee must obtain approval in writing from said officer before any pesticides or herbicides are applied to the premises.

16. HISTORIC PRESERVATION

The grantee shall not remove or disturb, or cause or permit to be removed or disturbed, any historical, archeological, architectural or other cultural artifacts, relics, remains or objects of antiquity. In the event such items are discovered on the premises, the grantee shall immediately notify said officer and protect the site and the material from further disturbance until said officer gives clearance to proceed.

17. DISCLAIMER

This license is effective only insofar as the rights of the United States in the premises are concerned; and the grantee shall obtain any permit or license which may be required by Federal, state, or local statute in connection with the use of the premises. It is understood that the granting of this license does not preclude the necessity of obtaining a Department of the Army permit for activities which involve the discharge of dredge or fill material or the placement of fixed structures in the waters of the United States, pursuant to the provisions of Section 10 of the Rivers and Harbors Act of 3 March 1899 (33 USC Section 403), and Section 404 of the Clean Waters Act (33 USC Section 1344).

18. SPECIAL CONDITIONS

In the event this license is renewed by a similar instrument, then Condition No. 12 hereof, will not be applicable.

THIS LICENSE is not subject to Title 10, United States Code, Section 2662, as amended.

IN WITNESS WHEREOF, I have hereunto set my hand by authority of the Secretary of the Army, this ______ day of ______, 20___.

DONNA L. CARRIER-TAL Chief, Real Estate Office Real Estate Contracting Officer

THIS LICENSE is also executed by the grantee this _____ day of _____, 20___.

COUNTY OF CAMDEN, NORTH CAROLINA

BY:_____

TITLE: _____

CERTIFICATE OF AUTHORITY

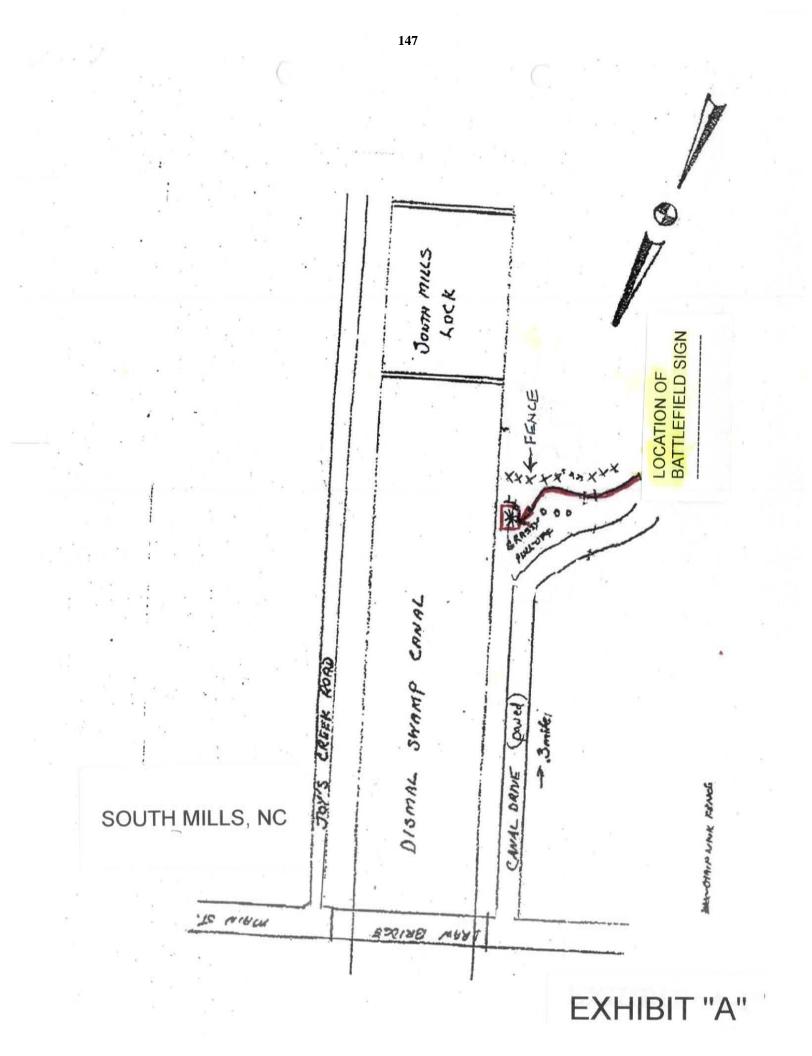
I (name) certify that I am the	(title) of
COUNTY OF CAMDEN, NORTH CAROLINA, that	(signator of outgrant)
who signed the foregoing instrument on behalf of the grantee was ther	1 (title
of signator of outgrant) of COUNTY OF CAMDEN, NORTH CAROLI	NA. I further certify that the said
officer was acting within the scope of powers delegated to this govern	ing body of the grantee in
executing said instrument.	


COUNTY OF CAMDEN, NORTH CAROLINA

Date:_____

Clerk or Appropriate Official

(AFFIX SEAL)







BURNSIDE EXPEDITION

Early in 1862, Union Gen. Ambrose E. Burnside led an expedition to secure the coast of North Carolina and occupy strategically important sites such as New Bern and Elizabeth City. After Burnside learned of the March 9 clash between USS Monitor and CSS Virginia (formerly Merrimack) in Hampton Roads, Virginia, he became concerned that Confederate ironclads might attack is right flank from Virginia via the smal Swamp Canal. He decided destroy these locks and close the



Gen. Jesse Reno

canal here. Burnside assigned Gen. Jesse L. Reno the task, and before dawn on April 19, Reno led a fourgun battery and more than 3,000 men north from Elizabeth City.

Three miles southeast of here, Reno encountered Confederate Col. Ambrose R. Wright's 3rd Georgia Regiment and North Carolina militiamen (about 750 altogether) in a ditch behind a fence, obscured by burning brush in another ditch in front. A Confederate battery commanded the road. After several hours of skirmishing, Union Col. Rush C. Hawkins ordered his 9th New York Zouaves to charge the battery, but strong Confederate fire drove them back with heavy casualties. After more fighting, Wright withdrew to Joy's Creek to await reinforcements and

more ammunition. The Federals bivouacked on the field but marched back to Elizabeth City during the night when rumors of a counterattack reached Reno. The canal remained intact, the Confederates lost only 28 killed and wounded, and the Federals suffered 127 casualties.



Col. Rush C. Hawkins, clad in the Zouaves' colorful uniform.

Reno's claims to the contrary, South Mills was clearly a Southern victory, but no Confederate ironclads ever used the canal and no serious threat was ever mounted to Burnside's flank from this direction.



South Mills engagement on Dismal Sw

4.D

Item Number:

New Business

Meeting Date: Attachments: Submitted By:

ITEM TITLE:

January 6, 2014 2 (2 Pages) Donna Stewart, TDA Chair

Land Gift to County, PIN 01.7998.00.53.5114.0000

MOTION MADE
BY:
S. Duckwall
G. Meiggs
M. McLain
R. Krainiak
C. Riggs
NO MOTION
VOTE:
S. Duckwall
G. Meiggs
M. McLain
R. Krainiak
C. Riggs
ABSENT
RECUSED

SUMMARY:

The County Tourism Development Authority recently contacted the owner of the above referenced property, Mrs. Fannie B. Moore, to inquire as to the possibility of utilizing the vacant property for the placement of historical interpretive markers reflecting the Battle of South Mills and the contributions of Moses Grandy and the historic Underground Railroad.

Mrs. Moore has since indicated that she is interested in donating the land as a gift to Camden County. The property is listed as a homesite of approximately one (1) acre and is currently valued at \$17,500. The property is situated near the intersection of Nosay Rd. and HWY 343 North.

The Camden Tourism Development Authority (TDA) is interested in accepting this donation and placing interpretive markers on the site for the enjoyment and education of residents and visitors.

Should the Board of Commissioners desire to proceed with accepting this land donation, the County Attorney has recommended that a notarized letter from the property owner Fannie B. Moore be requested indicating that she is donating said parcel and is the sole heir to the property.

The Camden TDA intends to place interpretive markers on the parcel for both the Battle of South Mills as well as Moses Grandy. The

Camden TDA will be responsible for the costs associated with the maintenance of the property and interpretive markers.

150

RECOMMENDATION:

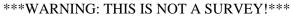
As Chair of the Camden Tourism Development Authority, Mrs. Stewart recommends that the Camden County Board of Commissioners authorize her to execute the license agreement as prepared by the USACE.

151

Called Col Call Cal Cal Coll 100 Notion Coll Call Call Call Call Call Call Call		Com los Comto	Nexth Care	Para	15PROPE	ERTY IMAGES	3		911 STREET ADDRESS		
MACES CANO MAGE CANO MAGE CANO DAT.709260.05.35.114.0000 1 or 1 1 <td< td=""><td></td><td>Camden County</td><td>, North Caro</td><td>шna</td><td></td><td>Contraction and the second</td><td></td><td></td><td>Y N</td><td></td></td<>		Camden County	, North Caro	шna		Contraction and the second			Y N		
OI. 7998.00.53,5114.0000 1 or 1 1 BARCO EMIA ROACH C/O FAMILE D BLODE F 0 BOX 3693 Image Found Image Found Image Found Image Found Image Found Image Found Image Found Image Found Image Found Image Found Image Found Image Found Image Found Image Found Image Found Image Found Image Found Image Found Image Found Image Found Image Found Image Found Image Found Image Found Image Found Image Found Image Found Image Found Image Found Image Found Image Found Image Found Image Found Image Found Image Found Image Found Image Found Image Found Image Found Image Found Image Found Image Found Image Found Image Found Image Found Image Found Image Found Image Found Image Found Image Found Image Found Image Found Image Found Image Found Image Found Image Found Image Found									PLAT 8K PG	EXEMPT	
ACCO ENTA FORMETCE 0 12724/2013 C/D FAMILE D RODER C/D FAMILE D RODER FO BOX 3593 CHULA VISTA (A 91905 No Image Found 0 12724/2013 No Image Found No Image Found No Image Found 0 12724/2013 Image Found No Image Found No Image Found 1000000000000000000000000000000000000									NEHDCODE	URDATED	
No Trade Description Section Social State Modelantion Section Social State Stat				I I				ACCOUNT			
Listen BROADE NOTE NOTE NOTE NOTE NOTE<			FORMATION					6	8		
P DIX 3693 CHULA VISTA CA 91909 NOTE		PROVE THE WEIGHT IN THE RECEIPTION OF THE RECEIP									
CHULA VISTA CA 91909 No Image Found NOTE: 0 Settle MORANDA 0 Settle MORANDA 0 0 Settle MORANDA No. Image Found MARE NAME No. Image Found Settle MORANDA MARE I Settle MORANDA Settle MORANDA Settle MORANDA <											
Interview Interview <t< td=""><td></td><td></td><td></td><td></td><td>No Im</td><td>age Found</td><td></td><td></td><td></td><td></td></t<>					No Im	age Found					
Idea BECRIFTON OF Idea BECRIFTON OF OUT OUT Display Display <thdisplay< t<="" td=""><td></td><td></td><td></td><td></td><td>140 111</td><td>lage i bullu</td><td></td><td></td><td></td><td></td></thdisplay<>					140 111	lage i bullu					
BUILDING MODIFIATON BUILDING MODIFIATON BUILDING MODIFIATON AFARE STRUCTURE STRUCTURE STRUCTURE CONSTRUM POURDATON OUNTRED POURDATON CONSTRUM POURDATON PRESTOR POURDATON PRESTOR PROFETTION PRESTOR PROFETTION PRESTOR PROFETTION PRESTOR PROFETTION PRESTOR PROFETTION PRESTOR PRESTORE PRESTORE		NO	TES								
BURDING MYOFMATON BURDING MYOFMATON BURDING MYOFMATON AVTE STRUCTURE STRUCTURE STRUCTURE CONSTRUM POUNDATON OUNTRED POUNDATON PROFE POUNDATON PROFE POUNDATON PROFE POUNDATON PROFE POUNDATON PROFE POUNDATON PROFE PROFE PROFE											
ULL DHO INFORMATION ULL DHO INFORMATION STRUCTURE STRUCTURE STRUCTURE 40 POURABIDINA COUNT IN CONTRACTOR UNL DHO INFORMATION - STRUCTURE STRUCTURE STRUCTURE - - POURABIDINA COUNT INFORMATION - - - STRUCTURE STRUCTURE STRUCTURE - - BOOT MATCHAL BPT CENTER 10 - - - MOOT MATCHAL BPT CENTER 10 - - - MOOT MATCHAL BPT CENTER 10 - - - - MOOT MATCHAL BPT CENTER 10 - - - - MOOT MATCHAL BPT CENTER 10 - - - - - MOOT MATCHAL BPT CENTER 10 - - - - - - - MOOT MATCHAL BPT CENTER - - - - - - - - - - - -	1	LEGAL DESCRI	PTION	LOT							
UNDER INFORMATION UNDER INFORMATION OTHER INFORMATION INFORME INFORMATION INFORME INFORMATION INFORME INFORMATION INFORMATION INFOR				0		ION .		BUILDIN	NG SKETCH		
STRUCTURE STRUE O.000 OULLEED					DATE	and a state of the					
CONNATON CONSTRE BOTSDAG GAAGE ROOTSTYLE YEAN BULT D NOO FATLE PRETURCE HOOME AATTE HANT THEL INTED INTERNATION INTERNATIONAL INTERNATION INTERNATIONAL INTERNATIONA					PRICE	\$O					
BYT SUBWA ORADE ROOT MATERNAL Oranae ROOT MATERNAL BPTCT PERTURY TO 1 RATE O.00 HEAT FREENCE MARCOND TOTALSPIT 0 ARE CODE DESCRIPTION R-3-2 11120 HOMES STITE (1 ACRE) 1.000 A VALUE TOTAL Land Value ZONE CODE DESCRIPTION IFRONT DEPTH UND USE TOTAL Land USE Value TOTAL ANDER MALLE TOTAL ANDER MALLE DESCRIPTION LENGTH UNITES ADJ BATE VALUE TOTAL ANDER MALLE DESCRIPTION LENGTH UNITES ADJ BATE VALUE TOTAL ANDER MALLE OUT NULDINGS Q				00	QUALIFIED	10					
OP PROFERING YEAR BUILT 0 ROOF MATERING BYTE O NOOF MATERING BYTE O NEED CODE MATCOND ARCOND TOTALOPTI 0 ARCES 1.000 ACCES 1.000 ZOME CODE DESCRIPTON FRONT DETTH UNITS NATE VALUE \$17,500 ACCES 1.000 ACCES 1.000 ACCES 1.000 ACCES 1.000 ACCES 1.000 ACCES 1.000 A \$17,500.00 \$17,500 DESCRIPTON LENGTH UNITS ADJEATE YEAR VALUE											
OPE ROOF MATERIAL EFFECTIVE (TAP (0) DET 100 MEDIPWILES DPT 0 FLOORING MATHE 0.00 MEDIPWILES PREPLICES HEAT FREPLICES HEAT FREPLICES HEAT FREPLICES HEAT FREPLICES HEAT FREPLICES HEAT TOTALSOFT 0 ACCES 1000 ACCES 1000 ACCES 1000 Total Land Value \$17,500 R-3-2 11120 HOMESTIE (1 ACRE) 1.000 A FR-3-2 11120 HOMESTIE (1 ACRE) 1.000 A R-3-2 1120 HOMESTIE (1 ACRE) 1.000 A FORTAL MULE COST NEW VALUE VEREFERENCES CODE DESCRIPTON UNDO ACIT, 500 OUT BULBINGS TOTAL MULE OUT BULBINGS VALUE TOTAL MALE TOTAL MULE OUT BULBINGS GOST NEW <											
INSURE FUNCTION OPATT 0 FLOOTING NATE 0.00 HEAT TUEL INSURE CODE INSURE TO TALSONT 0 ARCOND TOTALSONT 0 NATE VALUE ACCES LODO FOOTIDETTI UNTO NATE VALUE ACCES LODO TOTAL TOTAL ACRE 1.000 A \$17,500 ACCES LODO TOTAL Land Value \$17,500 ACCES LODO TOTAL Land Value \$17,500 ACCES LODO TOTAL Land Value \$17,500 R-3-2 LIL20 HOMESITE (1 ACRE) 1.000 A \$17,500.00 \$17,500 R-3-2 LIL20 HOMESITE (1 ACRE) 1.000 A \$17,500.00 \$17,500 CODE DESCRIPTON FRONT IDETTI UNTS AATE VALUE TOTAL NOTA \$17,500 \$17,500 \$17,500 \$2017 RATE COST NEW VALUE CODE DESCRIPTON IPRONTIDETTI UNTS AATE VALUE \$0017.7.500 \$17,500 DESCRIPTON											
FLOOTHNE NATES 0.00 MENT FREFLACES HENT FUEL TOTALSOFT 0 ARCOND TOTALSOFT 0 ZONE CODE DESCRPTON FRONT DEFTNI UNITS AATE VALUE 1.000 A SONE CODE DESCRPTON FRONT DEFTNI UNITS NATE VALUE SOFT SONE CODE DESCRPTON FRONT DEFTNI UNITS NATE VALUE SOFT SONE COST NEW VALUE TOTAL Land Value TOTAL AACE VALUE SOFT OUT SULDINGS OUT SULDINGS OUT SULDINGS ADJ PATE YEAR VALUE TOTAL VALUE TOTAL VALUE TOTAL VALUE TOTAL VALUE OUT SULDINGS QUI SULDING UNITS ADJ PATE YEAR VALUE TOTAL VALUE TOTAL VALUE TOTAL VALUE OUT SULDINGS QUI SULDING QUI SULDING QUI SULDING <td>G</td> <td></td> <td></td> <td></td> <td></td> <td></td> <td></td> <td></td> <td></td> <td></td>	G										
HEAT FUEL INCOUSE AR COND TOTALSOFT () ZONE CODE DESCRIPTON FRONT [DETTH] UNTS RATE VALUE VALUE ACTES 1.000 A SONE CODE DESCRIPTON FRONT [DETTH] UNTS RATE VALUE VALUE DESCRIPTON FRONT [DETTH] UNTS RATE VALUE VALUE DESCRIPTON FRONT [DETTH] UNTS RATE VALUE SOFT R-3-2 11120 HOMESITE (1 ACRE) 1.000 A 1.000 A \$17,500 VALUE SOFT R-3-2 11120 HOMESITE (1 ACRE) 1.000 A TOTAL ANCE TOTAL ANCE VALUE TOTAL ANCE OUT BULDINGS OUT BULDINGS VALUE TOTAL ANCE TOTAL ANCE VALUE OTHER FEATURES TOTAL SECTIONS VALUE TOTAL ANCE VALUE SOTAL ANCE				0							
HATTUE: Image: Construction of the sector of the secto	an l			0							
ZONE CODE DESCRIPTION FRONT Description Value R-3-2 11120 HOMESSITE (1 ACRE) 1.000 Å \$17,500.00 \$17,500 Acres 1.000 Total Land Value \$17,500 \$17,500 Acres 1.000 Total Land Value \$17,500 ZONE CODE DESCRIPTION FRONT DEPTH UNITS R-3-2 11120 HOMESSITE (1 ACRE) 1.000 Å \$17,500 ZONE CODE DESCRIPTION FRONT DEPTH UNITS RATE VALUE R-3-2 11120 HOMESSITE (1 ACRE) 1.000 Å \$17,500.00 \$17,500 DESCRIPTION SOFT RATE COST NEW VALUE OUT BUILDINGS OUT BUILDINGS OUT BUILDINGS Total Sections Value \$0 OUT BUILDINGS OUT BUILDINGS OUT BUILDINGS Total Sections Value \$0 OUT BUILDINGS OUT BUILDINGS \$0 OUT BUILDINGS \$0 OUT BUILDINGS	>		TINEFUNCES								
ZONE CODE DESCRIPTION FRONT Description VALUE R-3-2 11120 HOMESSITE (1 ACRE) 1.000 Å \$17,500.00 \$17,500 Acres 1.000 Total Land Value \$17,500 \$17,500 Acres 1.000 Total Land Value \$17,500 ZONE CODE DESCRIPTION FRONT DEPTH UNITS R-3-2 11120 HOMESSITE (1 ACRE) 1.000 Å \$17,500 ZONE CODE DESCRIPTION FRONT DEPTH UNITS RATE VALUE R-3-2 11120 HOMESSITE (1 ACRE) 1.000 Å \$17,500.00 \$17,500 \$0FT RATE COST NEW VALUE OUT BULDINGS OUT BULDINGS OUT BULDINGS Total Sections Value \$0 OUT BULDINGS Total Sections Value \$0 OUT BULDINGS Total PARCELVALUE OTAL PARCELVALUE Total Sections Value \$0 OUT BULDING \$0 OUT BULDINGS \$0 UNITS \$1,5,5,0,0,0			TOTALSOFT 0								
ZONE CODE DESCRIPTION FRONT DETH UNITS NATE VALUE Acres 1.000 A \$17,500.00 \$17,500 \$17,500 Acres 1.000 Total Land Value \$17,500 ZONE CODE DESCRIPTION FRONT DETH UNTS ZONE CODE DESCRIPTION FRONT DETH UNTS R-3-2 11120 HOMESSITE (1 ACRE) 1.000 A \$17,500.00 \$17,500 OUT BUILDINGS Total Land Use Value \$17,500 SOUTH SUCHAS OUT BUILDINGS Total Land Use Value \$17,500 OUT BUILDINGS ADJ RATE YEAR VALUE TOTAL VALUE TOTAL Sections Value \$0 TOTAL VALUE TOTAL Sections Value \$0 UND NICS \$0 OUT BUILDINGS \$17,500	2			AND	<i>i</i>						
Acres 1000 Total Land Value \$17,500 Acres 1000 Total Land Value \$17,500 20NE CODE DESCRIPTON IFRONT DEPTH NATE VALUE R-3-2 11120 HOMESSITE (1 ACRE) 1.000 A \$17,500 \$17,500 OUT BUILDINGS OUT BUILDINGS OUT BUILDINGS OUT BUILDINGS OUT BUILDINGS OTTAL Land Use Value \$17,500 OTTAL HANCEL VALUE OTHER FEATURES TOTAL VALUE OTTAL PARCEL VALUE OTTAL PARCEL VALUE OTTAL PARCEL VALUE OTTAL PARCEL VALUE OTTAL VALUE OTTAL PARCEL VALUE OTTAL VALUE		ZONE CODE DESCRIPTION	FRONT DEPTH	UNITS							
BUILDING SECTIONS ZONE CODE DESCRIPTION FRONT DEPTH UNITS RATE VALUE R-3-2 11120 HOMESITE (1 ACRE) 1.000 A \$17,500.00 \$17,500 Total Land Use Value \$17,500 OUT BUILDINGS OUT BUILDINGS OUT BUILDINGS OUT BUILDINGS OUT BUILDINGS OUT BUILDINGS OTHER FEATURES TOTAL PARCEL VALUE OTHER FEATURES TOTAL VALUE <th>-</th> <th>K-3-2 III20 HORESITE (I</th> <th>ACRE)</th> <th>1.000 A</th> <th>417,300.00</th> <th>417,300</th> <th></th> <th></th> <th></th> <th></th>	-	K-3-2 III20 HORESITE (I	ACRE)	1.000 A	417,300.00	417,300					
ZONE CODE DESCRIPTION FRONT [DEPTH] UNITS RATE VALUE R-3-2 11120 HOME SITE (1 ACRE) 1.000 Å \$17,500 \$17,500 Total Land Use Value \$17,500 OUT BUILDINGS OUT BUILDINGS OUT BUILDINGS OUT BUILDINGS OUT BUILDINGS OTHER FEATURES Total Sections Value OTHER FEATURES OTHER FEATURES <td co<="" th=""><th></th><th>Acres 1.000</th><th></th><th></th><th>Total Land Value</th><th>\$17,500</th><th></th><th>BULL DING</th><th>C OFOTIONO</th><th></th></td>	<th></th> <th>Acres 1.000</th> <th></th> <th></th> <th>Total Land Value</th> <th>\$17,500</th> <th></th> <th>BULL DING</th> <th>C OFOTIONO</th> <th></th>		Acres 1.000			Total Land Value	\$17,500		BULL DING	C OFOTIONO	
R-3-2 11120 HOMESITE (1 ACRE) 1.000 A \$17,500.00 \$17,500 Total Land Use Value \$17,500 OUT BUILDINGS DESCRIPTION LENGTH WIDTH UNITS ADJ RATE YEAR VALUE OTHER FEATURES TOTAL VALUE TOTAL VALUE TOTAL VALUE IAND \$17,500 ASSESSED VALUE \$17,500 OUT BUILDING \$0 UESS \$0 OUT BUILDING \$					DATE	HALLIE	DESCRIPTION			VALUE	
OUT BUILDINGS DESCRIPTION LENGTH WIDTH UNITS ADJ RATE YEAR VALUE OTHER FEATURES Total Sections Value \$0 TOTAL VALUE TOTAL PARCEL VALUE \$17,500 VALUE \$17,500 BUILDING \$0 LESS \$0 LESS \$0 TAXABLE \$17,500 TAXABLE \$17,500											
DESCRIPTION LENGTH WIDTH UNITS ADJ RATE YEAR VALUE OTHER FEATURES TOTAL VALUE TOTAL VALUE TOTAL PARCEL VALUE LAND \$17,500 VALUE \$17,500 VALUE \$17,500 ULSS \$0 ULSS					Total Land Use Va	lue \$17,500					
OTHER FEATURES TOTAL VALUE Total Sections Value \$0 LAND \$17,500 ASSESSED VALUE \$17,500 BUILDING \$0 LESS DEFFERED \$0 OUT BUILDINGS \$0 LESS DEFFERED \$0					ATE YEAR	VALUE					
TOTAL PARCEL VALUE LAND \$17,500 ASSESSED \$17,500 BUILDING \$0 LESS \$0 OUT BUILDINGS \$0 DEFFERED \$0 TAXABLE \$17,500 \$17,500			Velace to construct the second	14 - 14 - 14 - 14 - 14 - 14 - 14 - 14 -	9455 (9 145-146 (n	Childhen		Total	Sections Valu	e \$0	
LAND \$17,500 ASSESSED VALUE \$17,500 BUILDING \$0 LESS \$0 OUT BUILDINGS \$0 DEFFERED \$0 TAXABLE \$17,500							TOTALVALUE	10 A. C.	Contraction (Contraction) (Contraction)		
BUILDING \$U LESS \$C OUT BUILDINGS \$0 DEFFERED \$C TAXABLE \$17,500							LAND	617 500	ASSESSED	ANDUROS	
OUT BUILDINGS \$0 DEFFERED \$0 TAXABLE \$17,500									VALUE	10 60 60	
TAXABLE \$17.500						5			DEFFERED	\$0	
							00100100100	90		015 500	
				Tota	1 Out Building Value	\$0				\$17,500	

GoMAPS - Camden County NC Public Access





This map is prepared for the inventory of real property found within this jurisdiction, and is compiled from recorded deeds, plats, and other public records and data. Users of this map are hereby notified that the aforementioned public primary information sources should be consulted for verification of the information contained on this map. The County and mapping company assume no legal responsibility for the information contained on this map.

Item Number:

4.E

New Business

Meeting Date: Attachments: Submitted By: January 6, 2014 10 (10 Pages) Tax Administration

ITEM TITLE:

Monthly Tax Report

MOTION MADE BY: S. Duckwall G. Meiggs M. McLain R. Krainiak C. Riggs NO MOTION **VOTE:** S. Duckwall G. Meiggs M. McLain R. Krainiak C. Riggs ABSENT RECUSED

SUMMARY:

Monthly Tax Report for October & November 2013.

RECOMMENDATION:

Review & Approve.

MONTHLY REPORT OF THE TAX ADMINISTRATOR TO THE CAMDEN COUNTY BOARD OF COMMISSIONERS

OUTSTANDING TAX DELINQUENCIES BY YEAR

<u>YEAR</u>	REAL PROPERTY	PERSONAL PROPERTY
2012	143,851.73	46,661.27
2011	64,814.54	23,427.22
2010	37,582.18	16,417.34
2009	17,089.91	15,120.10
2008	12,912.29	6,777.69
2007	9,516.80	10,511.36
2006	2,882.63	14,653.98
2005	2,179.23	27,137.24
2004	1,111.91	12,249.59
2003	959.38	11,212.34

TOTAL REAL PROPERTY TAX UNCOLLECTED	292,900.60
TOTAL PERSONAL PROPERTY UNCOLLECTED	184,168.13
TEN YEAR PERCENTAGE COLLECTION RATE	99.28%
COLLECTION FOR 2013 vs. 2012	25,246.93 vs. 14,555.93

LAST 3 YEARS PERCENTAGE COLLECTION RATE

2012	97.32%
2011	98.75%
2010	99.28%

THIRTY LARGEST UNPAID ACCOUNTS

SEE ATTACHMENT "A"

THIRTY OLDEST UNPAID ACCOUNTS

SEE ATTACHMENT "B"

EFFORTS AT COLLECTION IN THE LAST 30 DAYS ENDING October ,2013 BY TAX ADMINISTRATOR

NUMBER DELINQUENCY NOTICES SENT 270 FOLLOWUP REQUESTS FOR PAYMENT SENT 58 NUMBER OF WAGE GARNISHMENTS ISSUED 13 NUMBER OF BANK GARNISHMENTS ISSUED 2 NUMBER OF PERSONAL PHONE CALLS MADE BY TAX ADMINISTRATOR 22 TO DELINQUENT TAXPAYER NUMBER OF PERSONAL VISITS CONDUCTED (COUNTY OFFICES) 0 PAYMENT AGREEMENTS PREPARED UNDER AUTHORITY OF 1 TAX ADMINISTRATOR NUMBER OF PAYMENT AGREEMENTS RECOMMENDED TO 2 COUNTY ATTORNEY NUMBER OF CASES TURNED OVER TO COUNTY ATTORNEY FOR 0 COLLECTION (I.D. AND STATUS) REQUEST FOR EXECUTION FILES WITH CLERK OF COURTS 4 2 NUMBER OF JUDGMENTS FILED

Unpaid Amount	YrsDlq	Taxpayer Name
21,488.38	1	HALSTEAD VENTURE PARTNERS, LLC
10,168.99	3	GILBERT WAYNE OVERTON &
8,242.50	2	POTOMAC TIMBER INVESTMENTS #17
7,239.96	6	CHARLES MILLER HEIRS
7,058.25	4	KIMBERLEE SAWYER
6,806.74	1	EFFIE PAULINE CREEKMORE
6,120.64	б	SEAMARK INC.

9

5

3

Э.

4

1

6

6

1

3

6

1.

6

3

5

5

6

1 2 3

2

1

3

6,094.37

5,971.73

5,195.70

5,000.38

4,509.02

4,138,45

3,884.87

3,765.62

3,506.12

3,438.36

3,385.04

3,323.63 2,951.70 2,795.19

2,771.10

2,734.32

2,630.58 2,589.92

2,567.46 2,442.06

2,417.47 2,298.42 2,170.80

City	Property Address
("'A A #'A #'A #'A #'A #'A #'A #'A #'A #'A	407 DEC TRE R
CAMDEN SHILOH	431 158 US W 187 THOMAS POINT RD
CONTRO MELLO	UOUCECUOE DD
SOUTH MILLS	
SOUTH MILLS	NURDESHUE KU
CANDEN	
CAMDAN	100 100 LOO LO LO LICITEV DO
CRATION CRAINER	HORSESHOE RD 113 GLEN DR 258 158 US E HOLLY RD 171 NECK RD 102 HORSESHOE RD 150 SAND HILLS RD 101 RIVER RD 1289 343 HWY N 1299 CULPEPPER RD
CONTRA MILLS	102 UNDER DAR DA
CAMDEN	ICZ HORDBOHOL RD
CAMDEN	100 BAND HILLS KD
COUTH MILLS	104 ALVER RD 1099 343 BWV N
SOUTH MILLS	199 CULPEPPER RD
SOUTH MILLS	199CULPEPPER RDHORSESHOE RD253WICKHAM RD453NECK RD263BELCROSS RD168BUSHELL RD113TROTMAN RD127ALDER BRANCH RD214HORSESHOE RD304343HWY S215SCOTLAND RD117OTTERS PL
SETLOR	253 WTCKHAM RD
SHILOH	453 NECK RD
CAMDEN	263 BELCROSS RD
CAMDEN	168 BUSHELL RD
SHILOH	113 TROTMAN RD
SHILOH	127 ALDER BRANCH RD
SOUTH MILLS	214 HORSESHOE RD
CAMDEN	304 343 HWY 5
CAMDEN	215 SCOTLAND RD
SOUTH MILLS	117 OTTERS PL
SHILOH	103 WESLEY RD
CAMDEN	144 GUMBERRY RD
SHILOH	111 CATALAN DR
SHILOH	112 HIGH RD
SOUTH MILLS SHILOH CAMDEN SHILOH CAMDEN SHILOH	SCOTLAND RD
SHILOH	

11/01/13 06:57:10

Roll Parcel Number

02-8923-00-19-3774.0000

03-8971-00-12-0477.0000

01-7979-00-61-7358.0000

01-7989-00-01-1714.0000

03-8953-03-12-3791.0000

02-8935-02-76-2934.0000

03-8899-00-45-2682.0000 03-8952-00-95-8737.0000

01-7989-03-30-8984.0000

02-8944-00-31-2148.0000 02-8943-01-26-3088.0000

01-7998-01-08-8621.0000

01-7080-00-49-5646.0000 01-7989-00-12-0137.0000 03-8962-00-56-7217.0000

03-8962-00-55-2255.0000

02-8945-00-54-1099.0000

02-8945-00-41-2060.0000

03-8953-04-81-9832.0000

03-8972-00-56-9710.1000

01-7979-00-94-6193.0000

02-8944-00-14-2949.0000

02-8936-00-00-8926.0000

01-7080-00-62-1977,0000 03-8972-00-51-8423.0000 02-8935-03-42-2055.0000 03-8990-00-08-7291.0000

03-9809-00-23-8838.0000

02-8936-00-21-4428.0000

03-8952-01-49-1090.0000

_ _ .. _

Я

R

R

R

R

R

R

R

R

R

R

Ŕ

R

R

R

R

R

R

R

Ŕ

R

R 祝

R

裦

R

R

R

Я

R

Delinquencies Top-30 Unpaid

ł

AUDREY TILLETT WILLIE LAVERNE TURNER

TONYA HUGHES HARRIS

LASELLE ETHERIDGE SR.

MAIDIA S. CECIL HEIRS JAMES D. FORBES 11

HERSEY LYN BARBER

RUBY BAUM BARNES

BRITTON OVERTON

WILLIAM DAVID BYRUM

CAROLYN MCDANIEL

JOYCE G. MOORE JAMES E RHODES

ODELL TRAFTON

SEVEN FINANCIAL MANAGEMENT WILLIE L. TURNER ETAL JANICE L CALDWELL BERTIE TAYLOR HEIRS

VERNON L. & EDITH W. SYLVESTER

GERTIE LEE & JONOLA T ROUNTREE

SANDERS CROSSING OF CAMDEN CO

DRACHMA, INC & SIMSON BAAI, LLC

CARL HARRINGTON

Roll	Parcel Number	YrsDlq	Unpaid Amount	Taxpayer Name	City	Property Address
R	03~8899~00-45-2682.0000	± 9	6,120.64	SEAMARK INC.	SHILOH	HOLLY RD
Ŕ	03-8952-00-95-8737.0000	á	6,094.37	AUDREY TILLETT	SHILOH	171 NECK RD
ŝ	01-7989-00-12-0137.0000	á	3,884.87	BERTIE TAYLOR HEIRS	SOUTH MILLS	HORSESHOE RD
â	03-8962-00-56-7217.0000	á	3,765.62	TONYA HUGHES HARRIS	SHILOH	253 WICKHAM RD
я я	03-8943-04-93-8214.0000	á	1,848.36	L. P. JORDAN HEIRS	SHILOH	108 CAMDEN AVE
Ŕ	01-7090-00-60-5052.0000	ģ	926.12	JOE GRIFFIN HEIRS	SOUTH MILLS	117 GRIFFIN RD
2	02~8955-00-13-7846.0000	9 G	566.99	MARIE MERCER	CAMDEN	IVY NECK RD
Ŕ	03-9809-00-45-1097.0000	á	242,63	MICHAEL OBER	SHILOH	CENTERPOINT RD
R	01-7090-00-95-5262.0000	á	215.04	JOHN F. SAWYER HEIRS	SOUTH MILL	OLD SWAMP RD
R	03-8980-00-61-1968,0000	á	173.82	WILLIAMSBURG VACATION	SHILOH	CAMDEN POINT RD
	03-9809-00-17-2462.0000	á	111.51	TODD ALLEN RIGGS		LITTLE CREEK RD
R	01-7998-01-08-8621.0000	ล์	4,509.02	WILLIE L. TURNER ETAL		1289 343 NC N
R	01-7999-00-32-3510.0000	Ř	1,542.92	LEAH BARCO	SOUTH MILLS	195 BUNKER HILL RD
R	02-8936-00-24-7426,0000	8	507.86	BERNICE PUGH	CAMDEN	113 BOURBON ST
R	01-7989-03-30-8984.0000	ž	5,971.73	WILLIE LAVERNE TURNER	SOUTH MILLS	102 HORSESHOE RD
ĸ	02-8945-00-41-2060.0000	7	3,385.04	LASELLE ETHERIDGE SR.		168 BUSHELL RD
R	02-8936-00-00-8926.0000	7	2,734.32	ODELL TRAFTON	CAMDEN CAMDEN	215 SCOTLAND RD
R	01-7999-00-12-8596.0000	7	1,251.84	MOSES MITCHELL HEIRS	SOUTH MILLS	165 BUNKER HILL RD
R	01-7989-04-60-1954.0000	7	859.60	CHRISTINE RIDDICK	SOUTH MILLS	105 BLOODFIELD RD
R	03-8965-00-62-8349.0000	7	814.85	JAMES R. WILLIAMS	SHILOH	SANDY HOOK RD
R	03-8899-00-07-8529.0000	7	298.08	FAUL ALLAIRE	SHILOH	SNAPDRAGON
R	03-8899-00-37-0046.0000	7	124.32	ELIZABETH LONG	SHILOH	HIBISCUS
R	01-7989-00-01-1714.0000	6	7,239.96	CHARLES MILLER HEIRS	SOUTH MILLS	HORSESHOE RD
R	03-8972-00-56-9710.1000	6	2,951.70	JAMES D. FORBES II	SHILOH	127 ALDER BRANCH RD
R	02-8944-00-14-2949.0000	6	2,771.10	RUBY BAUM BARNES	CAMDEN	304 343 HWY S
R	01-7080-00-62-1977.0000	6	2,630,58	SANDERS CROSSING OF CAMDEN CO	SOUTH MILLS	117 OTTERS PL
R.	01-7989-04-60-0149.0000	6	2,030.57	CHARLES TURNER	SOUTH MILLS	111 COMMUNITY DR
R	02-8934-04-71-8470.0000	6	2,017.02	JAMES MILTON JONES ETAL	CAMDEN	267 COUNTRY CLUB RD
R	01-7988-00-91-0179.0001	6	1,302.14	THOMAS L. BROTHERS HEIRS	SOUTH MILLS	
R	02-8935-01-19-4055.0000	6	866.77	ANDERSON CARTWRIGHT SR.	CAMDEN	271 SLEEPY HOLLOW RD

11/01/13 06:57:11

Delinquencies Top-30 Oldest

" B" From Marthy

].

MONTHLY REPORT OF THE TAX ADMINISTRATOR TO THE CAMDEN COUNTY BOARD OF COMMISSIONERS

OUTSTANDING TAX DELINQUENCIES BY YEAR

<u>YEAR</u>	REAL PROPERTY	PERSONAL PROPERTY
2012	132,228.41	42,979.78
2011	59,325.36	23,112.93
2010	34,520.33	16,417.34
2009	15,464.69	15,120.10
2008	12,027.15	6,777.69
2007	9,295.87	10,511.36
2006	2,879.15	14,653.98
2005	2,179.23	27,053.20
2004	1,111.91	12,249.59
2003	959.38	11,212.34

TOTAL REAL PROPERTY TAX UNCOLLECTED	269,991.48
TOTAL PERSONAL PROPERTY UNCOLLECTED	180,088.31
TEN YEAR PERCENTAGE COLLECTION RATE	99.32%
COLLECTION FOR 2013 vs. 2012	15,219.75 vs. 10,294.26

LAST 3 YEARS PERCENTAGE COLLECTION RATE

2012	97.53%
2011	98.83%
2010	99.32%

THIRTY LARGEST UNPAID ACCOUNTS

SEE ATTACHMENT "A"

THIRTY OLDEST UNPAID ACCOUNTS

SEE ATTACHMENT "B"

EFFORTS AT COLLECTION IN THE LAST 30 DAYS ENDING November ,2013 BY TAX ADMINISTRATOR

NUMBER DELINQUENCY NOTICES SENT 234 FOLLOWUP REQUESTS FOR PAYMENT SENT 44 NUMBER OF WAGE GARNISHMENTS ISSUED 13 NUMBER OF BANK GARNISHMENTS ISSUED 2 NUMBER OF PERSONAL PHONE CALLS MADE BY TAX ADMINISTRATOR 23 TO DELINQUENT TAXPAYER NUMBER OF PERSONAL VISITS CONDUCTED (COUNTY OFFICES) 0 PAYMENT AGREEMENTS PREPARED UNDER AUTHORITY OF 1 TAX ADMINISTRATOR NUMBER OF PAYMENT AGREEMENTS RECOMMENDED TO 0 COUNTY ATTORNEY NUMBER OF CASES TURNED OVER TO COUNTY ATTORNEY FOR 2 COLLECTION (I.D. AND STATUS) REQUEST FOR EXECUTION FILES WITH CLERK OF COURTS 4 3 NUMBER OF JUDGMENTS FILED

Roll	Parcel Number	Unpaid Amount	YrsDlq	Taxpayer Name	City	Property Address
R	02-8923-00-19-3774.0000	21,488.38	3	HALSTEAD VENTURE PARTNERS, LLC	CAMDEN	431 158 US W
R	03-8971-00-12-0477.0000	9,949.34	3	GILBERT WAYNE OVERTON &	SHILOH	187 THOMAS POINT RD
Я	01-7979-00-61-7358.0000	8,242.50	2	POTOMAC TIMBER INVESTMENTS #17		HORSESHOE RD
兌	01-7989-00-01-1714.0000	7,239.96	6	CHARLES MILLER HEIRS	SOUTH MILLS	HORSESHOE RD
R	03-8953-03-12-3791.0000	7,058.25	4	KIMBERLEE SAWYER	SHILOH	113 GLEN DR
R	02-8935-02-76-2934,0000	6,806.74	ï	EFFIE PAULINE CREEKMORE	CAMDEN	258 158 US E
R	03-8899-00-45-2682.0000	6,120.64	6	SEAMARK INC.	SHILOH	HOLLY RD
R	03-8952-00-95-8737,0000	6,094.37	9	AUDREY TILLETT	SHILOH SHILOH	171 NECK RD
R	01-7989-03-30-8984.0000	5,971.73	5	WILLIE LAVERNE TURNER	SOUTH MILLS	102 HORSESHOE RD
ĸ	01-7998-01-08-8621.0000	4,509.02	4	WILLIE L. TURNER ETAL	SOUTH MILLS	1289 343 HWY N
R	01-7080-00-49-5646.0000	4,138.45	1	JANICE L CALDWELL	SOUTH MILLS	199 CULPEPPER RD
R	01-7989-00-12-0137.0000	3,884.87	6 6	BERT1E TAYLOR HEIRS	SOUTH MILLS	HORSESHOE RD
R	03-8962-00-56-7217.0000	3,765.62	6	TONYA HUGHES HARRIS	SHILOH	253 WICKHAM RD
R	02-8943-01-26-3088.0000	3,517.80	1	SEVEN FINANCIAL MANAGEMENT	CAMDEN	101 RIVER RD
8	03-8962-00-55-2255.0000	3,469.53	l	VERNON L. & EDITH W. SYLVESTER	SH1LOH	453 NECK RD
R	02-8945-00-54-1099.0000	3,438.36	.3	GERTIE LEE & JONOLA T ROUNTREE	CAMDEN	263 BELCROSS RD
R	02.8945-00-41-2060.0000	3,385.04	6	LASELLE ETHERIDGE SR.	CAMDEN	168 BUSHELL RD
R	03-8953-04-81-9832.0000	3,323.63	1.	MAIDIA S. CECIL HEIRS	SHILOH	113 TROTMAN RD
R	03-8972-00-56-9710.1000	2,951.70	6	JAMES D. FORBES II	SHILOH	127 ALDER BRANCH RD
R	01-7979-00-94-6193.0000	2,795.19	3	JAMES D. FORBES II HERSEY LYN BARBER ODELL TRAFTON	SOUTH MILLS	214 HORSESHOE RD
R	02-8936-00-00-8926.0000	2,734.32	5	000000 11011 1011	C'TT 77 120 811 1	215 SCOTLAND RD
R	01-7080-00-62-1977.0000	2,630.58	6	SANDERS CROSSING OF CAMDEN CO	SOUTH MILLS	117 OTTERS PL
R	03-8972-00-51-8423.0000	2,589.92	1	BRITTON OVERTON	SHILOH	103 WESLEY RD
R	02-8935-03-42-2055.0000	2,567.46	2	JOYCE G. MOORE	CAMDEN	144 GUMBERRY RD
R	03-8990-00-08-7291.0000	2,442.06	3	JAMES E RHODES WILLIAM DAVID BYRUM	SHILOH	111 CATALAN DR
R.	03-9809-00-23-8838.0000	2,417.47	2		SHILOH	112 HIGH RD
8	02~8936-00-21-4428.0000	2,298.42	i	CAROLYN MCDANIEL	CAMDEN	SCOTLAND RD
ĸ	03-8952-01-49-1090,0000	2,170.80	3	DRACHMA, INC & SIMSON BAAI, LLC		343 HWY S
R	02-8944-00-21-8404.0000	2,111.46	1	CARL HARRINGTON	CAMDEN	SAND HILLS RD
к	01-7989-04-60-0149.0000	2,030.57	5	CHARLES TURNER	SOUTH MILLS	111 COMMUNITY DR

Attacking "A

N.

Delinquencies Top-30 Unpaid

164

Roll	Parcel Number	YrsDlq	Unpaid Amount	Taxpayer Name	City	Property Address
2	03-8899-00-45-2682.0000 03-8952-00-95-8737.0000 01-7989-00-12-0137.0000 03-8962-00-56-7217.0000		6,120.64	SEAMARK INC.	SHILOH	HOLLY RD
R	03-8952-00-95-8737 0000	á	6,094.37	AUDREV TILLETT	SHILOH	171 NECK RD
R	01-7989-00-12-0137 0000	ģ	3,884.87	REDTTE TAVIAS UFIDO	SOUTH MILLS	HORSESHOE RD
R	03-8962-00-56-7217.0000	9 9 9	3,765.62	TANVA UTCHVQ UADDIQ	SHILOH	253 WICKHAM RD
R	03-8943-04-93-8214.0000	á	1,848.36		SHILOH	108 CAMDEN AVE
R	01-7090-00-60-5052.0000	á	926.12	THE ODIEDIN BUIDC	SOUTH MILLS	117 GRIFFIN RD
Ŕ	02-8955-00-13-7846.0000	9 9 9	566.99	SEAMARK INC. AUDREY TILLETT BERTIE TAYLOR HEIRS TONYA HUGHES HARRIS L. P. JORDAN HEIRS JOE GRIFFIN HEIRS MARIE MERCER MICHAEL OBER	CAMDEN	IVY NECK RD
R	03-9809-00-45-1097.0000	ģ	242.63	MTCUARI ABD	SHILOH	CENTERPOINT RD
Ŕ	01-7090-00-95-5262.0000	á	215.04	MICHAEL OBER JOHN F. SAWYER HEIRS	SOUTE MILL	OLD SWAMP RD
R	03-8980-00-61-1968.0000		173.82		CUTION PLUM	CAMDEN POINT RD
R	03-9809-00-17-2462.0000	ģ	111 51	WILLIAMSBURG VACATION TODD ALLEN RIGGS WILLIE L. TURNER ETAL	SHILOH SHILOH SOUTH MILLS	LITTLE CREEK RD
R	01-7998-01-08-8621.0000	á	111.51 4,509.02	10000 FLEMMAR RELOVED DWAY	COUTER MILLS	ADDO DAD MON
R	01-7999-00-32-3510.0000	Ř	1,542.92	LEAN RADCO	SOUTH MILLS	1289 343 NC N 195 BUNKER HILL RD
R	02-8936-00-24-7426.0000	š	507.86	LEAH BARCO BERNICE PUGH	CAMDEN	113 BOURBON ST
R	01-7989-03-30-8984.0000	ž	5,971.73	WILLIE LAVERNE TURNER	SOUTH MILLS	102 HORSESHOE RD
R	02-8945-00-41-2060.0000	÷7	3,385.04	LAQUITE ETHEDINCE QD	CAMDEN	168 BUSHELI, RD
R	02-8936-00-00-8926.0000	÷	2,734.32	LASELLE ETHERIDGE SR. ODELL TRAFTON MOSES MITCHELL HEIRS CHRISTINE RIDDICK	CAMDEN CAMDEN	
R	01-7999-00-12-8596.0000	÷	1,251.84	MAGES MUTAUSII, SETES	SOUTH MILLS	215 SCOTLAND RD
R	01-7989-04-60-1954.0000	7	859.60	CHORDED NETCHERE NELLAR	SOUTH MILLS	
R	03-8965-00-62-8349.0000	2	814.85	JAMES R. WILLIAMS	SHILOH	
R	03-8899-00-07-8529.0000	÷	298.08	PAUL ALLAIRE		SANDY HOOK RD
R	03-8899-00-37-0046.0000	÷	124,32	FLIZABETH LONG	SHILOH SHILOH	SNAPDRAGON HIBISCUS
R	01-7989-00-01-1714.0000	ģ	7,239.96	CHARLES MILLER HEIRS	SOUTH MILLS	
Ŕ	03-8972-00-56-9710.1000	6	2,951.70	JAMES D. FORBES II		HORSESHOE RD
Ŕ	01-7080-00-62-1977.0000	Š	2,630.58	SANDERS CROSSING OF CAMDEN CO	SHILOH SOUTH MILLS	127 ALDER BRANCH RD
R	01-7989-04-60-0149.0000	ě	2,030.57	CHARDERS CRUSSING OF CARDEN CC	SOUIM MILLS	117 OTTERS PL
R	02-8934-04-71-8470.0000	с А	2,017,02	CHARLES TURNER JAMES MILTON JONES ETAL	SOUTH MILLS	111 COMMUNITY DR
R	01-7988-00-91-0179.0001	š	1,302.14	THOMAS L. BROTHERS HEIRS	CAMDEN	267 COUNTRY CLUB RD
R	02-8935-01-19-4055.0000	é	866.77	ANDERSON CARTWRIGHT SR.	SOUTH MILLS	
Ŕ	01-7988-00-14-1370.0000	0 A	613,05	ISAAC COSTON	CAMDEN SOUTH MILLS	271 SLEEPY HOLLOW RD
	** **** ** ***********	0	010.00	NOTGOD JAMAGA	SOOTE MIRTS	NORTH SIDE RD

12/02/13 07:55:30

Delinguencies Top-30 Oldest

Q " powyouth A

1

5.A

Item Number:

Board Appointments

Meeting Date: Attachments: Submitted By: January 6, 2014 2 (2 Pages) Administration

ITEM TITLE:

North River Watershed Advisory Committee Appointments

SUMMARY:

Troy Leary and Dewane Berry have filed volunteer forms for and need to be appointed to the North River Watershed Advisory Committee.

RECOMMENDATION:

Review & Approve.

MOTION MADE BY: S. Duckwall G. Meiggs M. McLain R. Krainiak C. Riggs **NO MOTION VOTE:** S. Duckwall G. Meiggs M. McLain R. Krainiak C. Riggs ABSENT **RECUSED**



Application for Citizen Service - Volunteer Form

If you are a citizen of Camden County and would like to serve on one of the County's boards or commissions, please complete this application and return it to the County Manager's Office, 330 East HWY 158, mail to P.O. Box 190, Camden, North Carolina 27921 or e-mail; mrenshaw@camdencountync.gov.

Please identify any talent, interest, skill, experience or educational preparation which might be helpful to a board or commission:

Board or Commissions upon which you are interested in serving:

North River Watershed Advisory Committee

As a member of a Board or Commission, you will be expected to attend at least 75% of the meetings. Please note the by-laws of some Boards and Commissions limit the number of terms served. This application is a notification of your interest to serve on a Board or Commission to be considered by the Board of Commissioners when a vacancy occurs. Thanks for your interest in Camden County government.

Signature	, heavy	Date _	//	15	13
6	1 0				
Created 8/11/2009					

166



167

Application for Citizen Service - Volunteer Form

If you are a citizen of Camden County and would like to serve on one of the County's boards or commissions, please complete this application and return it to the County Manager's Office, 330 East HWY 158, mail to P.O. Box 190, Camden, North Carolina 27921 or e-mail; <u>mrenshaw@camdencountync.gov.</u>

Name Dewane Berry
Mailing Address P.O. Box 63
Township you live in: Camden
Telephone (home)
Email address
Are you a registered voter? Yes No
Have you ever been convicted of a felony? Yes
Please identify any talent, interest, skill, experience or educational preparation which might be helpful to a commission: Know the area problems well
Board or Commissions upon which you are interested in serving:

North River Watershed Advisory Committee

As a member of a Board or Commission, you will be expected to attend at least 75% of the meetings. Please note the by-laws of some Boards and Commissions limit the number of terms served. This application is a notification of your interest to serve on a Board or Commission to be considered by the Board of Commissioners when a vacancy occurs. Thanks for your interest in Camden County government.

board or

evane Kem ____ Date ____/2-16-13 Signature

Created 8/11/2009

5.B

Item Number:

Board Appointments

Meeting Date: Attachments: Submitted By: January 6, 2014 1 (1 Pages) Administration

ITEM TITLE:

Albemarle Commission Reappointment

MOTION MADE BY: S. Duckwall G. Meiggs M. McLain R. Krainiak C. Riggs **NO MOTION VOTE:** S. Duckwall G. Meiggs M. McLain R. Krainiak C. Riggs ABSENT RECUSED

SUMMARY:

The Albemarle Commission Board is requesting the re-appointment of Vice Chairman Michael McLain.

RECOMMENDATION:

Review & Approve.

Tracey Johnson

Board Chair

169





Bert Banks Executive Director

December 2, 2013

Mr. Michael R. Renshaw, Manager Camden County P.O. Box 190 Camden, NC 27921

Dear Mr. Renshaw:

Camden County's representative on the Albemarle Commission Board is Michael McLain who replaced Clayton Riggs whose term was scheduled to end December 31, 2013. Mr. McLain, if your Board chooses, can be appointed to serve the next two years (2014-2015) or another elected official can be selected to serve.

Since Camden's at-large term has expired, Mr. Bill Norton will be coming off the Board.

If you could notify us in writing of your Board's appointment selection, it would be appreciated.

I look forward to hearing from you.

Sincerely, the Menal

Ruth Mengel Clerk to the Board

CC: Camden County Clerk to the Board

512 South Church Street P.O. Box 646 Hertford, NC 27944 Phone: 252-426-5753 Fax: 252-426-5435 www.albernarlecommission.org

Proudly serving Northeastern NC Counties: Camden, Chowan, Currituck, Dare, Gates, Hyde, Pasquotank, Perquimans, Tyrrell and Washington

Item Number:

6.A

Consent Agenda

Meeting Date: Attachments: Submitted By: January 6, 2014 1 (1 Pages) Finance Department

ITEM TITLE:

Budget Amendments

MOTION MADE BY: S. Duckwall G. Meiggs M. McLain R. Krainiak C. Riggs NO MOTION **VOTE:** S. Duckwall G. Meiggs M. McLain R. Krainiak C. Riggs ABSENT RECUSED

SUMMARY:

2013-2014-BA013

JCPC Budget Revisions

RECOMMENDATION:

Review & Approve.

2013-14-BA017 CAMDEN COUNTY BUDGET AMENDMENT

BE IT ORDAINED by the Governing Board of the County of Camden, North Carolina that the following amendment be made to the annual budget ordinance for the fiscal year ending June 30, 2014.

Section 1. To amend the General Fund as follows:

		AMOUNT			
ACCT NUMBER	DESCRIPTION OF ACCT	INCREASE	DECREASE		
Expenses:					
106200-503000	Part Time Salaries		\$1,023.00		
106200-506000	FICA		\$ 78.00		
106200-531000	Gas & Oil	\$500.00			
106200-513000	Utilities		\$ 60.00		
106200-514000	Travel	\$ 78.00			
106200-570002	Crown Kids	\$392.00			
106200-569000	Teen Court		\$ 251.00		
106200-554000	Insurance	\$ 51.00			
106200-567000	Camp	\$391.00			

This will result in a decrease of \$0.00 in the Contingency of the General Fund.

Balance in Contingency \$60,733.00.

Section 2. Copies of this budget amendment shall be furnished to the Clerk to the Governing Board, and to the Budget Officer and the Finance Officer for their direction. Adopted this 6th day of November, 2014.

Clerk to Board of Commissioners

Chairman, Board of Commissioners

Item Number:

6.B

Consent Agenda

Meeting Date: Attachments: Submitted By: January 6, 2014 1 (1 Pages) Tax Administration

ITEM TITLE:

Tax Collection Report

MOTION MADE BY: S. Duckwall G. Meiggs M. McLain **R. Krainiak** C. Riggs NO MOTION **VOTE:** S. Duckwall G. Meiggs M. McLain R. Krainiak C. Riggs ABSENT RECUSED

SUMMARY:

November 2013 report.

RECOMMENDATION:

Review & Approve.

Tax Collection Report

November 2013

Day	Amount	Amount	Name of Account
1	10,925.71	14,317.47	
4	9,134.43	24,323.81	
	11,428.96		\$1.85 – Refund
5	10,012.59	6,156.82	\$20.00 – Refund
6	14,342.14	2,915.63	
7	18,370.47	54,652.02	
8	19,076.01	5,996.80	\$3.69 – Refund
12	20,334.73	14,507,90	\$0.29 - Refund
13	12,674.61		
14	17,504.68		
15	6,844.42		
18	29,592.60		
19	838.86		
10	7,179.39		
	64,979.61		
20	287,255.56		
21	9,491.47	1,156.96	
- 1	173,091.55	1,150.90	
22	10,458.95	7 200 00	\$1,663.25 - Refund
22			\$0.02 - Refund
25	7,402.67	1,039.38	\$5.34 - Refund/ \$3.00-short
20	7,215.36	1,606.26	
27	6,482.67		
27	214.67	0.004 70	
	12,038.73	3,061.72	
	438.55		
			······
·····,			
	\$707.000.CO	A4 47 400 57	
	\$767,329.39	\$147,123.65	
	¢044.452.04		
	\$914,453.04		
	-\$1,694.44 R	efund	
	\$0.00 0		
		hortage	
	-\$474.72 A	djustment	Drawer 99
	\$912,286.88		
ted by:	Sin 5.0		Date : 12-3-

Approved by:

Date:

Item Number:

6.C

Consent Agenda

Meeting Date: Attachments: Submitted By: January 6, 2014 1 (1 Pages) Tax Administration

ITEM TITLE:

Tax Refunds, Pickups, & Releases

SUMMARY:

November 2013 report.

RECOMMENDATION:

Review & Approve.

MOTION MADE
BY:
S. Duckwall
G. Meiggs
M. McLain
R. Krainiak
C. Riggs
NO MOTION
VOTE:
S. Duckwall
G. Meiggs
M. McLain
R. Krainiak
C. Riggs
ABSENT
RECUSED

Name	Amount Reason	Type. No.
Adam Patrick Hunter	\$131.76 Military Exempt	Pick-Up/16406 New-8891181
Gladys Lister c/o Yvonne Banks	\$132.48 Double assessed-should have been deleted in 2006	Release/16384 R-69736-13
Gladys Lister c/o Yvonne Banks	\$132.48 Double assessed-should have been deleted in 2007	Release/16383 R-69735-13
Darlene Kay Hassell	\$514.68 Adjustment - value correction	Pick-Up/16381 New-9608931
Amber Lynn Smithson	\$107.27 Turned in Plates	Refund/16392 New-1007614
Dewayne & Richard Harris & Janie White	\$244.12 Should have been deferred taxes	Refund/16393 R-61903-12
Warren Justin Corbell	\$156.05 Turned in plates	Release/16414 V-72711-13
Hollie Renea Davison	\$117.12 Military Exem;pt	Release/16373 V-71692-13
Don H. & Brandy Gordon	\$272.74 Adjustment - value correction based on adjoining properties	Pick-Up/16375 R-68433-13
Anthony Eugene Barrick	\$128.46 Temporary tag	Release/16405 V-72754-13

Item Number:

6.D

Consent Agenda

Meeting Date: Attachments: Submitted By: January 6, 2014 2 (2 Pages) Tax Administration

ITEM TITLE:

Tax Authorization to Collect

MOTION MADE BY: S. Duckwall G. Meiggs M. McLain R. Krainiak C. Riggs NO MOTION **VOTE:** S. Duckwall G. Meiggs M. McLain R. Krainiak C. Riggs ABSENT RECUSED

SUMMARY:

September & February renewals.

RECOMMENDATION:

Review & Approve.

STATE OF NORTH CAROLINA

COUNTY OF CAMDEN

TO: The Tax Administrator of Camden County (Sept. Ren.) Due 01/01/14

You are hereby authorized, empowered, and commanded to collect the taxes set forth in the tax records filed in the office of the Tax Administrator and in the tax receipts herewith delivered to you, in the amounts and from the taxpayers likewise therein set forth. Such taxes are hereby declared to be a first lien upon personal property of the respective taxpayers in the County of Camden, and this order shall be a full and sufficient authority to direct, require, and enable you to levy on and sell personal property of such taxpayers for and on account thereof, in accordance with the law.

SOUTH MILLS	COURTHOUSE	SHILOH	TOTAL
1,890.56	1,908.67	1,764.17	5,563.40

Witness my hand and official seal this _____day of _____

Chairman, Camden County Board of Commissioners

Attest:

Clerk to the Board of Commissioners of Camden County

This is to certify that I have received the tax receipts and duplicates for collection in the amounts as listed herein.

Tax Administrator of Camden County

STATE OF NORTH CAROLINA

COUNTY OF CAMDEN

TO: The Tax Administrator of Camden County (Feb. Ren.) Due 03/15/14 **NEW SYSTEM**

You are hereby authorized, empowered, and commanded to collect the taxes set forth in the tax records filed in the office of the Tax Administrator and in the tax receipts herewith delivered to you, in the amounts and from the taxpayers likewise therein set forth. Such taxes are hereby declared to be a first lien upon personal property of the respective taxpayers in the County of Camden, and this order shall be a full and sufficient authority to direct, require, and enable you to levy on and sell personal property of such taxpayers for and on account thereof, in accordance with the law.

SOUTH MILLS	COURTHOUSE	SHILOH	TOTAL
12,777.61	13,926.92	7,559.42	34,263.95

Witness my hand and official seal this _____day of _____

Chairman, Camden County Board of Commissioners

Attest:

Clerk to the Board of Commissioners of Camden County

This is to certify that I have received the tax receipts and duplicates for collection in the amounts as listed herein.

Tax Administrator of Camden County

MOTION MADE BY: **Camden County Board of Commissioners** S. Duckwall AGENDA ITEM SUMMARY SHEET G. Meiggs M. McLain **R. Krainiak** C. Riggs **NO MOTION 6.**E **Item Number:** VOTE: S. Duckwall **Consent Agenda** G. Meiggs M. McLain **Meeting Date: January 6, 2014** R. Krainiak 0 (0 Pages) Attachments: C. Riggs **Submitted By: Finance Officer** ABSENT RECUSED **ITEM TITLE: Declaration of Surplus**

SUMMARY:

The Sheriff has two vehicles which he would like to have surplused. Both vehicles were military surplused to the sheriff. 1984 Chev Blazer VIN # 1G8ED18J9EF171910 (Diesel) and 1986 Chev ³/₄ T. truck VIN # 1 GCHD34J7GF363446 (Diesel).

South Camden Water has a 2000 Ford F250 (no bed) Vin # 1FTNF20L01EA52744 –Mileage 150,025 and a crane-Pettibone All Terrain Cherry Picker. The crane was left at the construction site and we have letter stating that the crane is now our property. It is not operable and should be scraped.

RECOMMENDATION:

Review & Approve.

Camden Co AGENDA	MOTION MADEBY:S. DuckwallG. MeiggsM. McLainR. KrainiakC. Riggs	
Item Number:	6.F	NO MOTION
Consent Agenda		VOTE: S. Duckwall G. Meiggs
Meeting Date: Attachments: Submitted By:	January 6, 2014 1 (16 Pages) Planning Department	G. Meiggs M. McLain R. Krainiak C. Riggs ABSENT RECUSED
ITEM TITLE:	Set Public Hearing - Ordinance 2013-12-01 Rezoning Application (11-26) for Rodney M. Needham	

SUMMARY:

Mr. Rodney Needham has requested that his properties located at 101 Taylors Lane in Shiloh Township be rezoned from Basic Residential (R3-2) to Neighborhood Commercial (NC). The Planning Board met on December 18, 2013 and after presentation from staff and owner, the Planning Board recommended approval to rezone property to Neighborhood Commercial (NC) on a 5-0 vote.

Consistency statement:

Planning Board made the motion that the rezoning though inconsistent with the CAMA and Comprehensive Plan Land Use Maps, rezoning was consistent with Policy 17 of the CAMA Plan and the principles of the Comprehensive Plan in the need for commercial development on a 5-0 vote.

RECOMMENDATION:

Set Public Hearing for February 3, 2014.

180

Ordinance No. 2013-12-01

An Ordinance Amending the Camden County Zoning Map Camden County, North Carolina

Article I: Purpose

The purpose of this Ordinance is to amend the Zoning Map of Camden County, North Carolina, which was originally adopted by the County Commissioners on December 20, 1993, and subsequently amended.

Article II. Amendment to Zoning Map

The Official Zoning Map of Camden County, North Carolina, which was adopted on December 20, 1993, and subsequently amended, is hereby amended as follows:

The property currently shown in the Camden County Tax Assessor's Office as PIN 03-8953-03-23-1826, is hereby re-zoned from Basic Residential (R3-2) to Neighborhood Commercial (NC).

Article III. Penalty

- 1. Violations of the provision of this Ordinance or failure to comply with any of its requirements, including violations of any conditions and safeguards established in connection with grants of variances or Special Use or Conditional Use Permits, shall constitute a misdemeanor, punishable by a fine of up to five-hundred (\$500) dollars or a maximum thirty (30) days imprisonment as provided in G. S. 14-4.
- 2. Any act constituting a violation of the provisions of this Ordinance or a failure to comply with any of its requirements, including violations of any conditions and safeguards established in connection with the grants of variances or Special Use or Conditional Use Permits, shall also subject the offender to a civil penalty of one-hundred (\$100) dollars for each day the violation continues. If the offender fails to pay the penalty within ten (10) days after being cited for a violation, the penalty may be recovered by the county in a civil action in the nature of debt. A civil penalty may not be appealed to the Board of Adjustment if the offender was sent a final notice of violation in accordance with Article 151.568 and did not take an appeal to the Board of Adjustment within the prescribed time.
- 3. This Ordinance may also be enforced by any appropriate equitable action.

- 4. Each day that any violation continues after notification by the administrator that such violation exists shall be considered a separate offense for purposes of the penalties and remedies specified in this section.
- 5. Any one, all or any combination of the foregoing penalties and remedies may be used to enforce this Ordinance.

Article IV. Severability

If any language in this Ordinance is found to be invalid by a court of competent jurisdiction or other entity having such legal authority, then only the specific language held to be invalid shall be affected and all other language shall be in full force and effect.

Article V. Effective Date

This Ordinance is effective upon adoption.

Adopted by the Board of Commissioners for the County of Camden this day of 2014.

County of Camden

Garry Meiggs, Chairman Camden County Board of Commissioners

ATTEST:

Ashley Honaker Clerk to the Board

(SEAL)

STAFF REPORT

UDO 2013-11-26 Minor Zoning Map Amendment


PROJECT INFORMATION

File Reference	e:	UDO 2013-11-26	Appli	cation]	Received:		11/25/2013
Project Name	•	N/A		By:	Amy Bar	rnett, l	Planning Clerk
PIN:		03-8953-03-23-1826					
Applicant:		Rodney M. Needham	Appli	cation	Fee paid:	\$650	Cash
Addre	ss:	916 A Sandy Hook					
Phone		(252) 336-2700	Com	pletenes	ss of Appl	licatio	n : Application is
Email:			gener	ally con	nplete		
			D				
Agent for App			Documents received upon filing of application				
Addre			or otl		included		
Phone			A .	Rezon	ing Applic	cation	
Email:			B .	Deed			
Current Own	er of Record:	Taylors Oak LLC	C. GIS Aerial, existing zoning, Comprehensive				
				Plan fi	iture land	use an	d CAMA Land Use
Meeting Date	s:			Plan S	uitability l	Maps	
	Neighborhoo	d	D.	Zoning	g Compari	ison: B	Basic Residential (R3)
	Technical Re	view		vs Nei	ghborhood	d Com	mercial (NC)
12/18/13	Planning Boa	ırd					
	Board of Con	nmissioners					

PROJECT LOCATION:

Street Address: 101 Taylors Lane **Location Description**: Shiloh Township

Vicinity Map:



REQUEST: Rezoning

From: R3-2

The R-3, basic residential, districts are designed to provide for low density residential development in areas that are adjacent to those areas primarily devoted to agriculture. In addition, it is not intended for the placement of any mobile homes within this district. Except as otherwise stated or if the context of the use indicates otherwise, when the term "R-3 district" is used in this chapter, it shall refer to both the R-3-1 district and the R-3-2 district.

The R-3-1 district is an R-3 district having lots of one or more acres in size.

The R-3-2 district is an R-3 district having lots of two or more acres in size

To:

Neighborhood Commercial (NC) - The NCD, neighborhood commercial, district is designed primarily to encourage the concentration of commercial facilities, as necessary, outside the core villages but still in clusters and to provide readily accessible shopping facilities for rural residents. The district differs from the community core district in that uses are limited to small commercial and service businesses whose market is primarily those residents within the immediate vicinity. These districts shall be limited to between two and four acres in size and typically located near intersections. This district is also designed to include very limited kinds of water-related commercial activities to serve a waterfront neighborhood.

SITE DATA

Lot size:	Approximately .7 acres
Flood Zone:	AE
Zoning District(s):	Basic Residential (R3-2)
Existing Land Uses:	Vacant Building

Adjacent Zoning & Uses:

	North	South	East	West
Zoning	R3 – Basic	R3 – Basic	General Use	R3 – Basic
	Residential	Residential	District (GUD)	Residential
Use & size	Agriculture – 172 Acres	Housing – 1 acre lots	Housing – 1.5 acres; agriculture 100 acres	Boat Repair Shop ¹ / ₂ acre

Proposed Use(s):

CAMDEN COUNTY, NORTH CAROLINA TABLE OF PERMISSIBLE USES (R-3 Vs NCD Zoning Districts)

USE#	DESCRIPTION	R-3	NCD
1.000	Residential		
1.100	Single Family Detached (One dwelling unit per lot)		
1.111	Site Built	Z	
1.111.5	Modular	Z	
1.200	Two-Family Residences		
1.300	Multi-Family Residences		
1.400	Homes Emphasizing Special Services, Treatment or Supervision		
1.410	Homes for handicapped, aged or infirm		S
1.420	Nursing care, intermediate care homes		S
1.430	Child Care Homes	S	S
1.450	Family care home; provided there is a half mile between them measured from lotlines		S
1.460	Family care homes for the aged		S
1.500	Miscellaneous rooms for rent situations		
1.510	Rooming houses, Boarding houses		S
1.520	Bed and Breakfast establishments		Z
1.530	Tourist homes (renting by day or week)		S
1.550	Hunting and Fishing Lodges		S
1.600	Temporary Emergency Construction and Repair of Residences	Z	Z
1.700	Home Occupations	Z	Z
2.000	Sales and Rental of Goods, Merchandise and Equipment		
2.100	No storage/display of goods outside fully enclosed structure		
2.110	High Volume Traffic Generation		Z
2.111	Convenience Store		Z
2.120	Low Volume Traffic Generation		Z
2.130	Wholesale Sales		S
2.200	Storage/Display of Goods Outside Fully Enclosed Allowed		
2.210	High Volume Traffic Generation		S
2.220	Low Volume Traffic Generation		S
2.230	Wholesale Sales		S
2.300	Shopping Centers - Subject to Article 151.347 (R)	- D	S
3.000	Office, Clerical, Research and Services not primarily related to goods or merchandise		
3.100	All operations conducted entirely within fully enclosed building		
3.110	Operations designed to attract and serve customers or clients on the premises, such as the offices of attorneys, stock brokers, travel agents, and other professions		Z
3.120	Operations designed to attract little or no customer or client traffic other than employees of the entity operating the use		Z
3.130	Offices or clinics of physicians or dentists with not more than 10,000 square feet of gross floor area		Z
3.140	Government Offices		Z
3.200	Operation conducted within or outside fully enclosed building		
3.210	Operations designed to attract and serve customers or clients on the premises		Z
3.220	Operations designed to attract little or no customer or client traffic other than employees of the entity operating the use		Z
3.230	Banks with drive-in windows		Z
4.000	Manufacturing, Processing, Creating, Repairing, Renovating, Painting, Cleaning, Assembling of Goods, Merchandise and Equipment, Subject to Hereto		
4.100	All operations conducted entirely within fully enclosed building		

CAMDEN COUNTY, NORTH CAROLINA TABLE OF PERMISSIBLE USES (R-3 Vs NCD Zoning Districts)

USE#	DESCRIPTION	R-3	NCD
4.110	Majority of dollar volume of business done with walk-in trade		Z
1.120	Majority of dollar volume business not done with walk-in trade		Z
1.200	Operations conducted within or outside fully enclosed building		S
5.000	Educational, Cultural, Religious, Philanthropic, Social and Fraternal Uses		
5.100	Schools		
5.110	Elementary and Secondary (including associated grounds, athletic and other facilities)	S	S
5.120	Trade or Vocational		S
5.130	Colleges, community colleges (including associated facilities such as		S
	dormitories, office buildings and athletic fields, etc.)		
5.200	Churches, Synagogues and temples (including associated residential structures for religious personnel)	S	Z
5.300	Libraries, museums, art galleries, art centers and similar uses (including		
	associated educational and instructional activities)		
5.310	Located within a building designed and previously occupied as a residence or	S	S
	within a building having a gross floor area not in excess of 3,500 feet		
5.320	Located within any permissible structure		S
5.400	Social, fraternal clubs, lodges, union halls and similar uses		S
6.000	Recreation, Amusement, Entertainment		
6.100	Activity conducted entirely within a building or substantial structure		
6.110	Bowling alleys, skating rinks, indoor tennis and racquetball courts, billiards		Z
01110	and pool halls, indoor athletic and exercise facilities		
6.120	Movie Theaters		Z
6.200	Activity conducted primarily outside enclosed buildings or structures		
6.210	Privately owned outdoor recreation facilities such as golf and country clubs,		Z
0.210	etc. (But not including campgrounds), not constructed pursuant to a permit		-
	authorizing the construction of some residential development		
6.220	Publicly owned outdoor recreational facilities, such as athletic fields, golf		Z
0.220	courses, tennis courts, swimming pools, parks, campgrounds, boat ramps and		-
	docks, etc. Not constructed pursuant to a permit authorizing the construction of		
	another use (i.e. school)		
6.230	Golf driving ranges not accessory to golf courses, par 3 courses, miniature golf	ann an	Z
0.250	courses, skateboard parks, water slides, and similar uses		2
6.270	Private Campgrounds		-
7.000	Institutional Residences or Care/Confinement facilities		-
7.100	Hospitals, clinics other medical (including mental health) treatment facilities in		S
7.100	excess of 10,000 square feet in gross floor area		
7.200	Nursing care, intermediate care, handicapped, infirm or child care institutions		S
8.000	Restaurants, Dance Halls, Bars, Night Clubs		
8.100	Restaurants		
8.110	No substantial carry-out or delivery service, no drive-in service, no service or		Z
0.110	consumption outside fully enclosed structure		
0.120	No substantial carry-out or delivery service, no drive in service, service or		Z
8.120			2
0 120	consumption outside fully enclosed structure		Z
8.130	Carry-out and delivery service, consumption outside fully enclosed structure		
0.140	allowed, but no drive-in service		~ ~
8.140	Carry-out and delivery service, drive-in service, service outside fully enclosed		Z
0.000	structure; with drive-in and delivery service		
8.200	Dance Halls, Bars and Nightclubs		Z
9.000	Motor vehicle and boat related sales and service operations		
9.100	Motor vehicle and boat sales or rental or sales and service		Z

CAMDEN COUNTY, NORTH CAROLINA TABLE OF PERMISSIBLE USES (R-3 Vs NCD Zoning Districts)

USE#	DESCRIPTION	R-3	NCD		
9.200	Automobile service center				
.300	Gas sales operations		Z		
9.400	Automobile repair shop or body shop provided all wrecked vehicles and parts are visually screened from exterior property lines and right-of-way lines		Z		
9.500	Car wash		Z		
0.000	Storage and Parking				
0.200	Storage of goods not related to the sale or use of those goods on same lot where they are stored				
0.210	All storage within completely enclosed structures		Z		
10.300	Parking of vehicles or storage of equipment outside enclosed structures where; (i) vehicles or equipment are owned by the person making use of the lot and (ii) parking or storage is more than a minor or incidental part of the overall use made of the lot		S		
2.000	Service and Enterprises related to animals				
12.100	Veterinarian		Z		
12.200	Kennels		S		
13.000	Emergency Services				
13.100	Law Enforcement Stations	S	Z		
13.200	Fire Stations	S	Z		
13.300	Rescue Squad, Ambulance Service	S	Z		
13.400	Civil Defense Operations	S	Z		
14.000	Agricultural, Silvicultural, Mining, and Quarrying Operations				
14.100	Agricultural operations, farming (not exempt as bona-fide farms)				
14.110	Excluding livestock	Z	Z		
14.200	Silvicultural Operations	Z	Z		
15.000	Miscellaneous Public and Semi-Public Facilities and related uses				
15.100	Post Office		Z		
15.200	Airports and Air Strips				
15.210	County owned and operated airport	S			
15.300	Sanitary Landfill, Convenience Centers and related facilities				
15.310	Camden County owned and operated	Z	Z		
15.600	ABC Stores		Z		
16.000	Dry Cleaner and Laundromat	577230			
16.100	Dry Cleaner		S		
16.200	Laundromat		Z		
17.000	Utility Facilities				
17.100	Neighborhood	S	Z		
17.200	Community or Regional	S	S		
17.300	County owned and operated	Z	Z		
18.000	Wireless Telecommunication Facilities (WTF), Towers, other related structures				
18.100	WTF, antennas, supporting structures, radio or TV towers which are 35 feet or less, and receive only earth stations	Z	Z		
18.400	Wind Turbines - Refer to Article 151.347 (T) - Specific Standards				
18.410	Small Turbines	S			
19.000	Open Air Markets				
19.100	Farm and craft markets, produce markets not qualifying as an accessory use to use classification 14,100	S	Z		
19.200	Flea Markets		S		
20.000	Funeral Home		S		
21.000	Cemetery and Crematorium				

Page 3 of 4

CAMDEN COUNTY, NORTH CAROLINA TABLE OF PERMISSIBLE USES (R-3 Vs NCD Zoning Districts)

USE#	DESCRIPTION	R-3	NCD
21.100	Cemetery not on same property as church	S	
21.200	Cemetery on same property as church	Z	Z
22.000	Nursery School, Day Care Centers		Z
23.000	Temporary Construction and Sales Office	Z	Z
25.000	Commercial Greenhouse, Nursery		
25.100	On-premise sales permitted		Z
26.000	Special Events	S	Z
27.000	Combination Uses	ZSC	ZSC
28.000	Off-Premises Signs		S
29.000	Subdivisions		
29.100	Major – Preliminary Plat	S	S
29.200	Minor	Z	Z
29.300	Private Access Subdivision (see 151.260 for Zoning Permit authority when one lot created)	S	S
31.000	Agribusiness uses		S
32.000	Miscellaneous Water Related Uses		
32.100	Boat Ramps		
32.110	Publicly owned	S	Z
32.120	Privately owned, but open to the public on a fee basis		S
33.000	Adaptive reuse of Historic Property	S	Z
999.99	NOTES TO TABLE:		
9	Z - Zoning Permit Required		
	C - Conditional Use Permit Required		
	S - Special Use Permit Required		
	-The underpinning of a modular home shall be masonry with bricks covering all of the exposed masonry underpinning.		

Page 4 of 4

Description of property:

Property is located at the intersection of Highway 343 and Taylors Lane in Shiloh Township. There has recently been major renovations to the existing building on the property that was once was a car repair garage that was classified as a legal non-conforming use as it was established prior to current zoning. The use was abandoned for a period of over six months and under Camden's Unified Development the property could only be utilized for what the existing zoning (Basic Residential (R3)) would permit.

ENVIRONMENTAL ASSESSMENT

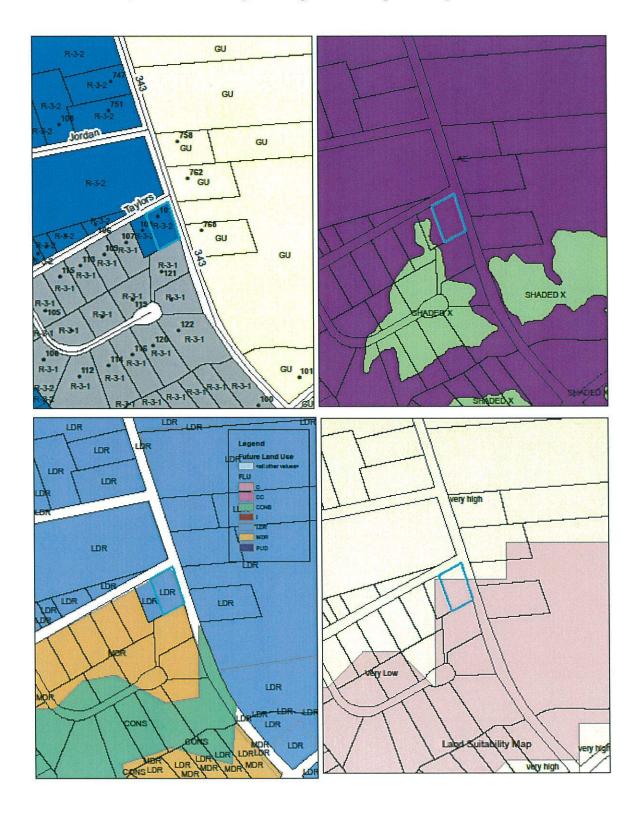
Streams, Creeks, Major Ditches:

There is a ditch to the south of the property on Highway 343 that appears to be the nearest outfall for drainage.

Distance & description of nearest outfall:

Soils:

Roanoke (RoA)



Future Land Use, Land Suitability, Zoning, and Floodplain Maps:

INFRASTRUCTURE & COMMUNITY FACILITIES

Current structure is connected to South Camden Water.
Septic tank located on property
Shiloh Township
N/A
Estimated daily traffic count is 2000 IAW NCDOT

PLANS CONSISTENCY

CAMA Land Use Plan Policies & Objectives:

Consistent □ Inconsistent ⊠

Policy 17 states Camden County supports commercial development at the intersections of major roads (i.e., in a nodal fashion) consistent with the county's future land use map. As identified in above map, future land use map has property identified as Low Density Residential.

PLANS CONSISTENCY - cont.

2035 Comprehensive Plan

Consistent □Inconsistent ⊠Future Land Use map has area designated as Rural Residential.

PLANS CONSISTENCY - cont.

Comprehensive Transportation Plan

Consistent □ Inconsistent □ N/A

Consistent □ Inconsistent □ N/A

Other Plans officially adopted by the Board of Commissioners

N/A

FINDINGS REGARDING ADDITIONAL REQUIREMENTS:

Yes	\boxtimes	No		Will the proposed zoning change enhance the public health, safety or welfare?
				Reasoning: Though not consistent with adopted plans, the benefits/needs of the community (i.e. commercial, sales tax revenue) outweigh the location. Though the location sits right outside the core village of Shiloh, Neighborhood Commercial is defined as those commercial uses that serve the immediate area which consists of Taylor Beach, Bartlett's Landing, Magnolia Manor and Danson's Grant along with scattered other housing.
Yes	\boxtimes	No		Is the entire range of permitted uses in the requested classification more appropriate than the range of uses in the existing classification?
				Reasoning: With the existing building being once utilized as a commercial business, staff feels the uses in the requested zoning classification is more appropriate.
Yes	\boxtimes	No		For proposals to re-zone to non-residential districts along major arterial roads:
Yes		No	\boxtimes	Is this an expansion of an adjacent zoning district of the same classification? No
				Reasoning:
				What extraordinary showing of public need or demand is met by this application?
				Reasoning: The need for commercial and sales revenue.

Yes		No	\boxtimes	Will the request, as proposed cause serious noise, odors, light, activity, or unusual disturbances?
				Reasoning: All uses allowed in the requested zoning classification should not cause any serious noise, odors, light activity, or unusual disturbances.
Yes		No	\boxtimes	<u>Does the request impact any CAMA Areas of Environmental</u> <u>Concern?</u>
				Reasoning: Property is outside any CAMA Areas of Environmental Concern.
Yes	\boxtimes	No		Does the county need more land in the zoning class requested?
				Reasoning: As the County grows the need for this type of zoning will grow. Currently there is only .7 acres of this type of zoning (see attached map).
Yes		No		Is there other land in the county that would be more appropriate for this use? Reasoning: There could be if there were enough residential density to
				support Neighborhood Commercial.

Yes		No	\boxtimes	Will not exceed the county's ability to provide public facilities:
				Schools - N/A
				Fire and Rescue – Minimal impact.
				Law Enforcement – Minimal impact.
				Parks & Recreation – N/A
				Traffic Circulation or Parking – N/A
				Other County Facilities – No.
Yes	\boxtimes	No		Is This A Small Scale "Spot" Rezoning Request Requiring Evaluation Of Community Benefits?

If Yes (regarding small scale spot rezoning) – Applicants Reasoning:

	Personal Benefits/Impact	Community Benefits/Impact
With rezoning	This would allow the applicant to utilize a building that was built as commercial for continued commercial uses.	Jobs, sales tax revenue, and the need for commercial uses of this type.
Without rezoning	The personal impact would be to modify a building that was utilized for commercial into a residential use.	Possible impact on Community is that the building sits and eventually becomes an eye sore.

STAFF COMMENTARY:

STAFF RECOMMENDATION:

Though the requested zoning is inconsistent with the CAMA Land Use Plan and Comprehensive Plan, staff feels that Neighborhood Commercial zoning is a zoning that is dictated by the growth in the immediate area. Staff feels the density (as listed above) in the area dictates the need for this zoning classification. Staff recommends approval as the community benefits outweighs the inconsistencies with adopted plans.

PLANNING BOARD RECOMMENDATION:

Planning Board approved to recuse Chairman Needham as he was the applicant for the rezoning request.

After presentation from staff and discussion with the applicant on proposed uses, planning board made the following motions:

Planning Board recommended approval on a 5-0 vote to rezone property to Neighborhood Commercial (NC).

Consistency statement:

Planning Board made the motion that the rezoning though inconsistent with the CAMA and Comprehensive Plan Land Use Maps, rezoning was consistent with Policy 17 of the CAMA Plan and the principles of the Comprehensive Plan in the need for commercial development on a 5-0 vote.

Camden County Board of Commissioners AGENDA ITEM SUMMARY SHEET

Item Number:

6.G

Consent Agenda

Meeting Date: Attachments: Submitted By: January 6, 2014 1 (1 Pages) Administration

ITEM TITLE:

Purple Heart Proclamation

MOTION MADE BY: S. Duckwall G. Meiggs M. McLain R. Krainiak C. Riggs **NO MOTION VOTE:** S. Duckwall G. Meiggs M. McLain R. Krainiak C. Riggs ABSENT RECUSED

SUMMARY:

Proclaiming Camden County as a Purple Heart County of the State of North Carolina.

RECOMMENDATION:

Review & Approve.

BOARD OF COMMISSIONERS

GARRY W. MEIGGS Chairman

P. MICHAEL MCLAIN Vice Chairman

SANDRA J. DUCKWALL CLAYTON D. RIGGS RANDY KRAINIAK



MICHAEL RENSHAW County Manager ASHLEY HONAKER

Clerk to the Board

JOHN S. MORRISON County Attorney

PROCLAMATION

WHEREAS, the Purple Heart is the oldest decoration in present use and was initially created as the Badge of Military merit by General George Washington in 1782; and

WHEREAS, the Purple Heart was the first American service award or decoration made available to the common soldier and is specifically awarded to any member of the United States Armed Services wounded or killed in combat with a declared enemy of the United States; and

WHEREAS, the mission of the Military Order of Purple Heart, Chartered by an act of Congress, is to foster an environment of goodwill among combat wounded veteran members and their families, promote patriotism, support legislative initiatives and most importantly- make sure we never forget; and

WHEREAS, Camden County residents have been engaged in every war against a declared enemy fought by the United States, most notably being the war between the States; and

WHEREAS, the Confederate Soldiers repelled a Union Army surge at the Battle of South Mills, and prevented the demolition of Dismal Swamp Canal locks on April 19, 1862, and has been filed with the State and officially marked with a Historic Highway Marker; and

WHEREAS, Camden County is home to active military and veterans alike from all divisions; and

WHEREAS, Camden County recognizes the commitment and increasing sacrifices required of military families; and

WHEREAS, Camden County pledges its ongoing commitment to and support for the men and women who so honorably serve our nation.

NOW THEREFORE IT BE PROCLAMED, that the Camden County Board of Commissioners hereby declares Camden County as a Purple Heart County in the State of North Carolina.

Adopted this 6th day of January, 2014.

Garry Meiggs, Chairman

Ashley Honaker, Clerk to the Board

P. O. Box 190 • 117 North 343 • Camden, NC, 27921 • Phone (252) 338-1919 • Fax (252) 333-1603 www.camdencountync.gov

198

Camden County Board of Commissioners AGENDA ITEM SUMMARY SHEET

Item Number: 9.A-G

Information & Reports

Meeting Date: Attachments: Submitted By: January 6, 2014 7 (20 Pages) Various Departments

ITEM TITLE:

Information & Reports from other Agencies

SUMMARY:

- A. ECBH November 2013 Financial Report
- **B.** Sales Collection Report
- C. Land Transfer Tax Report
- D. Register of Deeds Account Balance Report
- E. Central Depository Fund
- F. Albemarle Commission Board Packet
- G. Six month Library Report

RECOMMENDATION:

Review & Approve.

MOTION MADE
BY:
S. Duckwall
G. Meiggs
M. McLain
R. Krainiak
C. Riggs
NO MOTION
VOTE:
VOTE: S. Duckwall
S. Duckwall
S. Duckwall G. Meiggs
S. Duckwall G. Meiggs M. McLain
S. Duckwall G. Meiggs M. McLain R. Krainiak
S. Duckwall G. Meiggs M. McLain R. Krainiak C. Riggs

EAST CAROLINA BEHAVIORAL HEALTH

For the Five Months Ending 11/30/2013

	11/30/2013
Southern Bank - Operating Account	\$70,694,055.58
Southern Bank - Housing Account	3,000.00
Southern Bank - IMS Heeith Ins Benefit Acct	324,206.97
Southern Bank - IMS Flex Spending Acct	17,264.61
NC Cesh Management Trust	3,811,494.18
Southern Benk - Risk Reserve Account	5,985,331.44
Investment Securites Account	703,270.52
Accts Receivable Other	57,871.08
Reimburseeble Expenses	270,037.54
Due From Other Government Unit	2,750,716.91
Prepaid Expense	2,681,365.69
CURRENT ASSETS	87,298,814.50
Lend	485,971.81
Buildings	4,633,047.05
Leaseholds Improvements	180,066.41
Equipment	<u>3,733,245.44</u>
FIXED ASSETS	<u>9,032,330,71</u>
TOTAL ASSETS	<u>98,330,945.21</u>
Accounts Peyeble	1,489,778.31
Accrued Expenses	140,418.32
IBNR-Medicald	14,557,174.00
Reserve For Health Care Costs	161,131.98
Reserve For Retirees Hosp	51,779.25
LIABILITIES	16,400,281.88
Investments In Fixed Assets	9,032,330.71
Unrestricted Fund Balence	44,348,873.45
Restricted Fund Balance	16,135,632.00
YTD Income	10,413,827.19
FUND BALANCE	79,930,883.35
TOTAL LIABILITIES & FUND BALANCE	98,330,945.21

1 49

201 EAST CAROLINA BEHAVIORAL HEALTH INCOME STATEMENT For the Five Monthe Ending 11/30/2013

	November	YTD
Total Revenue	\$17,737,495.86	\$92,038,078.57
Total Expanse	15,607,742.32	81,824,251.38
Net Operating Surplus (Deficit)	2,129,753.54	10,413,827.19

EAST CAROLINA BEHAVIORAL HEALTH TOTAL REVENUES 11/30/2013

1

~

	Current Month	YTD	Budget	% of Budgat
4040 Medicald/HealthChoice Patient Fees	6005 74	* C 074 77		
4045 Medicaid Walver Service Funds	\$605.71 10,276,537.57	\$6,071.77	\$400,000.00	1.52%
4050 Mediceld Risk Reserve Funds	235,376.00	64,809,378.91	159,670,481.00	40.59%
4060 Medicald Walver Administrative Fun	1,256,910.00	1,484,316.81 7,922,135.50	3,657,134.00	40.59%
4105 Beaufort County ABC Funds	4,250.00	4,250.00	19,529,097.00 17,000.00	40.57%
4110 Bertie County ABC Funds	0.00	4,200.00	4,800.00	25.00%
4111 Camden County ABC Funds	308.74	1,214.82	4,246.00	0.00% 28.61%
4113 Chowan County ABC Funds	0.00	1,073.05	3,000.00	35.77%
4115 Craven County ABC Funds	2,230.09	8,746.18	27,000.00	32.39%
4117 Currituck County ABC Funds	1,939.54	5,691.61	9,984.00	57.01%
4120 Gates County ABC Funds	0.00	0.00	1,700.00	0.00%
4125 Hertford County ABC Funds	715.68	3,727.39	6,000.00	62.12%
4130 Jones County ABC Funds	284.42	1,150.73	3,600.00	31.96%
4133 Hyde County ABC Funds	299.40	807.89	1,500.00	53.86%
4135 Northampton County ABC Funds	0.00	0.00	4,000.00	0.00%
4137 Martin County ABC Funds	0.00	0.00	3,500.00	0.00%
4140 Pamileo County ABC Funds	234.21	951.00	3,000.00	31.70%
4145 Pitt County ABC Funds	7,883.73	21,071.73	108,000.00	19.51%
4147 Pasquotank County ABC Funds	906.29	3,364.54	7,000.00	48.06%
4149 Perquimans County ABC Funds 4153 Tyrreil County ABC Funds	252.24	976.21	2,500.00	39.05%
4159 Washington County ABC Funds	0.00	104.67	1,092.00	9.59%
4205 Beaufort County General	0.00 39,149,75	3,000.00	3,000.00	100.00%
4210 Bertie County General	11,147.50	39,149.75	156,599.00	25.00%
4211 Camden County General	2,456.50	22,295.00	44,590.00	50.00%
4213 Chowan County General	0.00	7,456.50 9,826.00	20,000.00	37.28%
4215 Craven County General	20,818.91	104,094.71	29,478.00	33.33%
4217 Currituck County General	0.00	27,272.00	249,827.00 50,316.00	41.67%
4219 Dare County General	0.00	35,000.00	390,369.00	54.20%
4220 Gates County General	0.00	7,000.00	28,000.00	8.97% 25.00%
4230 Hertford County General	6,479.17	32,395.85	77,750.00	41.67%
4233 Hyde County General	0.00	2,728.50	10,914.00	25.00%
4235 Jones County General	1,692.17	8,460.85	23,906.00	35.39%
4237 Martin County General	0.00	24,231.00	48,462.00	50.00%
4240 Northampton County General	6,467.83	32,339.15	77,614.00	41.67%
4245 Pamlico County General	2,482.75	13,213.75	30,593.00	43.19%
4247 Pasquotank County General	21,376.50	42,753.00	85,506.00	50.00%
4249 Perquimans County General	2,242.00	11,212.00	26,906.00	41.67%
4250 Pitt County General	40,625.00	234,795.56	487,500.00	48.16%
4253 Tyrrell County General	825.50	3,197.33	8,814.00	36.28%
4259 Washington County General	0.00	13,114.00	26,228.00	50.00%
4270 Rental Income 4280 Miscellaneous Local	9,119.00	47,772.00	77,028.00	62.02%
4290 Interest income	382.97	11,401.20	125,000.00	9.12%
4295 Shelter Plus	36,997.66	194,882.59	250,000.00	77.95%
4390 Miscellaneous State	12,163.33	48,119.32	463,260.00	10.39%
4805 IPRS State Single Stream	1,395,750.00 2,395,967.00	1,395,750.00	3,558,750.00	39.22%
4810 CMH IPRS		12,028,703.00	29,044,813.00	41.41%
4815 AMH IPRS	33,804.05 114,213.13	33,804.05 114,213.13	256,142.00	13.20%
4820 CSA IPRS	109,195.72	109,195.72	691,683.00	16.51%
4825 ASA IPRS	1,363,135.80	1,363,135.80	1,217,423.00	8.97%
4850 IPRS Administrative Funds	322,270.00	1,742,534.00	4,402,026.00	30.97%
TOTAL REVENUES	17.737.495.86		3,450,192.00	50.51%
		92,038,078.57	228,877,323.00	40.21%
TOTAL REVENUE AND TRANSFERS	17,737,495.86	92,038,078.57	228,877,323.00	40.21%

	11/30/	2013		
	Current Month		Budget	% of Budget
PERSONNEL				/s ut oudget
0120 Salaries & Wages	020 140 50			
0170 Board Mamber Expense	968,149.50 1.300.00	4,791,924.12	13,465,585.97	35.59%
0180 Fringe Benafits	316,970.97	3,837.65	30,000.00	12.79%
0191 Retiree Hospital	(17,174.50)	1,456,399.67 0.00	4,479,345.03	32.51%
0190 Other Professional Expense	167,257.47	672,155.99	0.00 2.056,000.00	0.00%
TOTAL	\$1,439,502,44	\$6,924,316.33	\$20,030,911.00	32.69%
SUPPLIES & MATERIALS		enter the total	95010301911100	34.57%
0210 Houseclean/Supplies				
0220 Food & Prov	229.42	2,670.50	7,000.00	36.15%
0280 Office Supplies	0.00	195.50	2,000.00	9.79%
0290 Other Supplies/Meterials	2,131.79 2.344.67	16,390.10	115,000.00	14.25%
TOTAL	\$4,708.04	9,715.49	31,700.00	30.95%
	44,700.04	\$28,971.59	\$155,700.00	19.61%
OTHER OBLIGATIONS & SERVICES				
0310 Travel 0320 Communication	37,527.15	220,079.32	589,000.00	07 504
0330 Utilities	31,769.99	196,637.93	908,000,00	37.56% 24.34%
0340 Printing	7,820.69	34,640.00	220,000,00	15.75%
0350 Repairs & Maintenance	0.00	913.09	25,000.00	3.95%
0370 Advertising	6,920.47	33,343.68	160,000.00	20.64%
0380 Data Process Services	2,093.73 23,825.97	10,254.09	40,000.00	25.64%
0390 Other Training/Travel/Misc	25,955.79	133,979.10	340,000.00	39.41%
0395 Uncollectible Accounts Expense	50,720.52	91,835.76 50,720.52	229,500.00	40.02%
TOTAL	\$168,653.98	\$772,403.46	<u> </u>	0.00%
		···	42,900,200.0U	32.07%
FIXED CHARGES & OTHER EXPENSE8 0410 Rental Expense				
0440 Service & Maintenance	76,691.72	136,710.84	343,036,00	39.85%
0450 Ineurance	50,921.96	374,688.96	1,069,620.00	35.19%
0490 Dues & Subscription Other Charges	64,556.11 259.58	310, 197.71	735,000.00	42.20%
TOTAL	\$194,629.37	17,993.79	61,000.00	22.21%
	\$134,048.3/	\$839,591.30	\$2,224,659.00	37.74%
CAPITAL OUTLAY				
0510 Capital Outlay Furniture	9,462.03	31,182.28	75,000.00	
0520 Capital Outlay DP Equipment	595.46	45,321.35	215,000.00	41.58%
TOTAL	\$9,057.49	\$76,503.63	\$290,000,00	21.06%
			4200,000.0U	26.38%
CONTRACTS & GRANTS				
0690-02 Contracts Medicald Pass Thru	(138.01)			
0590-03 Contracts Federal Non-LICR	554,050,22	18,758.33	400,000.00	4.69%
0690-04 Contracts Bridge Funding	12.071.80	2,094,396.92	4,309,979.00	48.63%
0690-05 Contracts County/Other	51,845.15	71,780.84 454,151.12	0.00	0.00%
0690-49 Contracts State Non-UCR IPRS	250,864.92	1,595,713.08	2,084,294.00 9,721,061.00	21.79%
U090-00 CONTRACTS Medicald Reinvestment	68,279.96	68,279.96	9,721,001.00	17.95%
5000 Contracts STATE	2,110,913,88	13,908,983.33	24,857,710.00	0.00%
5000 Contracts MEDICAID	10,722,256.47	54,782,939.14	159,670,461.00	55.95% 34.31%
TOTAL				04.0178
	\$13,770,141.39	\$72,985,001.72	\$200,040,422.00	36.48%
TOTAL EXPENSES	\$15,605,690.71	\$81,606,788.03	\$225,150,189.00	58 554
0820 Transfer to Mediciad Risk Reserve				36.25%
0690 Other Non Operating	0.00	0.00	3,657,134,00	0.00%
GRAND TOTAL	2.051.61	17,463.35	70,000.00	24.95%

EAST CAROLINA BEHAVIORAL HEALTH Total Expenses Summary of All Units

GRAND TOTAL

 $\rho_{\lambda}^{\prime\prime}$

1

\$15,607,742.32

0.00 17,463.35 3,657,134.00 70,000.00 \$81,624,251.38 \$228,877,323.00

24.95%

35.66%

SALES T/	0	ATTIC AND A DESCRIPTION OF A DESCRIPTION							In the second se	+		Contraction of the second seco		11111111000000 PELL PELPERATOR PELATER PERATOR
loui torrato at fuarra	AX COLLE	CTION RE	SALES TAX COLLECTION REPORT 2013-2014	3-2014										***************************************
() () ()	July	August	Septembe October	October	Novembel Oecember	Oecember	January	February March		April	May	June	Totals	Budgeted
21. 34	\$53,092	\$38,025	\$38,971	\$30,890		And a management of the second s							\$160,978	\$510,000
Art.40	\$34,973	\$34,445	\$31,096	\$31,650									\$132,164	\$350,000
Art. 42	\$12,264	\$9,051	\$12,634	\$7,734									\$41,683	\$120,000
Art. 44	\$3	\$2		\$292						-			\$311	
Totals	\$100,332	\$81,523	\$82,715	\$70,567		-							\$335,136	
Total budgeted	jeted													\$980,000
SCHOOL	CAPILAL	Ľ	ī		2013-2U74				A REAL PROPERTY OF THE PROPERT					
Art. 40	\$14,989	\$11,353	\$13,678	\$13,564									\$40,020	\$134,000
Art. 42	\$18,395	\$13,577	\$10,824	\$116,001									\$42,796	\$160,000
Totals	\$33,384	\$24,930	\$24,502	\$25,165									\$107,981	1
Total Budgeted	jeted													\$294,000
Grand to	\$133,716	\$106,453	\$107,217	\$95,732									\$443,118	\$1,274,000
														2
SALES TI	VX COLLE	ECTION RE	TAX COLLECTION REPORT 2012-2013	2-2013										204
	July	August	Septembe October	October	Novembe	Oecember	January	February	March	April	May	June	Totals	Budgeted
Art. 39	\$50,393		÷	\$37,107	\$39,665	\$42,362	\$54,307	\$39,233	\$57,192	\$55,316	\$44,345	\$42,044	\$540,485	\$510,000
Art. 40	\$34,902	\$31,520	\$29,859	\$29,419	\$27,959	\$30,688	\$32,281	\$25,765	\$30,646	\$31,879	\$30,462	\$32,404	\$367,784	\$325,000
Art. 42	\$11,630	1	\$12,448	\$8,891	\$9,213	\$9,830	\$12,418	\$9,182	\$12,733	\$12,568	\$10,186	\$9,759	\$127,585	\$120,000
Art. 44	\$32			-\$17	\$24	\$23	ŝ	ဓန	\$359	\$2	\$2	\$2	\$436	
Total	\$96,958	\$76,518	\$84,596	\$75,400	\$76,861	\$82,903	\$99,011	\$74,151	\$100,571	\$99,768	\$84,988	\$84,209	\$1,035,934	₩414₩₩₩₩₩₩₩₩₩₩₩₩₩₩₩₩₩₩₩₩₩₩₩₩₩₩₩₩₩₩₩₩₩₩
Total Budgeted	geted												And a second sec	\$955,000
SCHOOL	CAPITAL	SCHOOL CAPITAL RESERVE FUNO	E FUNO		2012-2013									
	July	August	Septembe October	October	Novembe	Novembe December January	January	February March		April	May	June	Totals	Budgeted
Art. 40	\$14,958	\$13,509	\$13,625	\$11,462	\$11,483	\$13,152	\$13,835	\$11,547	\$13,134	\$13,662	\$13,055	\$13,887	\$157,309	\$125,000
Art. 42	\$17,445	\$13,120	\$12,027	\$13,336	\$13,820	\$14,744	\$18,627	\$13,744	\$19,100	\$18,853	\$15,279	\$14,638	\$184,733	\$175,000
Totals	\$32,403	\$26,629	\$25,652	\$24,798	\$25,303	\$27,896	\$32,462	\$25,291	\$32,234	\$32,515	\$28,334	\$28,525	\$342,042	
Total Budgeted	geted													\$300,000
Grand Tota	\$129,360	\$103,147	\$110,248	\$100,199	\$102,164	\$110,799	\$131,473	\$99,442	\$133,165	\$132,284	\$113,322	\$112,734	\$1,378,337	\$1,255,000
														11 11 11 11 11 11 11 11 11 11 11 11 11

R TAX CO	LLECTIONS	########					
			inance Offic	ce			
2006-07	2007-08				2011-12	2012-2013	2013-2014
							\$23,219
\$46,411	\$51,741	\$35,468	\$13,070	\$18,410	\$37,269	\$28,457	\$43,170
\$37,762	\$27,923	\$21,310	\$25,420	\$13,453	\$12,209	\$8,564	\$28,294
\$54,415	\$35,653	\$24,463	\$25,424	\$21,006	\$19,661	\$16,791	\$24,097
\$ 00.070	* ~~~~	A O 400	* 40.005	* 05 070	* 4 = 000	007 744	0 04 070
\$38,876	\$38,365	\$8,483	\$19,925	\$25,972	\$15,938	\$27,741	\$21,670
¢24.060	¢20.052	¢17.096	¢15 600	¢50.296	¢20.621	¢25.000	
\$34,009	\$30,0 <u>5</u> 2	\$47,900	\$10,009	φ <u></u> 09,200	\$20,031	\$ 30,900	
\$34.440	\$20 385	\$17.469	\$8 004	\$30,288	\$34 849	\$11 645	
ψ0+,+0	φ20,000	ψ17,400	ψ0,004	ψ 0 0,200	ψ0+,0+0	ψ11,040	
\$37,456	\$29.004	\$7,200	\$10.348	\$21,428	\$49,303	\$20,970	
<i>\</i> \\\\\\\\\\\\\	<i><i><i><i></i></i></i></i>	<i></i>	<i></i>	<i> </i>	<i>\</i> . <i>c</i> , <i>c c c</i>	<i><i><i>q</i>_0,010</i></i>	
\$64,362	\$26,099	\$11,415	\$39,984	\$15,667	\$17,390	\$24,564	
\$41,197	\$38,039	\$17,915	\$8,699	\$17,909	\$29,848	\$31,529	
\$57,380	\$32,647	\$6,599	\$32,182	\$35,766	\$32,857	\$12,107	
\$76,300	\$53,660	\$28,675	\$50,432	\$15,791	\$48,702	\$30,921	
\$500,400	* 400 050	\$004.050	* 000.004	* 000.000	* 007.050	#007.000	\$4.40.450
\$586,420	\$429,050	\$261,656	\$282,334	\$300,298	\$327,952	\$267,889	\$140,450
¢526.000	¢500.000	\$400.000	¢100.000	¢100.000	\$200.000	¢200.000	\$175,000
\$550,000	\$500,000	\$400,000	\$100,000	\$100,000	φ200,000	φ200,000	\$175,000
CHISE FEI	ES	Excise Tax	on Natural	Gas and F	ranchise ta	x on Power	
-							
\$109,351					\$126,001	\$118,154	
\$93,762							
\$90,525	\$100,436	\$94,605	\$99,447	\$95,378	\$102,667		
\$300,000	\$400,032	\$375,000	\$400,000	\$400,000	\$415,000	\$400,000	
L		<u> </u>				0.1.11	
e Replacem	ennt Fees					ne Satelite	
2007 2009	2000 2000				/	2012 2014	
						ູ ພາອ,110	
<i></i>	Ψ1 <u>2</u> ,010	<i></i> ,070	ψ10,120	Ψ' -, -, -, -, -, -, -, -, -, -, -, -, -,	ψι,τι υ		
\$52,433	\$49.718	\$49,321	\$48,746	\$46,286	\$44,628	\$19,118	
\$43,303							
	2006-07 \$63,752 \$46,411 \$37,762 \$54,415 \$38,876 \$34,069 \$34,069 \$34,440 \$37,456 \$41,197 \$57,380 \$41,197 \$57,380 \$76,300 \$586,420 \$586,420 \$586,420 \$536,000 \$586,420 \$586,420 \$536,000 \$586,420 \$536,000 \$586,420 \$536,000 \$586,420 \$536,000 \$586,420 \$536,000 \$586,420 \$536,000 \$586,420 \$536,000 \$586,420 \$536,000 \$586,420 \$536,000 \$586,420 \$536,000 \$586,420 \$536,000 \$586,420 \$536,000 \$586,420 \$536,000 \$586,420 \$536,000 \$586,420 \$536,000 \$57,380 \$57,525 \$57,	2006-07 2007-08 \$63,752 \$35,682 \$46,411 \$51,741 \$37,762 \$27,923 \$54,415 \$35,653 \$54,415 \$35,653 \$38,876 \$38,365 \$334,069 \$30,852 \$34,440 \$29,385 \$34,440 \$29,004 \$37,456 \$29,004 \$37,456 \$29,004 \$37,456 \$29,004 \$37,456 \$29,004 \$37,456 \$29,004 \$37,456 \$29,004 \$37,456 \$29,004 \$37,456 \$29,004 \$37,456 \$29,004 \$37,456 \$29,004 \$57,380 \$32,647 \$57,380 \$32,647 \$586,420 \$429,050 \$536,000 \$500,000 \$536,000 \$500,000 \$536,000 \$500,000 \$109,351 \$115,997 \$93,762 \$99,224 \$109,351 \$115,997 \$93,762 \$99,224 \$109,351 \$115,997	2006-07 2007-08 2008-09 \$63,752 \$35,682 \$34,673 \$46,411 \$51,741 \$35,468 \$37,762 \$27,923 \$21,310 \$54,415 \$35,653 \$24,463 \$38,876 \$38,365 \$8,483 \$34,069 \$30,852 \$47,986 \$34,440 \$29,385 \$17,469 \$37,456 \$29,004 \$7,200 \$441,197 \$38,039 \$17,915 \$57,380 \$32,647 \$6,599 \$76,300 \$53,660 \$28,675 \$586,420 \$429,050 \$261,656 \$536,000 \$500,000 \$400,000 \$536,000 \$500,000 \$400,000 \$536,000 \$500,000 \$400,000 \$109,351 \$115,997 \$115,506 \$93,762 \$99,224 \$94,076 \$104,145 \$122,003 \$124,734 \$90,525 \$100,436 \$94,605 \$338,033 \$437,660 \$428,921 \$300,000 \$40	Camden Finance Offic 2006-07 2007-08 2008-09 2009-10 \$63,752 \$35,682 \$34,673 \$33,237 \$46,411 \$51,741 \$35,468 \$13,070 \$37,762 \$27,923 \$21,310 \$25,420 \$54,415 \$33,655 \$8,483 \$19,925 \$38,876 \$38,365 \$8,483 \$19,925 \$34,069 \$30,852 \$47,986 \$15,609 \$34,440 \$29,385 \$17,469 \$8,004 \$37,456 \$29,004 \$7,200 \$10,348 \$64,362 \$26,099 \$11,415 \$39,984 \$41,197 \$38,039 \$17,915 \$8,699 \$57,380 \$32,647 \$6,599 \$32,182 \$76,300 \$53,660 \$28,675 \$50,432 \$586,420 \$429,050 \$261,656 \$282,334 \$536,000 \$500,000 \$400,000 \$100,000 \$53,600 \$500,000 \$400,000 \$100,000 \$007-2008 2008-2009 2009-2010	Camden Finance Office 2006-07 2007-08 2008-09 2009-10 2010-11 \$63,752 \$35,682 \$34,673 \$33,237 \$25,322 \$46,411 \$51,741 \$35,468 \$13,070 \$18,410 \$37,762 \$27,923 \$21,310 \$25,420 \$13,453 \$54,415 \$35,653 \$24,463 \$25,424 \$21,006 \$38,876 \$33,365 \$8,483 \$19,925 \$25,972 \$34,069 \$30,852 \$47,986 \$15,609 \$59,286 \$34,440 \$29,385 \$17,469 \$8,004 \$30,288 \$37,456 \$29,004 \$7,200 \$10,348 \$21,428 \$64,362 \$26,099 \$11,415 \$39,984 \$15,667 \$41,197 \$38,039 \$17,915 \$8,699 \$17,909 \$57,380 \$32,647 \$6,599 \$32,182 \$35,766 \$76,300 \$53,660 \$28,675 \$50,432 \$15,791 \$586,420 \$429,050 \$261,656 \$282,334	Camden Finance Office 2010-08 2008-09 2009-10 2010-11 2011-11 \$63,752 \$35,682 \$34,673 \$33,237 \$25,322 \$9,295 \$46,411 \$51,741 \$35,468 \$13,070 \$18,410 \$37,769 \$37,762 \$27,923 \$21,310 \$25,420 \$13,453 \$12,099 \$54,415 \$35,653 \$24,463 \$25,424 \$21,006 \$19,661 \$38,876 \$38,365 \$8,483 \$19,925 \$25,972 \$15,338 \$34,069 \$30,852 \$47,986 \$15,609 \$59,286 \$20,631 \$34,440 \$29,385 \$17,469 \$8,004 \$30,288 \$34,849 \$37,456 \$29,004 \$7,200 \$10,348 \$21,428 \$49,303 \$64,362 \$26,099 \$11,415 \$39,984 \$15,667 \$17,390 \$41,197 \$38,039 \$17,915 \$8,699 \$17,909 \$29,848 \$57,380 \$32,647 \$6,599 \$32,182 \$35,766 \$32,857	Camden Finance Office 2010-11 2011-12 2012-2013 \$63,752 \$35,682 \$34,673 \$33,237 \$25,322 \$9,295 \$18,612 \$46,411 \$51,741 \$35,468 \$13,070 \$18,410 \$37,269 \$28,457 \$37,762 \$27,923 \$21,310 \$25,420 \$13,453 \$12,209 \$8,564 \$54,415 \$35,653 \$24,463 \$25,424 \$21,006 \$19,661 \$16,791 \$38,876 \$38,365 \$8,483 \$19,925 \$25,972 \$15,938 \$27,741 \$34,409 \$30,852 \$47,966 \$15,609 \$59,286 \$20,631 \$35,988 \$37,456 \$29,004 \$7,200 \$10,348 \$21,428 \$49,303 \$20,970 \$64,362 \$26,099 \$11,415 \$39,984 \$15,667 \$17,390 \$24,564 \$41,197 \$38,039 \$17,915 \$8,699 \$17,909 \$29,848 \$31,529 \$57,380 \$32,647 \$6,599 \$32,182 \$35,766 \$32,857 <t< td=""></t<>

Account Number	Account Description	Cash/Check/ Change	Charge	Other Pay Method	Total
0106	State Treasurer Fund	\$551.80	\$0.00	\$0.00	\$551.80
0107	Excise Stamps	\$4,459.00	\$0.00	\$0.00	\$4,459.00
0109	Retirement Fund	\$55.92	\$0.00	\$0.00	\$55.92
0110	Additional Index	\$0.00	\$0.00	\$0.00	\$0.00
0111	Automation Fund	\$338.87	\$0.00	\$0.00	\$338.87
8888	Credit On Account	\$0.00	\$0.00	\$0.00	\$0.00
0301	Copies	\$91.40	\$0.00	\$0.00	\$91.40
0302	Certified Copies	\$4.43	\$0.00	\$0.00	\$4.43
0303	Fax	\$2.67	\$0.00	\$0.00	\$2.67
0304	Laminations	\$0.00	\$0.00	\$0.00	\$0.00
	******* Account Group COPIES Total *******	\$98.50	\$0.00	\$0.00	\$98.50
0401	Notary Oaths	\$17.72	\$0.00	\$0.00	\$17.72
*******	Account Group MISCELLANEOUS Total *******	\$17.72	\$0.00	\$0.00	\$17.72
0101	Recording Fees	\$2,265.18	\$0.00	\$0.00	\$2,265.18
0102	Non Standard Fees	\$22.16	\$0.00	\$0.00	\$22.16
0103	Probate	\$0.00	\$0.00	\$0.00	\$0.00
0104	Cultural Resources	\$0.00	\$0.00	\$0.00	\$0.00
0105	Floodplain Mapping	\$0.00	\$0.00	\$0.00	\$0.00
0108	Uccs	\$39.89	\$0.00	\$0.00	\$39.89
****	*** Account Group RECORDINGS Total *******	\$2,327.23	\$0.00	\$0.00	\$2,327.23
0201	County Marriages	\$177.28	\$0.00	\$0.00	\$177.28
0202	Domestic Violence Fund	\$240.00	\$0.00	\$0.00	\$240.00
0203	Childrens Trust Fund	\$40.00	\$0.00	\$0.00	\$40.00
0204	Vital Certificates	\$248.08	\$0.00	\$0.00	\$248.08
0205	Legitimations	\$0.00	\$0.00	\$0.00	\$0.00
	******* Account Group VITALS Total *******	\$705.36	\$0.00	\$0.00	\$705.36
	Final Totals :	\$8,554.40	\$0.00	\$0.00	\$8,554.40

Application Version: 3.11.4.0

Peggy C. Kight Register of Deeds

Account Batance Report

From 11/1/2013 Through 11/30/2013

Camden, NC P. O. Box 190 Camden, NC 27921 (252) 331-4851

Account Number Account Des		Cash/Check/ Change Cha	Other Pay arge Method	Total	
		Counts/Tot	als From 11/1/201	3 Through 11	11/30/2013
Cash Total :	\$827.75 +	Num	ber of Cash Payments :	54	Charge Information
Check Total :	\$7,781.80 +	Numb	er of Check Payments :	97	Open Item Information
Other Pay Total:	\$0.00 +	Number	of Change Payments :	9	Number of Payments on Account : 0
Change Total :	\$55.15 ⁻	Numbe	er of Charge Payments :	0	Total Paid on Account : \$0.00
Subtotal :	\$8,554.40	Numl	ber of Other Payments :	0	
Charge Total :	\$0.00 +		Number of Receipts :	136	
Grand Total :	\$8,554.40	J	Number of Voids :	4	

Account Number	Account Description	Cash/Check/ Change	Charge	Other Pay Method	Total
0106	State Treasurer Fund	\$551.80	\$0.00	\$0.00	\$551.80
0107	Excise Stamps	\$4,459.00	\$0.00	\$0.00	\$4,459.00
0109	Retirement Fund	\$55.92	\$0.00	\$0.00	\$55.92
0110	Additional Index	\$0.00	\$0.00	\$0.00	\$0.00
0111	Automation Fund	\$338.87	\$0.00	\$0.00	\$338.87
8888	Credit On Account	\$0.00	\$0.00	\$0.00	\$0.00
0301	Copies	\$91.40	\$0.00	\$0.00	\$91.40
0302	Certified Copies	\$4.43	\$0.00	\$0.00	\$4.43
0303	Fax	\$2.67	\$0.00	\$0.00	\$2.67
0304	Laminations	\$0.00	\$0.00	\$0.00	\$0.00
	******* Account Group COPIES Total *******	\$98.50	\$0.00	\$0.00	\$98.50
0401	Notary Oaths	\$17.72	\$0.00	\$0.00	\$17.72
*******	Account Group MISCELLANEOUS Total *******	\$17.72	\$0.00	\$0.00	\$17.72
0101	Recording Fees	\$2,265.18	\$0.00	\$0.00	\$2,265.18
0102	Non Standard Fees	\$22.16	\$0.00	\$0.00	\$22.16
0103	Probate	\$0.00	\$0.00	\$0.00	\$0.00
0104	Cultural Resources	\$0.00	\$0.00	\$0.00	\$0.00
0105	Floodplain Mapping	\$0.00	\$0.00	\$0.00	\$0.00
0108	Uccs	\$39.89	\$0.00	\$0.00	\$39.89
****	*** Account Group RECORDINGS Total *******	\$2,327.23	\$0.00	\$0.00	\$2,327.23
0201	County Marriages	\$177.28	\$0.00	\$0.00	\$177.28
0202	Domestic Violence Fund	\$240.00	\$0.00	\$0.00	\$240.00
0203	Childrens Trust Fund	\$40.00	\$0.00	\$0.00	\$40.00
0204	Vital Certificates	\$248.08	\$0.00	\$0.00	\$248.08
0205	Legitimations	\$0.00	\$0.00	\$0.00	\$0.00
	******* Account Group VITALS Total *******	\$705.36	\$0.00	\$0.00	\$705.36
	Final Totals :	\$8,554.40	\$0.00	\$0.00	\$8,554.40

Application Version: 3.11.4.0

Resolution3

Peggy C. Kight Register of Deeds

Account Batance Report

From 11/1/2013 Through 11/30/2013

Account Number Account Des		sh/Check/ Change Charge	Other Pay Method	Total	
		Counts/Totals	From 11/1/201	3 Through 11	/30/2013
Cash Total :	\$827.75 +	Number of	Cash Payments :	54	Charge Information
Check Total :	\$7,781.80 +	Number of C	heck Payments :	97	Open Item Information
Other Pay Total:	\$0.00 +	Number of Ch	ange Payments :	9	Number of Payments on Account : 0
Change Total :	\$55.15 ⁻	Number of Cl	narge Payments :	0	Total Paid on Account : \$0.00
Subtotal :	\$8,554.40	Number of	Other Payments :	0	
Charge Total :	\$0.00 +	Nun	ber of Receipts :	136	
Grand Total :	\$8,554.40	1	lumber of Voids :	4	j

2 France 10,2013 Daran C. Manafred December

	ACCOUNT BALANCE	10,423,733.27 21,604.76 550,000.00 120,284.02 2,609.64 1,534.24 1,534.24 1,534.24	-5,565,164.81 -107,576.41 -107,576.41 -208,321.91 -208,321.91 -208,321.91 -288,155.02 -78,220.19 -346,985.37 -346,985.37 -346,985.37 -346,985.37 -346,985.33 -27,114,212.93 -11,534.24 -12,770,818.32 -11,534.24 -11,119,765.93
	NET CHANGE FOR PERIOD	300,871.63 6,000.16 00 113,411.98 .01 .01	-88,260.68 -346.03 -346.99 -1,002.91 -162.40 -162.40 -162.40 -124,811.97 -723.07 -723.97 -723.75 -723.97 -723.97 -723.97 -723.97 -723.97 -723.97 -723.97 -723.97 -723.75 -723.97 -723.97 -723.97 -723.97 -723.97 -723.97 -723.97 -723.97 -723.97 -723.97 -723.97 -723.97 -723.97 -723.97 -723.97 -723.97 -723.97 -723.04 -723.75 -723.97 -723.04 -723.75 -753.75 -753.75 -753.75 -753.75 -753.75 -753.75 -753.75 -753.75 -753.75 -753.75 -753.75 -753.75 -753.75 -755.75 -755.75 -755.75 -755.75 -755.75 -755.
		CENTRAL DE RESTRICTED CD'S INVES NCCMT INVES NCCMT SCHOE FEREBEE CO	DUE GENERAL FUND DUE DEMOLITION FUND DUE R/D TECHNOLOGY FUND DUE R/D TECHNOLOGY FUND DUE SCATTERD HOUSING DUE TOURISM DEVELOPMENT DUE GREEN INDUSTRIAL PARK DUE GREEN INDUSTRIAL PARK DUE SCUTH CAMDEN WATER/SEWER DUE SCUTAL SERVICES DUE SCHOOL FUND DUE SCHOOL SERVICES DUE SCHOOL SERVICES DUE SCHOOL SERVICES DUE SCHOOL SERVICES DUE SCHOOL SERVICES DUE SCHOOL CAPITAL RESERVE DUE SCHOOL CAPITAL RESERVE
CENTRAL DEPOSITORY /	DEPOSITORY	101001 101002 101003 101006 101008 101008 101008 TOTAL ASS	201010 201012 201013 201013 201013 201015 201023 201023 201055 201055 201055 201055 201055 201055 201055 201055 201075 20075
CENTRAL	CENTRAL	100000	
FUND: 0001	UND: 00	ASSETS A	LIABLLITIES

PG 1 g1balsht

ហ

Camden County, NC LIVE BALANCE SHEET FOR 2014

12/10/2013 09:01 sjones



Member Governments

Camden

THE ALBEMARLE COMMISSION

LEAD REGIONAL ORGANIZATION FOR REGION R

Chairperson, Tracey Johnson Executive Director, Bert Banks

Chowan Currituck Dare Gates	ALBEMARLE COMMISSION BOARD MEETING										
Hyde Pasquotank Perquimans	DATE:	Thursday, November 21, 2013									
Tyrrell Washington	TIME:	7:00 p.m.									
Columbia Creswell Edenton Elizabeth City	PLACE:	Albemarle Commission Building									
	ITEM 1	Opening									
Gatesville Hertford Kill Devil Hill	ITEM 2	Invocation									
Kitty Hawk Manteo	ITEM 3	Determination of a Quorum									
Nags Head Plymouth Roper	ITEM 4	Approval of October 17, 2013 Albemarle Commission Minutes									
Southern Shore Winfall	^s ITEM 5	Presentation of FY 2012-2013 Audit Report									
	ITEM 6	Recognition of Outgoing Board Members									
	ITEM 7	Nominating Committee Appointees									
	ITEM 8	Approval of Budget Amendments #8 - #10									
	ITEM 9	Financial Report Period Ending October 31, 2013									
	ITEM 10	Equipment scheduled for Placement on GovDeals – Description will be distributed at meeting									
	ITEM 11	Director's Comments									
	ITEM 12	Chairperson's Comments									
	ITEM 13	Other Business									
	ITEM 14	Adjournment									
	Attachments:	 Agenda Minutes of October 17, 2013 AC Bd Meeting Budget Amendments Financial Report for Period Ending Oct. 31, 2013 Audit Report- Hard copy will be distributed at meeting Board Travel Reimbursement Form 									

512 South Church Street • Post Office Box 646 • Hertford, NC 27944 • Office: (252) 426-5753 • Fax: (252) 426-8482 • Website: albemarlecommission.org Senior Nutrition Program (252) 426-7093 • Fax: (252) 426-7649 The Albemarle Commission does not discriminate on the basis of age, sex, religion, race, color, disability, or national origin.

MINUTES OF THE ALBEMARLE COMMISSION Oct. 17, 2013

Opening

.

Chairperson Tracey Johnson opened the Oct. 17, 2013 Albemarle Commission Board meeting at 7:00 p.m. The meeting was held at the Albemarle Commission in Hertford.

Invocation

The invocation was offered by Executive Director Bert Banks.

Determination of a Quorum

A quorum was present with all delegates present.

	1.96.35	
Name		County
Michael McLain		Camden
Bill Norton		Camden
Jeff Smith	and the second	Chowan
Jack Perry		Chowan
Marion Gilbert		Currituck
Robert Woodard, Sr.		Dare
Henry Jordan		Gates
Earl Pugh, Jr.		Hyde
Gary White		Pasquotank
Tammy Miller-White		Perquimans
Leroy Spivey		Tyrrell
Chuck Boucher		Tyrrell
Tracey Johnson		Washington
Charles Sharpe		Washington

Also present were Dwight Wheless, Legal Counsel, Andrea Wheless, and Commission staff.

Chairperson Johnson recognized Mr. Wheless' guest, his sister, Andrea Wheless.

Approval of September 19, AC Minutes

Chairperson Johnson asked if there were any corrections to the September 19, 2013 minutes. With no corrections noted, Gary White moved to approve the minutes as written. His motion was seconded by Marion Gilbert and unanimously carried.

Approval of Budget Amendments #3-#7

The budget amendments were presented to the Board for approval. Ms. Johnson explained the additional pages attached to the amendments were for the Aging Program and offered changes made due to sequestration. Henry Jordan moved to adopt budget amendments #3 - #7. His motion was seconded by Marion Gilbert.

Financial Report for Period Ending September 30, 2013

Ms. Humphries gave a report on the finances ending September 30, 2013. She explained the actual figures indicating the negative amount for the Workforce Development Program were reflected in the report. All programs with a negative balance will receive reimbursement from their funding agency and bring their balances out of the red. Tammy-Miller White asked about the slow receipt of county dues and should she bring this to the attention of her county. It was explained that some counties pay quarterly and other counties will pay in full once they receive a follow-up notice of what is due for the Rural Planning Organization and the Albemarle Commission county dues.

Director's Comments

Executive Director Banks said the Commission did not realize any negative repercussions due to the recent government shutdown and does not anticipate there will be any.

Mr. Banks said each Board member was given a Regional Bike Plan to review and any questions that might arise will be addressed at the November meeting.

He reported the Commission's auditor will be in attendance at the next Board meeting and copies of the audit will be sent to members prior to the November meeting. Mr. Banks explained that Board members will be given the opportunity to either accept or reject the audit at the upcoming meeting. Mr. Banks was asked if the audit has to be approved by the Local Government Commission and he responded this is required.

Mr. Banks noted that the Albemarle Rural Planning Organization Planner Steve Lambert has resigned and has taken a position with the City of Chesapeake. His last day of employment with the Commission is October 31, 2013. He added the recruitment for a replacement has begun and he anticipates the position will be filled in the near future.

Chairperson's Comments

Chairperson Johnson asked if Mr. Banks would draft a letter to Mr. Lambert expressing appreciation for his service to the Commission.

Ms. Johnson thanked the counties who were instrumental in electing her as District 1 Director and said she looks forward to representing the counties in this District.

She announced the November meeting will be her last meeting and that it has been a pleasure serving the Commission as a Board member and as Chair.

Other Business

2

Aging Program Director Laura Alvarico announced two upcoming events. The events were an annual Family Caregiver Education Conference to be held in Edenton at

the Edenton United Methodist Church on October 30, 2013, and the Scam Jam scheduled for November 14, 2013 in Buxton at the Fessenden Senior Center. The Albemarle Commission's Aging Program is partnering with the Secretary of State's Office, the Department of Insurance, and the Attorney General's Office for the Scam Jam.

Executive Director Banks responded to questions regarding the progress of the Dismal Swamp Canal Connector Trail between North Carolina and Virginia. He said at this point funding is the issue stalling the trail connections. Michael McLain said completion of the trail connections would be a great asset to tourism.

Leroy Spivey announced that Tyrrell County has recently hired their first county manager, David Clegg, and said as a county commissioner he finds it advantageous to the county. Chairperson Johnson recommended that Mr. Clegg be invited to the November Albemarle Commission Board meeting.

Bob Woodard stated that the 2nd Annual Outer Banks Seafood Festival is scheduled to be held October 18th and 19th in Nags Head. Tickets to the event are on sale and fresh seafood will be provided on the 19th. He said last year's Festival was a huge success with in excess of 8,000 participating.

Adjournment

.

With no further business to conduct, Marion Gilbert moved to adjourn. Her motion was seconded Gary White and unanimously carried.

2013.2014

.

Journal Vo	ucher	Journal:								
Voucher No. 08	188	Period Entered Into: 3								
ACCOUNT NO. & DE			Increase	Decrease						
Regional Dues										
Aging-Elder Abuse Match	52220	529375		<i>A</i> 1						
Reserve	52220	529900	k							
······································										
Indirect										
Indirect	42100	445250	\$998							
Contingencies	52100	529275	\$998							
· · · · · · · · · · · · · · · · · · ·										
······································										
			·							
www.										
			· · · · · · · · · · · · · · · · · · ·							
		·····								
		~~~	······							
	1									
······										
REASON: adjust match and indire	t for proviour	budget on	l							
				duced indirect						
*not a net increase to the approved indirect budget; previous adjustments reduced indirect										
<u>л.</u>			······							
SUBMITTED BY: Molno	······			10-9-12						
APPROVED BY:	$= \mathcal{U}$			10-9-13						
ENTERED BY:										

# 2013 2014

.

.

	Journal Vo	oucher	Journal:					
oucher No.	09	20B		Period Entered Into:	4			
	ACCOUNT NO. & D	ESCRIPTION		Increase	Decrease			
tegional Dues								
SM	P Match	52220	529375	\$700				
	leserve	52220	529900		\$700			
	dicare Match	52220	529377		\$2,300			
	leserve	52220	529900	\$2,300				
SMP	. <u></u>							
	es Transfer	45298	425500	\$700				
	ence Expenses	55298	529000	\$200				
Travel-	Reservations	55298	523700	\$500				
		_	ļ					
			ļ		· · · · · · · · · · · · · · · · · · ·			
	······································							
		_						
EASON: adju	ust match for previo	us budget am	nendments					
	·······							
			. \					
	<u>.</u>	1.						
SUBMITTED BY:	tralis		XI		10-18-13			
APPROVED BY:	AND		<del></del>		10-19-12			
ENTERED BY:		-	¥					

# 2013-2014

•

		Journal:								
Journal Vo	bucher									
Voucher No. 10	31		Period Entered Into:	5						
ACCOUNT NO. & D	ESCRIPTION		Increase	Decrease						
		<u> </u>								
Motor Fleet ¹										
Cleaning Services	52223	521107		\$500						
Bonding/Insurance	52223	522300	\$500							
		<u> </u>								
EDA ²										
Appropriated Fund Bal	43200	460000	\$6,221							
Travel-Mileage	53200	523100	\$1,600	-						
Travel-Meals	53200	523300	\$454							
Travel-Reservations	53200	523700	\$370							
Seminars/Traning	53200	523950	\$300							
Meetings/Conferences	53200	523960	\$40							
Telephone/Data	53200	524118	\$180							
Rent	53200	527300	\$3.277							
		<b> </b>								
	_									
<b>REASON:</b> 1. Adjust line item for ac										
2. Appropriate funds fro	m EDA fund bo	alance to ful	y match 3-year EDA grant. 20	011-2013						
A			· · · · · · · · · · · · · · · · · · ·							
SUBMITTED BY: AND LAN	1P			11-14-13						
		una-								
ENTERED BY:										



#### THE ALBEMARLE COMMISSION LEAD REGIONAL ORGANIZATION FOR REGION R

4

COMPARISON Of October 2012 REPORT TO October 2013 REPORT

		BUDGET		REVENUES		EXPENSES			REVENUES (	OVER EXPE	INSES	1	
	CURRENT	PRIOR PERIOD	% Change from	CURRENT	PRIOR PERIOD	% Change from	CURRENT	PRIOR PERIOD	% Change from	CURRENT	PRIOR	% Change from	
PROGRAM	<u>Sep-13</u>	<u>Sep-12</u>	Sept 12 to Sept 13	<u>Sep-13</u>	<u>Sep-12</u>	<u>Sept 12 to</u> <u>Sept 13</u>	<u>Sep-13</u>	<u>Sep-12</u>	Sept 12 to Sept 13	<u>Sep-13</u>	<u>Sep-12</u>	Sept 12 to Sept 13	Comments
GENERAL FUND	\$132,613	\$168,619	-21%	\$59,788	\$18,134	230%	\$30,250	\$19,622	54%	\$29,538	(\$1,488)	-2085%	Only Chowan, Dare, Gates and Pasq have balances due. Pasq and Chowan make payments throughout the year.
ECONOMIC DEVELOPMENT PROGRAM	\$148,333	\$120,567	23%	\$93,120	\$23,862	290%	\$94,836	\$13,758	589%	(\$1,716)	\$10,104	-117%	Revenue includes first quarterly draw and match as well as payment for CTPG grant.
DEPARTMENT OF TRANSPORTATION	\$130,882	\$130,781	0%	\$12,310	\$668	1743%	\$32,532	\$14,601	123%	(\$20,223)	(\$13,933)	45%	Expense reimbursements are received quarterly. This fund will run in the negative until the final reimbursement is received.
Bike & Ped	\$85,638	\$120,000	-29%	\$0	\$0	0%	\$32,229	\$229	0%	(\$32,229)	(\$229)	-13974%	Reimbursement has been requested but not yet received.
COMMUNITY DEVELOPMENT PROGRAM (Single Family Rehab)	\$520,000	\$534,596	-3%	\$55,056	\$0	0%	\$56,473	\$2,065	2635%	(\$1,417)	(\$2,065)	-31%	The difference has been received.
REVOLVING LOAN PROGRAM	\$5,350	\$5,350	0%	\$3,277	\$2,468	33%	\$0	\$154	-100%	\$3,277	\$2,314	-42%	Our Revolving Loan Fund program has been suspended. Laffin Gull is still making payments on their loan.
AGING PROGRAM	\$3,565,970	\$2,976,281	20%	\$628,039	\$210,869	198%	\$739,033	\$325,283	127%	(\$110,994)	(\$114,414)	-3%	Expenditures are requested the following month and received around the 15th.
WORKFORCE DEVELOPMENT PROGRAM	\$1,815,923	\$3,190,673	-43%	\$471,954	\$294,228	60%	\$580,765	\$295,468	97%	(\$108,811)	(\$1,240)	8675%	A cash draw of \$108,189.35 was requested on 11/4/2013.
GRAND TOTAL	\$6,404,709	\$7,246,867	-12%	\$1,323,543	\$550,229	141%	\$1,566,118	\$671,180	133%	(\$242,576)	(\$120,951)	-101%	

# Camden County Public Library Six-Month Library Report to Board of County Commissioners

July 1 – December 30, 2013

- Visitor Count: 9563
- Total Camden-Home Library Card Holders: 1151
- # Items in Collection: 7954

#### • Total Items Checked Out: 11903

- o Adult Fiction...... 1620
- o Adult Nonfiction..... 1145
- o Picture Books...... 1949
- o Beginning Readers...... 2006
- o Grades 4-12 Fiction.....1929
- o Graders 4-12 Nonfiction...... 793
- o DVDs (Youth)..... 596
- o DVDs (Adult/Family)..... 1865
- Computer/ Wireless Use: 1131